





# **CHAMPIONSHIP FACILITIES**

University of Dayton Arena, host of the

1998 2003 2007

NCAA Women's Regional





2 0 0 5 - 2 0 0 6

DATE	OPPONENT	TIME	
Nov. 16	OHIO LEGENDS (Exh.)	7:00	РМ
Nov. 18	AKRON	5:30	РМ
Nov. 21	at Chicago State	8:00	PM
Nov. 22	at Lovola-Chicago	8:00	PM
Nov. 30	at Ohio State	7:00	РМ
Dec. 6	WRIGHT STATE	7:00	PM
Dec. 9	CLEVELAND STATE	7:00	PM
Dec. 17	at Long Island	2:00	PM
Dec. 20	TENNESSEE-MARTIN	7:00	PM
Dec. 22	CINCINNATI	5:00	PM
Dec. 28	Holiday Tournament	TBA	
Dec. 29	Holiday Tournament	TBA	
Jan. 3	at Massachusetts	7:00	PM
Jan. 6	at George Washington	7:00	PM
Jan. 8	SAINT LOUIS	1:00	РМ
Jan. 13	at Duquesne	7:00	PM
Jan. 15	RICHMOND	2:00	PM
Jan. 19	XAVIER	7:00	PM
Jan. 27	RHODE ISLAND	7:00	PM
Jan. 29	at Fordham	2:00	PM
Feb. 3	CHARLOTTE	7:00	РМ
Feb. 5	ST. BONAVENTURE	2:00	РМ
Feb. 10	at La Salle	7:00	PM
Feb. 12	at Saint Joseph's	2:00	PM
Feb. 17	at Saint Louis	8:00	PM
Feb. 19	TEMPLE	2:00	РМ
Feb. 24	DUQUESNE	7:00	РМ
Feb. 26	XAVIER	2:00	РМ
Mar. 3-6	Atlantic 10	TBD	
	Championships		


- Holiday Tournament (Samford, Toledo, Tulane)
   Atlantic 10 Conference Games HOME GAMES

All Times Eastern Schedule Subject to Change



**(** 





#### **-**

Outok Easte

# **QUICK FACTS**



<b>University Information</b>	
Location	
Enrollment	
Founded	
Religious Affiliation	
Nickname	
Colors	
Conference	
President	
Vice President / Director of Athletics	
Associate Director of Athletics / SWA	
Faculty Representative	
Arena / Capacity	
Press Row Phone	
Ticket Office Phone	(937) 229-4433
Basketball Information	
Head Coach	Jim Jabir (Nazareth, 1984)
Record at UD / Years	
Overall Record	•
Assistant Coaches	
	Ali Jaques (New York, 1998)
	Bernard Scott (Toledo, 2001)
Director of Basketball Operations	-
Basketball Office Phone	
Basketball Trainer	
Strength & Conditioning Coach	
Basketball Secretary	
·	
Records / History	40.40
2004-2005 Overall Record	
2004-2005 A-10 Record / Finish	·
NCAA Appearances / Record	
WNIT Appearances / Record	•
All-Time Team Record	518-445 (.538)
Athletics Communication	
Director of Media Relations	Doug Hauschild
Office Phone	(937) 229-4390
	(937) 272-4503
Email	
	sid@udayton.edu
Assistant Director of Athletics Commu	sid@udayton.edu nication (WBB Contact) Bill Thomas
Assistant Director of Athletics Commu Office Phone	
Office Phone	nication (WBB Contact)Bill Thomas (937) 229-4419
Office Phone	nication (WBB Contact) Bill Thomas (937) 229-4419 (937) 272-5599
Office Phone Cell Phone Email	nication (WBB Contact) Bill Thomas (937) 229-4419 (937) 272-5599 william.thomas@notes.udayton.edu
Office Phone  Cell Phone  Email  Assistant Director of Athletics Communications	nication (WBB Contact) Bill Thomas (937) 229-4419 (937) 272-5599 william.thomas@notes.udayton.edu nication Kevin Wilkinson
Office Phone  Cell Phone  Email  Assistant Director of Athletics Commun Office Phone	nication (WBB Contact) Bill Thomas (937) 229-4419 (937) 272-5599 william.thomas@notes.udayton.edu nication Kevin Wilkinson (937) 229-4431
Office Phone  Cell Phone  Email  Assistant Director of Athletics Communolifice Phone  Cell Phone	nication (WBB Contact) Bill Thomas 
Office Phone	nication (WBB Contact) Bill Thomas 
Office Phone	nication (WBB Contact) Bill Thomas 
Office Phone Cell Phone Email Assistant Director of Athletics Communication Office Phone Cell Phone Email Publications Coordinator Office Phone	nication (WBB Contact) Bill Thomas(937) 229-4419 (937) 272-5599 william.thomas@notes.udayton.edu nication
Office Phone Cell Phone Email Assistant Director of Athletics Communoffice Phone Cell Phone Email Publications Coordinator Office Phone Cell Phone Cell Phone	nication (WBB Contact) Bill Thomas
Office Phone Cell Phone Email Assistant Director of Athletics Communoffice Phone Cell Phone Email Publications Coordinator Office Phone Cell Phone Email Email Email Email	nication (WBB Contact) Bill Thomas
Office Phone Cell Phone Email Assistant Director of Athletics Communoffice Phone Cell Phone Email Publications Coordinator Office Phone Cell Phone Cell Phone	nication (WBB Contact) Bill Thomas

#### **Table Of Contents**

2005-2006 Schedule	
The Coaching Staff	19
Head Coach Jim Jabir	
Vera Jones	
Ali Jaques Bernard Scott	
Frank Goldsberry	2
Michael Bewley	2
Support Staff	28
The Flyers	
2005-2006 Roster	30
2005-2006 Roster Ashley Armstrong	30
2005-2006 Roster Ashley Armstrong Angela Cape	30 32
2005-2006 Roster Ashley Armstrong Angela Cape Karah Cloxton	30 32 34
2005-2006 Roster	30 32 30 38
2005-2006 Roster	30 32 30 30 40
2005-2006 Roster Ashley Armstrong Angela Cape Karah Cloxton Lyndsey DeWitt Brittany Holterman Kiki Lund Nikki Oakland	30 32 36 38 40 42
2005-2006 Roster	30 32 36 38 40 42
2005-2006 Roster	30 34 30 40 42 44 44
2005-2006 Roster  Ashley Armstrong  Angela Cape  Karah Cloxton  Lyndsey DeWitt  Brittany Holterman  Kiki Lund  Nikki Oakland  Amber Peterink  Terri Ramsey  Marie Rosche	30 32 34 38 40 42 44 44 45
2005-2006 Roster  Ashley Armstrong  Angela Cape  Karah Cloxton  Lyndsey DeWitt  Brittany Holterman  Kiki Lund  Nikki Oakland  Amber Peterink  Terri Ramsey  Marie Rosche  Jennifer Strong	30 32 36 36 40 42 40 45 50
2005-2006 Roster  Ashley Armstrong  Angela Cape  Karah Cloxton  Lyndsey DeWitt  Brittany Holterman  Kiki Lund  Nikki Oakland  Amber Peterink  Terri Ramsey  Marie Rosche  Jennifer Strong  Jennifer Tisza	30 32 36 36 40 42 44 46 50 52
2005-2006 Roster Ashley Armstrong Angela Cape Karah Cloxton Lyndsey DeWitt Brittany Holterman Kiki Lund Nikki Oakland Amber Peterink Terri Ramsey Marie Rosche Jennifer Strong Jennifer Tisza Cara Wright	30 32 36 36 40 42 44 45 50 52 54
2005-2006 Roster  Ashley Armstrong  Angela Cape  Karah Cloxton  Lyndsey DeWitt  Brittany Holterman  Kiki Lund  Nikki Oakland  Amber Peterink  Terri Ramsey  Marie Rosche  Jennifer Strong  Jennifer Tisza	30 32 36 36 40 42 44 45 50 52 54

The UD Arena	
UD Arena History	
UD Arena & The NCAAs	62
The Opponents	65
Atlantic 10 Conference	71
The December	70
The Records	
All-Time Roster	
1,000-Point Club	
Scoring Leaders	
Rebounding Leaders	
Assist Leaders	
Field Goal Leaders	
Free Throw Leaders	
Three-Point Leaders	
Defensive Leaders	
Service Leaders	
Team Marks	
0	
Streaks	
Overtime/One-Point Games	
Coaching Marks	
UD In Tournaments	
Hall of Fame	
Year-By-Year Results	
Series Records	
Series Results	98
University of Newton 1	ınə
<b>University of Dayton1</b> About The University	
Fantastic Facilities	
Administration1	
Staff Directory	
Student-Athlete Services	
NCAA Compliance	110
Media Information	117
Radio/TV Information	
Local Media Outlets1	
Media Information 1	

CREDITS: The **2005-2006 University of Dayton Women's Basketball Guide** is a publication of the UD Athletics Communication Office. Layout and design by Mike DeGeorge. Written by Bill Thomas. Editorial assistance from Cindy Hartmann, Kara Maicher, Dawn Mamula, Kevin Wilkinson, Bill Thomas, Katy Monnette and Mark Geller. Additional assistance from Simon Ault, Anthony Ieraci and Katie Holland.

Photos courtesy of Timothy Boone (Avalon Communications), Larry Burgess (UD Public Relations), UD Archives, John Moreau (UD), Ron Alvey (Dayton Daily News), Jim Witmer (Dayton Daily News), Brett Hansbauer, Norvelle Kennedy, City of Dayton Convention and Visitors Bureau, Dayton Dragons Professional Baseball Team, Atlantic 10 Conference.

Printed by Post Printing: Minster, Ohio (Rep: Jim Rentz). Cover designs by Ze Design: Centerville, Ohio (Rep: Anthony Mantia).

Additional copies of the 2005-2006 University of Dayton Women's Basket-

Additional copies of the 2005-2006 University of Dayton Women's Basketball Guide can be purchased for \$8 by contacting the UD Arena Ticket Office at 937-229-4433 or visiting www.DaytonFlyers.com

For more information, contact:

Athletics Communications Office
University of Dayton
300 College Park
Dayton, OH 45469-1238
Phone: (937) 229-4460
Fax: (937) 229-4461

Fax: (937) 229-4461 Email: sid@udayton.edu





# **2005-2006 SCHEDULE**

<u>Day</u>	<u>Date</u>		<u>Opponent</u>		<u>Location</u>	<u>Time</u>
Wednesday	November 16		Ohio Legends (exhib	ition)	UD Arena	7:00 pm
Friday	November 18		Akron		UD Arena	5:30 pm
Monday	November 21	at	Chicago State		Chicago, III.	8:00 pm
Tuesday	November 22	at	Loyola-Chicago		Chicago, III.	8:00 pm
Wednesday	November 30	at	Ohio State		Columbus, Ohio	7:00 pm
Tuesday	December 6		Wright State		UD Arena	7:00 pm
Friday	December 9		Cleveland State		UD Arena	7:00 pm
Saturday	December 17	at	Long Island		Brooklyn, N.Y.	2:00 pm
Tuesday	December 20		Tennessee-Martin		UD Arena	7:00 pm
Thursday	December 22		Cincinnati		UD Arena	5:00 pm
			HOLIDAY CLAS	SIC		
Wednesday	December 28		(Samford, Tulane, Tole	edo)	TBD	TBA
Thursday	December 29		(Samford, Tulane, Tole	edo)	TBD	TBA
Tuesday	January 3	at	Massachusetts	ATO	Amherst, Mass.	7:00 pm
Friday	January 6	at	George Washington	ATO	Washington, D.C.	7:00 pm
Sunday	January 8		Saint Louis		UD Arena	1:00 pm
Friday	January 13	at	Duquesne		Pittsburgh, Pa.	7:00 pm
Sunday	January 15		Richmond		UD Arena	2:00 pm
Thursday	January 19		Xavier	ATO	UD Arena	7:00 pm
Friday	January 27		Rhode Island	ATTO	UD Arena	7:00 pm
Sunday	January 29	at	Fordham	ATTO	Bronx, N.Y.	2:00 pm
Friday	February 3		Charlotte	ATION CONTINUES	UD Arena	7:00 pm
Sunday	February 5		St. Bonaventure	ATTO	UD Arena (A-1	0 TV) 2:00 pm
Friday	February 10	at	La Salle	AND CONTINUE	Philadelphia, Pa.	7:00 pm
Sunday	February 12	at	Saint Joseph's		Philadelphia, Pa.	2:00 pm
Friday	February 17	at	Saint Louis		Saint Louis, Mo.	8:00 pm
Sunday	February 19		Temple		UD Arena	2:00 pm
Friday	February 24		Duquesne		UD Arena	7:00 pm
Sunday	February 26	at	Xavier	ATO	Cincinnati, Ohio	2:00 pm
	ATLA	NTIC 1	10 CHAMPIONSHIP - SAIN	T JOSEPH'S UN	IVERSITY	
Friday	March 3		Opening Round		Philadelphia, Pa.	12/2/4/6 pm
Saturday	March 4		Quarterfinals		Philadelphia, Pa.	12/2/4/6 pm
Sunday	March 5		Semifinals	A-10 TV	Philadelphia, Pa.	2/4 pm
Monday	March 6		Finals	ESPN2	Philadelphia, Pa.	5:00 pm

Atlantic 10 Conference game Home games in **Bold** 

All game times Eastern and are subject to change

A-10 TV - Atlantic 10 Television (available in Dayton on FoxSports Ohio) / Selected games will also be broadcast on WHIO-TV and WHIO-Radio

2005-06 Dayton Basketball




05-2107\_gut







"I love my teammates because they are my family. I have big and little sisters and I'll do anything and everything for them."
-- Jennifer Strong



CAPE
















the UD Arena for another generation as the home of the Dayton Flyers, a \$13.1-million renovation was completed just three seasons ago. The project added suites, loge seats and the Time Warner Cable Flight Deck -- all overlooking Blackburn Court with a powerful view of the action. The Boesch Lounge was redesigned, new restrooms were added and concessions were upgraded. The facility, recognized as one of the greatest in college basketball, was updated with an eye to the future while maintaining its roots as an icon in the Dayton community.

"Simply put, the UD Arena and Donoher Basketball Center have few if any peers in college basketball."

-- Head Coach Jim Jabir












05-2107\_gut






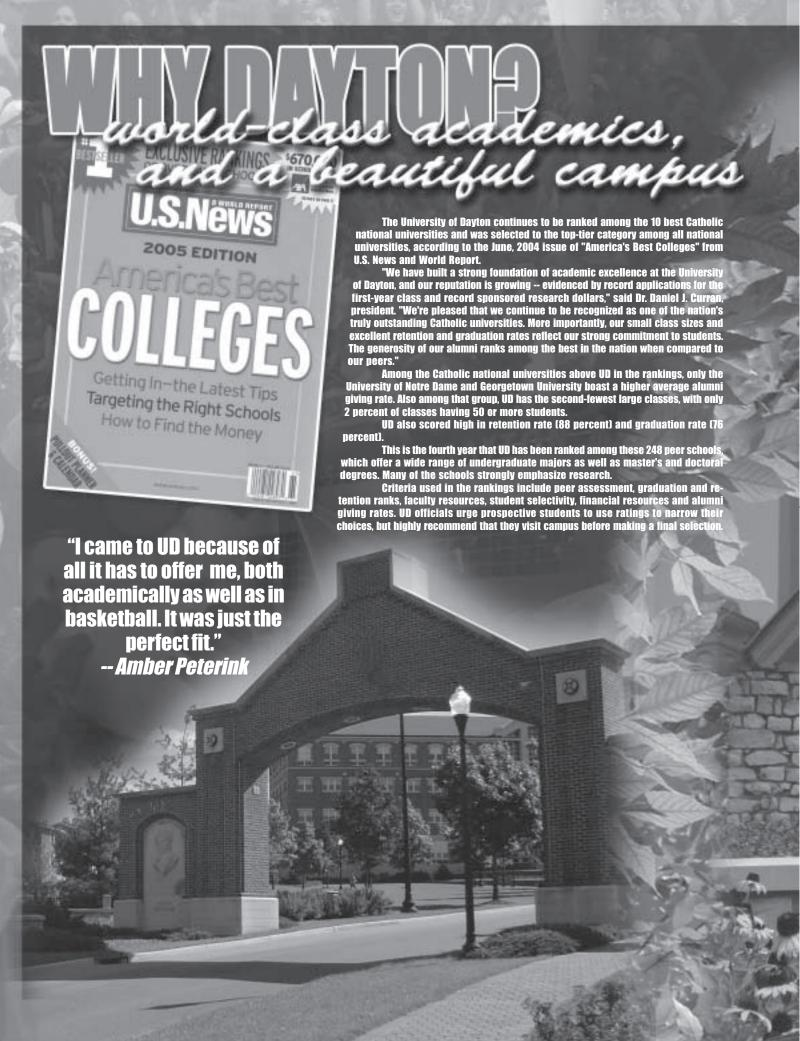
05-2107 aut

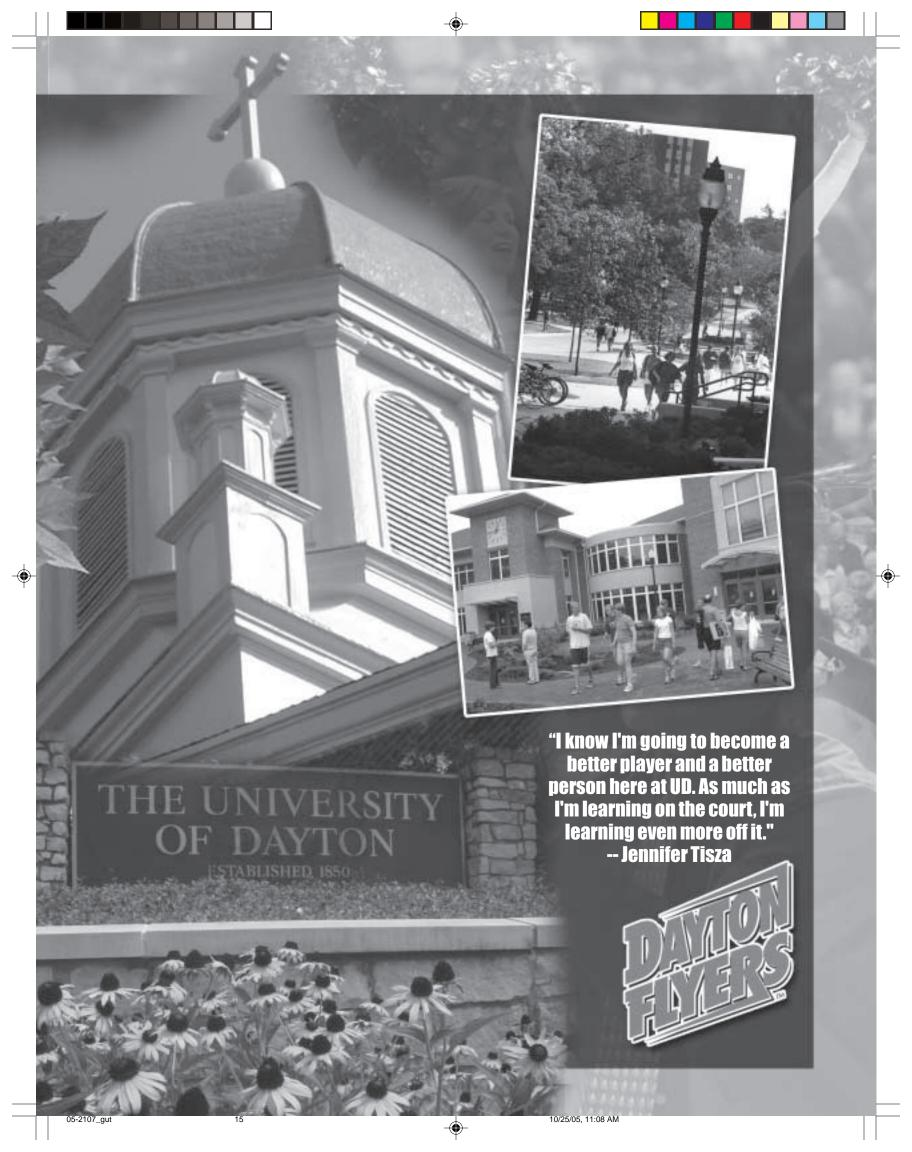
12

0/25/05, 11:08 AM







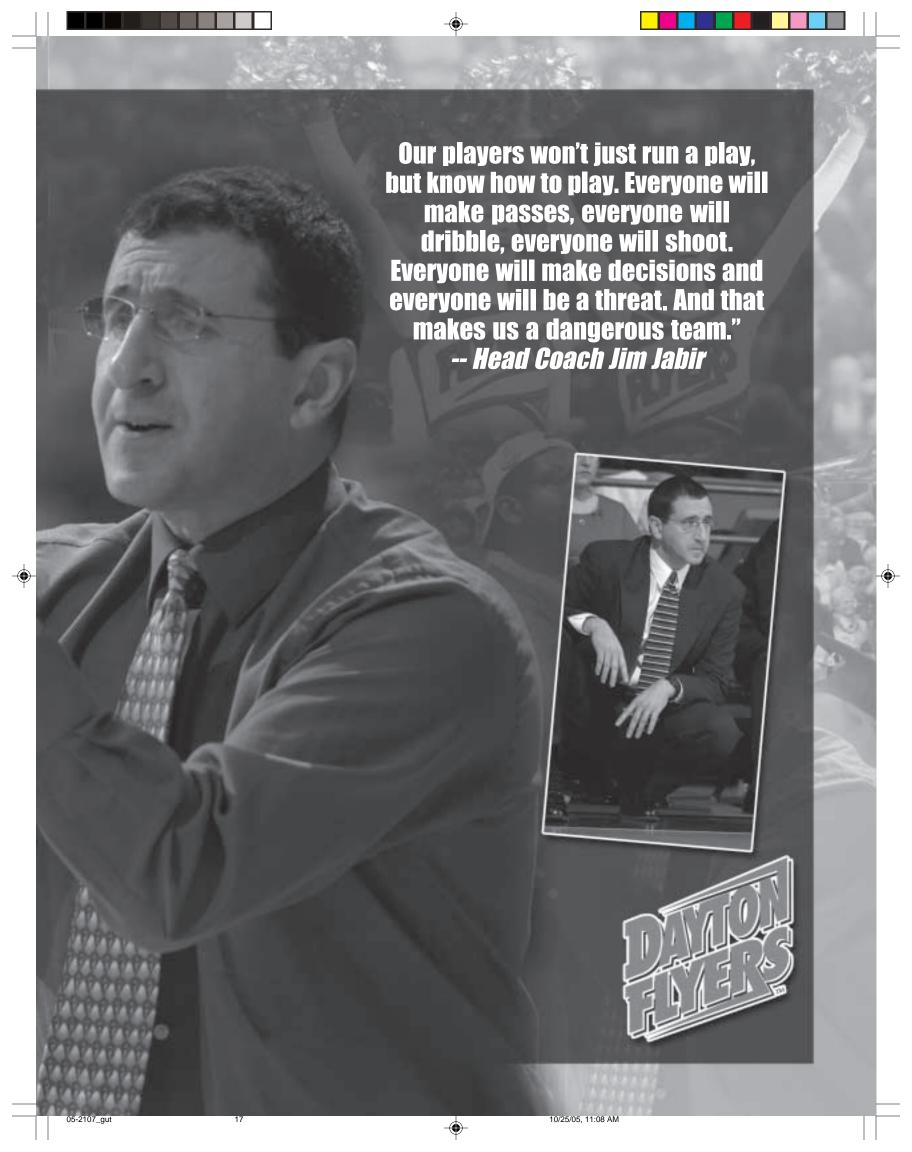




# Desperience & style of play

"We're going to run this year. Defensively, we want to press and get after teams. That requires a lot of players, and a lot of conditioned players, which we have. We're going to be aggressive always. We'll play fast, but always intelligently. -- Head Coach Jim Jabir







# Samaritan North Sports Medicine The Athletes Choice



Our highly trained professional staff of physicians, athletic trainers, physical therapists, physical therapist assistants, exercise physiologists, certified strength and conditioning specialists, and certified personal trainers can provide you with an evaluation and treatment plan that is designed to help you return to your favorite activity as soon as possible. Our staff prides themselves on understanding your need for a full and swift recovery.

- Sports Injury Rehabilitation
- Samaritan North Athletic Performance Program (S.N.A.P.P.)
- Educational Programs
  - Pupil Activity Supervisor Validation
  - Student Trainer Aid Workshop
- · Personal Fitness Training
- Athletic Training Contracts providing sports medicine care to over 1000 student athletes a year
- · Athletic Event Coverage

- Team Physicians
  - Michael Barrow, M.D.
     Board Certified Sports Medicine Physician
  - James Klosterman, M.D.
     Orthopaedic Surgeon,
     specializing in sports medicine




A program of Good Samaritan Hospital

9000 N. Main Street, Dayton, OH 45415 (937) 279-5720/ www.goodsamdayton.org

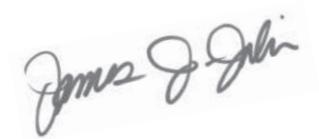


05-2107\_gut





# HEAD COACH Jim Jabir





#### Third Season at Dayton • 18th Season Overall • Nazareth College '84

Hard-working. Compassionate. Dedicated. These are just a few words that come to mind when talking with Jim Jabir. On April 8, 2003, the University of Dayton introduced Jabir as the women's basketball team's eighth head coach and first male head coach in the history of the program.

Last season the Flyers posted the fourth best turnaround in the nation with an improvement of nine wins over the previous season, a trend that Jabir plans on continuing in 2005-06.

"I am going to be the hardest working coach out there," states Jabir. "I want people to fear playing the University of Dayton."

Jabir came to UD after spending one season as an assistant at Colorado. In his last season at CU, the Buffaloes (24-8) advanced to the Sweet Sixteen of the NCAA Tournament and were ranked as high as 23rd in the ESPN/Coaches' Poll and 24th in the Associated Press Poll. Jabir was primarily responsible for the development of CU's post players, including the Buffaloes' first-ever First Team All-Big 12 selection.

Jabir had been a head coach for 16 seasons prior to coaching at CU with an all-time career mark of 220-223. His broad coaching experience ranges from the Big East Conference to the Metro Atlantic Athletic Conference.

The Brooklyn, NY native began his coaching career as an assistant at Nazareth College (1984-85) and at Buffalo State (1985-86). Jabir was instrumental in leading the Bengals to a 23-3 slate, the SUNYAC title, a 22-game winning streak, an NCAA regional tournament appearance and a national ranking (No. 3) during the 1985-86 season.

After one season as an assistant, Jabir became the head coach at Buffalo State during the 1986-87 season at the age of 24. He led that team to a 14-11 record and guided the Bengals to the State University of New York Athletic Conference (SUNYAC) championship and an appearance in the Division III Tournament.

Jabir matriculated to Siena College from Buffalo State, where he served as the head coach of the Saints for three seasons (1987-90) and compiled a 50-29 record. Jabir's teams posted three consecutive winning seasons. In his first season, Jabir was responsible for the development of Siena's

first-ever Freshman All-American.

After his stint at Siena, Jabir spent six years at Marquette University becoming one of the most successful coaches in the history of the program, elevating the Golden Eagles into the national spotlight. After posting a 7-20 record during his inaugural year (1990-91) at Marquette, Jabir guided his team









to four consecutive winning seasons, two 20-plus winning seasons and three post-season appearances, including back-to-back bids to the NCAA Tournament. In 1994-95, Marquette won the Great Midwest Conference Tournament, the first tournament championship in school history. This followed the 1993-94 campaign in which Jabir compiled a program-best 22-7 overall record and its first trip to the NCAA Tournament.

Before his stint at Colorado, Jabir was at the helm of Providence College for six seasons, 1996-2002. During his last three years, the Friars' record improved with each season and in his final season, the Friars finished 13-15 overall and eighth of 14 schools in the prestigious Big East, its highest finish ever since the Big East went to a one division format.

Jabir, tabbed by *Basketball Times* as one of the Top 10 up-and-coming coaches in the country, was a two-time Reebok/Great Midwest Conference Coach of the Year. Jabir is a 1984 graduate of Nazareth College in Rochester, New York, where he received a degree in English. He also earned his Masters degree in Student Personnel Administration from Buffalo State in 1986. Jabir and his wife Kathy have three children, Lauren, Shane and Jackson.



## **Jim Jabir's Coaching Career**

Totals	18 Seasons	235-264	.471	
2004-05	Dayton	12-16	.429	Fourth Place in A-10 West Division
2003-04	Dayton	3-25	.107	Sixth Place in A-10 West Division
2002-03	Colorado			As an Assistant Coach, record not included in Totals
2001-02	Providence	13-15	.464	
2000-01	Providence	11-17	.393	
1999-00	Providence	10-17	.370	
1998-99	Providence	5-22	.185	
1997-98	Providence	10-17	.370	
1996-97	Providence	13-14	.481	
1995-96	Marquette	8-20	.286	
1994-95	Marquette	19-12	.613	Great Midwest Champions; NCAA Tournament
1993-94	Marquette	22-7	.759	Great Midwest Champions; NCAA Tournament
1992-93	Marquette	22-9	.709	WNIT
1991-92	Marquette	16-13	.552	
1990-91	Marquette	7-20	.259	
1989-90	Siena	18-11	.621	MAAC Semifinals
1988-89	Siena	16-8	.667	
1987-88	Siena	16-10	.615	
1986-87	Buffalo State	14-11	.560	SUNYAC Champions
<u>Year</u>	<u>School</u>	<u>Record</u>	<u> Pct.</u>	<u>Season Highlights</u>



2005-06 Dayton Basketball 21





21

# Up

# **COACHING STAFF**

### The Jim Jabir File

Age: 43

Birthdate: August 12, 1962 Family: Wife - Kathy

Children - Lauren (14), Shane (12), Jackson (8)

Hometown: Brooklyn, N.Y.

Bachelor's Degree: Nazareth College (Rochester, N.Y.) (1984); English

Master's Degree: Buffalo State University (1986);

Student Personnel Administration

Playing Career: 1976-80 Xaverian High School (Brooklyn, N.Y.)

1980-84 Nazareth College

Coaching Career: 1984-85 Assistant Coach, Nazareth College

1985-86 Assistant Coach, Buffalo State
1986-87 Head Coach, Buffalo State
1987-90 Head Coach, Siena College
1990-96 Head Coach, Marquette University

NCAA (1994, 1995) WNIT (1993)

1996-02 Head Coach, Providence College

2002-03 Assistant Coach, University of Colorado

NCAA (2003)

2003- Head Coach, University of Dayton





The Jabir Family: Kathy and Jim, children Jackson, Lauren and Shane.





#### **ASSISTANT COACH**

# Vera Jones



#### Second Season at Dayton • Syracuse '88

Vera Jones joined the Flyers as an assistant coach at the beginning of the 2004-2005 season. The former Syracuse University standout came to the Flyers from ESPN and Madison Square Garden Network, where she served as a broadcaster for the WNBA and NCAA women's basketball for seven years.

"Vera brings a wealth of basketball knowledge, people skills and a real passion for the game," said Jabir. "She does an excellent job for us on the court and on the recruiting trail."

In addition to college and WNBA duties with "The Worldwide Leader in Sports," Jones also served as an analyst for Big Ten and Big East conference games on Fox Sports Network. She is currently an analyst for the WNBA New York Liberty on the Madison Square Garden Network in New York and has also broadcast for the Indiana Fever. Her other assignments included covering the WNBA Draft for NBA TV.

As a player with the Syracuse Orangewomen from 1984-1988, Jones was affectionately known as "Sweet V from the Top of the Key" for her ability to knock down the triple. SU's leading scorer her junior and senior seasons, she graduated as SU's all-time leader in three-point field goal percentage and seventh all-time on the Orange scoring list with over 1,000 points. She helped guide SU to its first-ever Big East Tournament Championship in 1985 and regular season championship in 1988, as well as its first two NCAA Tournament appearances (1985, 1988). In 1988, the Big East Conference named her the Women's Basketball Scholar Athlete of the Year.



Vera Jones and her son Andrew.

In 2002, she was inducted into the Syracuse University Orange Plus Hall of Fame. Orange Plus, founded in 1979, is the support organization for women's athletics at Syracuse University.

With a bachelor's in Broadcast Journalism, Jones stayed with SU women's basketball from 1989-1991 as Graduate Assistant for Academic Advising while she completed her master's in Television and Radio.

While her broadcasting career developed, Jones maintained ties to coaching as an assistant coach at Socastee High School in Myrtle Beach, South Carolina for the girls' basketball team from 1994-1995. From 1998-99, she served as interim head coach of Edward Waters College in Jacksonville, FL. In 2002-2003, she was a consultant for River Hill High School in Columbia, Maryland.

Jones has also been a DJ or on-air personality at a variety of radio stations in her broadcasting career and was once named the South Carolina Broadcaster's Association "Personality of the Year." She also earned a Silver ADDY Award for commercial writing and production in Florida and has spent several years on stage as an actress and stand-up comedienne.

Jones currently serves as a play-by-play announcer for the MSG Network and broadcasts WNBA games for the New York Liberty.

She resides in Dayton with her son Andrew, who was born in January of

### **The Vera Jones File**

Age: 39

Birthdate: July 24, 1966
Hometown: Fort Washington, Md.
Alma Mater: Syracuse University (1988)
Playing Career: 1984-1988 Syracuse University

Two NCAA Tournament appearances (1985, 1988)

1988 Big East Scholar Athlete of the Year Member of Orange Plus Hall of Fame

Broadcasting Career: Women's Basketball/ WNBA Analyst & Reporter

1997 - present ESPN, Bristol, Conn. 1998 - present MSG Network, New York, N.Y. 2000 - present NBA TV, Secaucus, N.J. (studio host)

2001 - Indiana Pacers

2000 - 2001 Big Ten / Big East on Fox Sports Net

2005-06 Dayton Basketball 23





05-2107 gut

#### **ASSISTANT COACH**

# Jaques



#### First Season at Dayton • New York '98

Ali Jaques joins Jim Jabir's staff at UD following three seasons at Furman University in South Carolina.

Jaques joined the Furman staff in the summer of 2002 and helped the Paladins to 52 victories in three seasons. Furman finished second in the Southern Conference in 2003-04 and third in 2004-05 after a fourthplace showing in 2002-03.

Jaques' coaching responsibilities with the Lady Paladins included team defense and working with Furman's perimeter players from 2002-04 and the post players in 2004-05. Another of her responsibilities was recruiting, as she brought Southern Conference All-Rookie Team member Chrissy Phelps to Furman.

Prior to Furman, Jaques spent three seasons at Sacred Heart University in Fairfield, Conn., where she was the first assistant coach and recruiting coordinator. While at Sacred Heart, Jaques was a part of the team's first season as an NCAA Division I program (1999-2000) and helped the team post a 48-40 record over the course of her three year tenure. Her responsibilities at Sacred Heart included overseeing the recruiting process, scouting opponents and developing game strategies,

scheduling, overseeing academic progress, organizing travel, and fundraising. During her tenure, the Pioneers finished third twice and second once in the Northeast Conference.

Jaques' coaching career began at Rider University in Lawrenceville, N.J., where she was responsible for film exchange, monitoring studentathletes' academic progress, on-the-court coaching and organizing the team's trip to Spain.

A graduate of New York University, the Rosemont, N.J., native was a fouryear letter winner and led her squad to four appearances in the NCAA Division III Tournament, including a National Championship in 1997. Jaques earned the Coach's Award twice and the Sixth Man Award once. She was also selected as a team captain for the 1997-98 season and graduated with a double major in broadcast journalism and German.



### The Ali Jaques File

29 Age:

Birthdate: October 5, 1976 Hometown: Rosemont, N.J.

Alma Mater: New York University (1998) Playing Career: 1994-98 New York University Four-time letterwinner

Two-time Coach's Award winner

Sixth-Man Award recipient

Four NCAA DIII Tournament Appearances

1997 NCAA DIII National Champion 1998-99 Assistant Coach at Rider

1999-02 Assistant Coach at Sacred Heart 2002-05 Assistant Coach at Furman

2005-Assistant Coach at Dayton

24 2005-06 Dayton Basketball



10/25/05, 11:08 AM

Coaching Career:



#### **ASSISTANT COACH**

# Bernard Scott



#### First Season at Dayton • Toledo '01

Bernard Scott joined the UD staff in the summer of 2005 after leaving the University of Toledo. He spent the previous four seasons as an assistant coach for the Lady Rockets, first as third assistant and the past two seasons as the second assistant.

He has worked with both the post players and the perimeter players, handled recruiting student-athletes, scouting upcoming opponents, and assisting in virtually all facets of the program.

Scott helped guide the Rockets to the 2003 Mid-American Conference regular season championship, and the 2003 WNIT. Three of his players at UT were named to the All-Conference teams.

A graduate of the University of Toledo in 2001 with a Bachelor of Education in Physical Education and Recreation, he was twice a member of the Dean's List and earned his master's degree in Recreation and

Leisure at UT this past summer. Scott was a member of the Rockets' men's basketball team in 1997-98 and 1998-99, appearing in 26 games with two starts.

While an undergrad, he served as recreational supervisor for the Jewish Community Center in Toledo, coaching the Accelerated High School Basketball team, running multiple basketball leagues in the fall and directing basketball camps and clinics.

Scott attended perennial-power Villa-Angela St. Joseph High School in Cleveland, where he was selected honorable mention All-Ohio, and was named team MVP.

Scott resides in Fairborn, Ohio, with his wife Colleen.



Bernard Scott and his wife Colleen.

05-2107\_gut

### **The Bernard Scott File**

Age:

Birthdate: January 1, 1978 Hometown: Cleveland, Ohio

University of Toledo (2001) Alma Mater: Playing Career: 1997-99 University of Toledo 2001-05 Assistant Coach at Toledo Coaching Career:

2003

MAC Regular Season Champions 2003 WNIT participant

2005-Assistant Coach at Dayton

2005-06 Dayton Basketball 25



10/25/05, 11:08 AM



26

## **COACHING STAFF**



#### DIRECTOR OF BASKETBALL OPERATIONS

# Fran Goldsberry



#### Third Season at Dayton • Ball State '76

Frank Goldsberry, who coached at Chaminade-Julienne High School in Dayton from 1996-2003, was responsible for guiding the Eagles to national prominence in high school girls basketball. Goldsberry led C-J to two Ohio Division II state championships (1999, 2003) and to a number one ranking in the country in 2002. The Eagles also were Division I runners-up in 1998 and 2001.

In three of the last four seasons under Goldsberry, C-J won the final AP poll. He posted an overall record of 170-16 in his seven seasons and was named Division II State Coach of the Year in 1999. He was also named the District Coach of the Year in both 1998 and 1999 and was the coach of the State Dream Team in 2001. Among Goldsberry's products include National High School Player of the Year and current Minnesota Lynx forward Tamika Williams, who helped guide Connecticut to the 2000 and 2002 NCAA Championship. He also coached Notre Dame point guard Megan Duffy and most recently Ohio State's Brandie Hoskins. He has coached six Division I players in the last eight years.

Prior to his stint at C-J, Goldsberry was head coach of the boys basketball team at Northmont High School from 1993-1996. There, he posted a 42-24 overall record and led Northmont to its first district final in 20 years. Goldsberry also served as the head boys basketball coach at Tippecanoe High School for 13 years (1979-92) where he tallied a 165-112 record. While at Tippecanoe, Goldsberry was named Southwestern Rivers Coach of the Year on four occassions.

Goldsberry graduated from Ball State University with a degree in Education. He went on to receive his master's degree in computer science from the University of Dayton.

Goldsberry currently works as the computer resource coordinator and computer science teacher at Tipp City Exempted Village Schools in Tipp City, OH. Goldsberry and his wife Paula have four children, John, Ashley, Lindsey and Robert.

#### **University of Dayton's All-Time Assistant Coaches**

Jill Amos (1986-87) Julie Biermann-Weaver (1986-90)Kathy Bole (1974-75) B. Burke (1977-78) Teresa Condit Schutzman (1981-85)Marie Christian (1994-96) Mark Ehlen (1985-86) Cheryl Getz (1984-86) Krisha Green (2000-03) Joe Gural (1990-94) Nicole Harrison (1994-96) Tony Hemmelgarn (1996-97) Ali Jaques (2005-) Pat Jayson (1974-76) Marialice Jenkins (1994-97) Vera Jones (2004-) Jesse Kenney (1983-84)

Kathy Kissinger (1975-76)

10/25/05, 11:08 AM

S. Martin (1977-78) Randy Mascorella (1978-80) Tasha McDowell (1998-2001) Ellen McGrew (1998-2003) Ann Meyers (1980-81) Shelley Patterson (1997-98) Tobette Pleasant-Brown (1990-94)Patrick Plunkett (1997-98) Jill Rooney (2003-2005) Bernard Scott (2005-) Tammy Shain (1998-2003) Bethann Shapiro (1997-98) Jeff Smith (1989-90) Tammy Stritenberger (1987-94) Stacie Terry (2003-04) Greg Williams (2003-2005)

Records begin in 1974-75 season.

05-2107\_gut





#### STRENGTH & CONDITIONING COACH

# Michael Bewley



#### First Season at Dayton • Eastern Kentucky '98

Michael Bewley is in his first year as the strength and conditioning coach for the Flyers' basketball teams.

Bewley, 29, comes to UD from Georgia Southern University, where he has been the assistant strength and conditioning coach since 2002. He developed and implemented conditioning programs for basketball, baseball, soccer and volleyball, and assisted with Georgia Southern's 11 other sports.

He also has worked as a Sports Performance Nutritionist at Georgia Southern, and with the Team Savannah USA Olympic Weightlifting team.

"Michael's coaching style and his extensive experience with basketball made him a great fit," Joe Owens, UD's Associate Director of Athletics and Director of Performance Enhancement, said. "He has a strong background in nutrition, which will be a plus for our student-athletes as they develop themselves into championship form."

Bewley graduated from Eastern Kentucky University in 1998 with a major in Physical Education. He then moved on to the University of Nevada in Reno, where he was a graduate assistant strength and conditioning coach and the school's sports nutritionist. He earned his master's in Education Leadership from Nevada in 2002.

"I'm honored and excited to be named the strength and conditioning coach for basketball at UD," Bewley said. "Dayton basketball has a farreaching reputation for excellence and I really look forward to working with our coaches, staff and athletes as we continue to build on the success of our basketball program."









### **SUPPORT STAFF**



#### **ATHLETIC TRAINER**

# Sara Thomas



#### **Fourth Season at Dayton**

Sara Thomas has been working at the University of Dayton since 2002 and with the women's basketball program since 2004. Her other sport responsibilites include the UD volleyball and rowing programs. She covered the 2003 A-10 Champion volleyball team, which advanced to the NCAA Second Round as well as the 2004 rowers, which placed second at the Atlantic 10 Championships.

Thomas received a bachelor's of science degree in Athletic Training from Ball State University in 2000 and her Masters of Education in Health Promotion Education from the University of Missouri in 2002. At Missouri, she worked with the Tigers' women's volleyball and football teams. She was part of Mizzou's 2000 and 2001 NCAA Tournament appearances for the nationally ranked women's volleyball team.

As an undergrad, Thomas served as a student trainer for four years at Ball State and was a finalist for the 2000 National Assoc. of Collegiate Directors of Athletics (NACDA) Sears Cup Scholarship and was named the 1999-2000 NAPSE Major of the Year for Athletic Training.

She has been a NATABOC certified athletic trainer since 2000 and a member of the National Athletic Trainers' Association, Great Lakes Athletic Trainers' Association and Ohio Athletic Trainers' Association. Thomas is also a Red Cross certified First Aid and CPR/AED instructor.

Thomas resides in Kettering with her husband Bill.

#### **ACADEMIC COORDINATOR**

# Vera Gomes



#### **Third Season at Dayton**

Vera Gomes was named Academic Coordinator in December, 2003, after serving as an Academic Advisor in the Academic Center for Entering Students at the University of Connecticut for nine months. While at Connecticut, Gomes served as the liaison to the Counseling Program for Intercollegiate Athletics and she facilitated the CHOICES and the UConn Connects Programs.

Gomes also served as an Assistant Academic Coordinator and Life Skills Coordinator for Student-Athletes at Providence College for three years. At Providence, Gomes acted as the advisor to the Student-Athlete Advisory Board and she oversaw the Student-Athlete Speakers' Bureau.

Gomes is a 1997 graduate of Providence with a degree in Political Science. She earned a Master's degree in Public Administration with a concentration in Athletics Administration from American University in 2000. While a student at American, Gomes served as the Assistant to the Associate Athletics Director/Senior Woman Administrator.

#### MEDIA RELATIONS DIRECTOR

# Bill Thomas



#### **Second Season at Dayton**

Bill Thomas joined the UD Athletics Communications staff on October 2004 and serves as the primary contact for the women's basketball, volleyball, baseball and women's rowing teams while assisting in game day operations for other home Flyer athletics events. Thomas also serves as the campus media liason and supervises the student work staff. He served as the Assistant Media Coordinator for the 2005 NCAA Men's Basketball Opening Round Game at UD Arena.

Thomas spent three years as a Sports Information Assistant at Xavier University from 2001-2004 where he worked primarily with the volleyball and baseball teams. During his time at XU, the Musketeer volleyball team advanced to the NCAA Tournament in 2001. He also served as the media coordinator for the 2002 Atlantic 10 Volleyball Tournament and assisted with Xavier's berth in the 2004 NCAA Regional Final.

Thomas earned a bachelor's of arts degree in Communications with an emphasis in Public Relations from Susquehanna University in 2001. While at SU, he was a student assistant in the Sports Information Office and served as the secondary contact for the Crusaders' volleyball, field hockey, men's and women's lacrosse teams. He also played football and lacrosse for three seasons each.

Thomas also works as a PVI spotter for CBS' coverage of NFL football games and is the head coach of the seventh grade football team at Oakwood Junior High School.

Thomas resides in Kettering with his wife Sara.

# ADMINISTRATIVE ASSISTANT Linda

# Waltz



#### **Ninth Season at Dayton**

Linda Waltz joined the Athletic Department staff in December 1997 as an administrative assistant in the women's basketball office. Prior to coming to UD, she worked in retail management. In addition to her main administrative duties, Waltz oversees the budget. A Dayton native, Linda has four daughters and five grandchildren.

Waltz resides in Miami Twp. with her husband Dale.

#### **STUDENT MANAGERS**



Ashley Kavanaugh Dayton, Ohio




megnan Bertovich Buffalo, N.Y.



Matt Ruffing Bellevue, Ohio






#### •

# **ROSTER INFORMATION**





Front Row (L to R): Jennifer Strong, Terri Ramsey, Angela Cape, Cara Wright, Lyndsey DeWitt, Amber Peterink.

Back Row (L to R): Karah Cloxton, Brittany Holterman, Nikki Oakland, Jennifer Tisza, Marie Rosche, Kiki Lund, Ashley Armstrong.

	cal

No.	<u>Name</u>	<u>Year</u>	Pos.	<u>Ht.</u>	Hometown (High School/Last College)
4	Kiki Lund	So.	G	5-11	Aarhus, Denmark (Marselisborg Gymnasium)
12	Terri Ramsey	Sr.	G	5-5	Tacoma, Wash. (Spanaway Lake/Scottsdale CC)
14	Brittany Holterman	So.	G	6-0	Racine, Wis. (The Prairie School)
15	Ashley Armstrong	So.	G	5-9	Beloit, Ohio (West Branch)
20	Karah Cloxton	So.	G	5-8	Winfield, W.Va. (Winfield)
22	Lyndsey DeWitt	R-Sr.	G	5-8	Upper Sandusky, Ohio (Upper Sandusky/Louisville)
31	Cara Wright	R-Sr.	F	6-0	West Chester, Ohio (Lakota West/Arkansas)
34	Jennifer Strong	R-Jr.	F	6-0	Warrensville, Ohio (Warrensville Heights)
40	Amber Peterink	Jr.	F	6-1	Kendallville, Ind. (East Noble)
42	Nikki Oakland	So.	F	6-2	San Diego, Calif. (El Camino)
44	Jennifer Tisza	R-Fr.	С	6-3	Port Clinton, Ohio (Port Clinton)
50	Marie Rosche	Fr.	F	6-2	Rockville, Md. (Westtown (PA))
54	Angela Cape	R-Sr.	С	6-3	Warren, Ohio (Howland)

#### **Alphabetical**

<u>No.</u>	<u>Name</u>	<u>Year</u>	<u>Pos.</u>	<u>Ht.</u>	<u>Hometown/Last School</u>
15	Ashley Armstrong	So.	G	5-9	Beloit, Ohio (West Branch)
54	Angela Cape	R-Sr.	С	6-3	Warren, Ohio (Howland)
20	Karah Cloxton	So.	G	5-8	Winfield, W.Va. (Winfield)
22	Lyndsey DeWitt	R-Sr.	G	5-8	Upper Sandusky, Ohio (Upper Sandusky/Louisville)
14	Brittany Holterman	So.	G	6-0	Racine, Wis. (The Prairie School)
4	Kiki Lund	So.	G	5-11	Aarhus, Denmark (Marselisborg Gymnasium)
42	Nikki Oakland	So.	F	6-2	San Diego, Calif. (El Camino)
40	Amber Peterink	Jr.	F	6-1	Kendallville, Ind. (East Noble)
12	Terri Ramsey	Sr.	G	5-5	Tacoma, Wash. (Spanaway Lake/Scottsdale CC)
50	Marie Rosche	Fr.	F	6-2	Rockville, Md. (Westtown (PA))
34	Jennifer Strong	R-Jr.	F	6-0	Warrensville, Ohio (Warrensville Heights)
44	Jennifer Tisza	R-Fr.	С	6-3	Port Clinton, Ohio (Port Clinton)
31	Cara Wright	R-Sr.	F	6-0	West Chester, Ohio (Lakota West/Arkansas)







#### Seniors (4)

54	Angela Cape	R-Sr.	С	6-3	Warren, Ohio (Howland)
22	Lyndsey DeWitt	R-Sr.	G	5-8	Upper Sandusky, Ohio (Upper Sandusky/Louisville)
12	Terri Ramsey	Sr.	G	5-5	Tacoma, Wash. (Spanaway Lake/Scottsdale CC)
31	Cara Wright	R-Sr.	F	6-0	West Chester, Ohio (Lakota West/Arkansas)

#### Juniors (2)

40	Amber Peterink	Jr.	F	6-1	Kendallville, Ind. (East Noble)
34	Jennifer Strong	R-Jr.	F	6-0	Warrensville, Ohio (Warrensville Heights)

#### Sophomore (5)

15	Ashley Armstrong	So.	G	5-9	Beloit, Ohio (West Branch)
20	Karah Cloxton	So.	G	5-8	Winfield, W.Va. (Winfield)
14	Brittany Holterman	So.	G	6-0	Racine, Wis. (The Prairie School)
4	Kiki Lund	So.	G	5-11	Aarhus, Denmark (Marselisborg Gymnasium)
42	Nikki Oakland	So.	F	6-2	San Diego, Calif. (El Camino)

#### Freshmen (2)

44	Jennifer Tisza	R-Fr.	С	6-3	Port Clinton, Ohio (Port Clinton)
50	Marie Rosche	Fr.	F	6-2	Rockville, Md. (Westtown (PA)

#### **Cocahing Staff**

#### **Head Coach**

modu oodon			
Jim Jabir	Nazareth, 1984	Third at Dayton	18th Overall as a Head Coach
<b>Assistant Coaches</b>			
Vera Jones	Syracuse, 1988	Second at Dayton	
Ali Jaques	New York, 1998	First at Dayton	
Bernard Scott	Toledo, 2001	First at Dayton	
Director of Basketball C	)perations		
Frank Goldsberry	Ball State, 1976	Third at Dayton	

#### **Pronunciations**

Coach Jim Jabir	Jay-burr
Kiki Lund	key-key Loo-nd
Marie Rosche	ROW-shay
Jennifer Tisza	Tease-ah
Amher Peterink	Poot-orr-ink

31





# Up



# Ashley Armstrong

#### Sophomore • Guard • 5-9 • Beloit, Ohio • West Branch

#### 2004-05

Appeared in 28 games and made her only start against Brown on Dec. 28...Was third on the team with 44 assists and finished with 11 multiassist games last season...Averaged 12.8 minutes per game and played a season-high 24 minutes against Cleveland State and George Washington...Made her collegiate debut in the season-opener against Akron as she dished out three assists and hit one of two shots from the field for two points...Had a seasonhigh four assists against #5 Notre Dame and Florida International... Scored a season-best nine points on 3-of-5 shooting at Detroit (Dec. 18)...Pulled down five rebounds while

scoring five points versus Toledo (Nov. 27).

#### **High School**

Armstrong was a two-time All-Ohio Division II First-team selection... Averaged 14.1 points per game, helping lead her squad to the state title as a senior...Was a McDonald's All-American nominee...Was also named Conference Player of the Year as a junior after averaging 12.8 points, 8.1 assists and 3.5 rebounds per game...Was a three-time All-Conference honoree...Set the school's single-game assist record with 15 and the single-season assist mark with 185 as a junior...A three-sport performer, Armstrong was part of the

Warriors' 1,600-meter relay team that qualified for state and was also named All-Conference in volleyball...Is a six-time winner of the Northeastern Buckeye Conference scholar-athlete award, maintaining a 4.0 grade point average.

#### **Personal Data**

Daughter of Brian and Nancy Armstrong...Has an older sister, Julie (23)...Born on January 10, 1986... High School coach was Chuck Campbell...Majoring in Business.

#### **Flyer 15's...**

Rebounds ...
Assists .....

Steals .....FGs Made .....

Sue Youngpeter (1979-1983); Debbie Fallings (1984-1985); Cindy Frericks (1986-1990)

.... 5, at Toledo (11/27/04)

..... 3, vs Detroit (12/18/04)

... 2, three times

#### **Career Stats**

<u>Year</u>	<u>Class</u>	GP/GS	Min/Avg	<u>FG</u>	<u>Att</u>	<u>Pct</u>	<u>3Pt</u>	Att Pct	FT	. ,	Att Pct	Off Re	<u>b</u> <u>Def Re</u>	<u>b Tota</u>	<u>Avg</u>	PF/DQ	<u>Ast</u>	<u>TO</u>	<u>BIk</u>	<u>Stl</u>	<u>Pts</u>	<u>Avg</u>
2004-05	Freshman	28/1	358/12.8	19	60	.317	4	25 .160	7		13 .53	8	21	29	1.0	32/0	44	57	0	12	49	1.8
	TOTAL	28/1	358/12.8	19	60	.317	4	25 .160	7		13 .53	8	21	29	1.0	32/0	44	57	0	12	49	1.8









# What Do U Think Of Ashley...

Kiki Lund "Ash is a very caring person
with a bubbly personality.
She is the type of person who
will track you down when
you have four early morning
classes in a row just so she can
give you a little zip-lock bag
full of candy corn."

Cara Wright -"Sometimes she tries to play the stereotypical blonde, but don't be fooled she knows exactly what she's doing!"

Jennifer Tisza "I am lucky that she is my
roomie, because she is a great
cook and has tried to help me
get better at it as well. On
the court, Ash is a great team
player who tries to get
everyone involved in the
game."

Angela Cape "Ashley is an awesome team
player who has grown so
much both in and out of
basketball over the past
year. I can't wait to see her
true colors shine as she
continues to grow."

### **THE FLYERS**

# Up



# Angela Cape

**#54** 

#### Redshirt Senior • Center • 6-3 • Warren, Ohio • Howland

#### 2004-2005

Started in 27 of 28 games including each of the last 25...Played 20 minutes or more 19 times...averaged 22.5 minutes a game, which was the fifth most on the team...Second on the roster in rebounding with 5.2 per game...Posted a season-high of 13 against Detroit at UD Arena on Dec. 18...Also pulled down 12 boards at Cincinnati on Dec. 1...Had seven offensive rebounds in home games against Detroit and La Salle...Fourth on the team in scoring at 6.2 points per game...Tallied double figures in scoring five times including a careerhigh 16 coming against La Salle on Feb. 13...Also scored 12 points against the Explorers in Philadelphia on Jan. 21. Had 10-point games versus Brown (Dec. 28), Fordham (Jan. 23) and off the bench against Cleveland State (Nov. 23).

#### 2003-2004

One of three Flyers to start in all 28 games...Cape was named the team's Most Improved Player after last season...Cape made giant strides between her freshman and sophomore campaigns, increasing her freshman totals of 0.5 points and 1.4 rebounds per game to 6.6 ppg and 6.9 rpg per game...Cape started

in all 28 games in '03-04 and averaged 27.6 minutes per game compared to just 6.6 mpg in 24 games her first season...Led team with 6.9 rebounds per game...Fourth with 6.6 points per contest...Scored in doublefigures in five games, including three straight in early February...Scored career-high 13 points against both Duquesne and Temple...Grabbed 10 or more boards eight times, including her career-high of 14 against Richmond...Tallied two doubledoubles -10 points, 11 rebounds in win over Fordham and 10 points, 10 rebounds at Richmond...Averaged 7.7 points and 7.9 rebounds in A-10 play...Led team in field-goal percentage (.456) and blocks (12)...She also earned the team's Scholar-Athlete Award for posting the team's top GPA.

#### 2002-2003

Coming off of an ACL injury which caused her to miss the '01-02 season, Cape saw action in 24 games...Averaged 1.4 rebounds and 0.5 points off the bench...Grabbed a season-high seven rebounds in her first collegiate game against Saint Louis...Posted two points and five boards against Rhode Island... Also had two points and five rebounds against George Washington.

#### 2001-2002

Was an Atlantic 10 preseason All-Rookie selection but missed the season due to a knee injury.

#### **High School**

All-State selection out of Howland High School...Named Trumball County and Conference Player of the Year after averaging 20.0 points and 13.9 rebounds per game...Led team to District Championship as a senior...A three-time All-County and All-Conference selection... Member of the OGBM Dream Team...Finished fifth in the running for Ms. Basketball... Finished career as school's all-time leading scorer (1,443) and rebounder (957)... Also set school records for points in a game (38) and rebounds in a game (27).

#### **Personal Data**

Daughter of Jeff and Gina Cape...Has a younger brother, Gregory (18) ...Born on July 31, 1983... Majoring in Accounting and Finance...High School coach was John Diehl... Member of the Atlantic 10 Commissioner's Honor Roll.

#### **Fiver 54's...**

Carol Lammers (1977-1981); Lori Magee (1981-1982); Theresa Yingling (1982-1986); Teri Basye (1987-1991); Jennifer Meineke (1991-1993); Amber Kaiser (1993-1996);

.. 3, Temple (2/6/04)

.... 38, Temple (2/6/04)

FGs Made ...... 7, vs La Salle (2/13/05)

FTs Made ...... 5, vs Rhode Island (2/16/05)

#### **Career Stats**

<u>Year</u>	<u>Class</u>	GP/GS	Min/Avg	<u>FG</u>	<u>Att</u>	<u>Pct</u>	<u>3Pt</u>	<u>Att</u>	<u>Pct</u>	<u>FT</u>	<u>Att</u>	<u>Pct</u>	Off Reb	<u>Def Reb</u>	<u>Total</u>	<u>Avg</u>	PF/DQ	<u>Ast</u>	<u>TO</u>	<u>BIk</u>	<u>Stl</u>	<u>Pts</u>	<u>Avg</u>
2002-03	Freshman	24/0	159/6.6	6	21	.286	0	0	.000	1	6	.167	6	27	33	1.4	31/1	9	18	4	3	13	0.5
2003-04	Sophomore	28/28	774/27.6	83	182	.456	0	0	.000	20	40	.500	66	128	194	6.9	104/9	23	78	12	21	186	6.6
2004-05	Junior	28/27	631/22.5	68	158	.430	1	4	.250	36	68	.529	62	83	145	5.2	87/3	39	45	5	14	173	6.2
	TOTAL	80/55	1564/19.6	157	361	.435	1	4	.250	57	114	.500	134	238	372	4.7	222/13	71	141	21	38	372	4.7











# What Do U Think Of Angela...

Karah Cloxton "Angela is the team mom
who cooks us Thanksgiving
dinner and looks after us
when we're sick. She leads
not only by example, but is
also the team's vocal leader."

Brittany Holterman "She's been around and
knows how everything works,
so she pretty much has all the
answers to any question you
could ever have, She's an
awesome person and is really
fun to hang out with!"

Nikki Oakland "Angela is one of the most
caring people that I have
ever met in my entire life.
She is such a hard worker
and does all the little things
to help the team succeed."

Amber Peterink "At first glance, Angela
looks like a hard working
accounting major who just
got an awesome job with an
accounting firm. However,
she also is willing to take time
out for anyone and loves to
have a good time."





# Karah Cloxton

# Sophomore • Guard • 5-8 • Winfield, W.Va. • Winfield

# 2004-05

Played in 16 games and made her longest outing of the season against #5 Notre Dame when she played 25 minutes...Handed out four assists on three occasions including back-toback games against Wright State (Dec. 7) and #5 Notre Dame (Dec. 9)...Scored a season-best eight points against Temple to go along with four assists in 22 minutes played...Made her collegiate debut and had her first assist in the seasonopener at Akron (Nov. 19)...Scored

her first basket as a Flyer and collected her first rebound at Cleveland State (Nov. 23).

# **High School**

Was named captain of the Associated Press Class AA All-State First Team after averaging 17.5 points, 8.0 rebounds, 10.0 assists and 8.0 steals per game...Led team to first ever AA State Championship...Named County Player of the Year by the Charleston Daily Mail...McDonald's All-American nominee...As a junior, she averaged 22.8 points, 11.0 assists, 5.1 rebounds and 5.1 steals per game.

# **Personal Data**

Daughter of Cindy and Jim Cloxton...Born on February 4, 1986 ...Majoring in Exercise Science & Fitness Management...She is the first Flver to hail from the state of West Virginia.

# **Career Highs**

Points	8, at No. 17 Temple (2/20/05)
Rebounds	4,twice
Assists	4, three times
Steals	2, twice
FGs Made	4, at No. 17 Temple (2/20/05)
3- Point FGs	Made 1, at Cincinnati (12/1/04)
FTs Made	. 2, at Fla. International (12/29/04)
Minutes	25 vs No. 5 Notre Dame (12/9/04)

# **Flyer 20's...**

**Career Stats** 

Janice Roberts (1991-1995); Janet Jones (1995-1998); Stefanie Miller (1999-2004)

<u>Year</u> <u>Cla</u>	ass .	GP/GS	Min/Avg	<u>FG</u>	<u>Att</u>	<u>Pct</u>	<u>3Pt</u>	Att Pct	<u>FT</u>	Att Pct	Off Reb	<u>Def Reb</u>	<u>Total</u>	<u>Avg</u>	PF/DQ	<u>Ast</u>	<u>TO</u>	<u>BIk</u>	<u>Stl</u>	<u>Pts</u>	<u>Avg</u>	
2004-05 Fres	eshman	16/0	140/8.8	11	46	.239	1	19 .053	4	8 .500	5	13	18	1.1	11/0	16	25	3	9	27	1.7	
TOT	TAL	16/0	140/8.8	11	46	.239	1	19 .053	4	8 .500	5	13	18	1.1	11/0	16	25	3	9	27	1.7	

# What Do U Think Of Karah...

Terri Ramsey -"Karah is very smart, helpful, nice and has a giving heart. She is willing to do anything for anyone, just because she wants to help out."

Lyndsey Dewitt "Clox is very grounded and
knows what she wants. Her
determination shows on the
court and in the classroom.
She is a great person to talk
to with whatever is on your
mind because she is a great
listener."

Jennifer Strong "She is always looking to
make the game more exciting.
She can do some amazing
things with the ball. It's
funny because you can tell
when she is going to go after a
great play and you just have
to sit back, watch and enjoy
the show."

Brittany Holterman "Whether it be your shot or
your organic chemistry
homework, Karah will
always try to help you. She
also has a great, well
grounded personality."

# Karah RGGaton

# Cloxton's Favorites

	GIUXIUII 5 FAVULIICS
Favorite hangout on campus	My apartment
	Ryan's and Applebee's
	Extra Cheese
Favorite movie(s)	The Notebook, The Italian Job
Best book I ever read	The Wedding by Nicholas Sparks
Last book I ever read	The Water is Wide by Pat Conroy
My career goals are	Getting into med school and becoming a doctor
My dream job is	To be a stunt car driver

I came to UD because ...... I wanted a family atmosphere, community support and a strong academic foundation

2005-06 Dayton Basketball



10/25/05, 11:08 AM



# Lyndsey DeWitt

# Redshirt Senior • Guard • 5-8 • Upper Sandusky, Ohio • Upper Sandusky (Louisville)

# 2004-2005

Appeared in 10 games and played a season-high 14 minutes against Massachusetts...Scored nine points in just nine minutes played against Detroit on Dec. 18...Hit on three of her four shots from the field and all three attempts from the free throw line...Also tallied seven points against UMass at UD Arena...Made three of her six field goal attempts including a trey while also pulling down two boards.

# 2003-2004

Suited up for the Flyers in 2003-2004 after sitting out the 2002-2003 campaign due to transfer rules... Played in 27 games with three starts...Averaged 4.9 points and 2.0 rebounds per game... Scored 10 or more points on three occasions, including her career-high of 18 in UD's overtime win over Fordham...Shot 7of-8 from the floor, 4-of-4 from long range against the Rams...Led team in

three-point field goal percentage (.351), which was seventh in the Atlantic 10...Had 11 points and a career-high six assists at La Salle...Third on the team with 27 threes...Scored 11 points in season opening win over Boise State.

# 2001-2002 At Louisville

Saw action in 10 games as a freshman, averaging 3.0 minutes per game...Tallied season-high two points against Alabama-Birmingham.

# **High School**

Averaged 29.6 points, 6.8 rebounds and 4.5 assists per game her senior year at Upper Sandusky High School...A two-time All-State honoree ...Named Associated Press Division II Co-Player of the Year...Three-time All-League selection...Helped guide her squad to a 19-3 record and the sectional title her senior year...Also four-sport athlete, she also lettered in volleyball, softball and track.

### **Personal Data**

Daughter of Dick and Kris DeWitt...Has a younger sister, Kylee (18)...Born on December 10, 1982 ...Majoring in Exercise Science... High School coach was Andra Bell... Member of the A-10 Commissioner's Honor Roll.

# 18. Fordham (1/16/04)

	,,,,,
Rebounds	5, Temple (2/6/04)
Assists	6, at La Salle (2/22/04)
Steals 3, at	Rhode Island (1/23/04)
FGs Made	7, Fordham (1/16/04)
Three-Point FGs Made	4, Fordham (1/16/04)
FTs Made 4, at	Notre Dame (12/13/03)
Minutes 4	0, at La Salle (2/22/04)

# **Fiver 22's...**

Monica Glass (1985-1987); Rochelle Henderson (1987-1988); Lisa Green (1988-1992); Anitra Perry (1995-1999)


# **Career Stats**

\* - Freshman year stats from Louisville

ourour or	460																				
<u>Year</u> <u>Class</u>	GP/GS	Min/Avg	<u>FG</u>	<u>Att</u>	<u>Pct</u>	<u>3Pt</u>	Att Pct	<u>FT</u>	<u>Att</u>	<u>Pct</u>	Off Reb	<u>Def Reb</u>	<u>Total</u>	<u>Avg</u>	PF/DQ	<u>Ast</u>	<u>TO</u>	<u>BIk</u>	<u>Stl</u>	<u>Pts</u>	<u>Avg</u>
2001-02* Freshm	an 10/0	30/3.0	1	8	.125	0	4 .000	2	5	.400	0	2	2	0.2	2/0	2	2	0	1	4	0.4
2003-04 Sophor	nore 27/3	523/19.4	45	133	.338	27	77 .351	16	21	.762	14	39	53	2.0	28/0	22	37	1	14	133	4.9
2004-05 Junior	10/0	45/4.5	6	13	.462	1	4 .250	3	3	1.000	3	2	5	0.5	5/0	2	7	0	0	16	1.6
TOTAL	37/3	568/15.4	51	146	.349	28	81 .346	19	24	.792	17	41	58	1.6	33/0	24	44	1	14	149	4.0







# **What Do U** Think Of Lyndsey...

Cara Wright -"Lyndsey has a great passion for the game. She has kept her love for the game and proves it by her work ethic and drive to improve any aspect of her game."

Ashley Armstrong -"She is extremely tough and also friendly. She's so hard working and is great with kids."

Terri Ramsey -"Lyndsey is a very hard worker and a perfectionist in everything she does. She is very family oriented and loves football and the Green Bay Packers!"

Kiki Lund -"Do not arm wrestle this girl! Lyndsey is the strongest and most determined player on out team. She always gives 100% and is supportive of her teammates."

39

# **DeWitt's Favorites**

Favorite movie(s). . Rocky collection Best book I ever read The Purpose Driven Life Last book I ever read Hang Time with Michael Jordan **Favorite sports team(s)** Green Bay Packers, Cleveland Cavaliers, Cleveland Indians Running, Hanging out with friends, Going out to dinner, Cooking The song I sing in the shower is.

The song I listen to when hanging out with my friends

Best part of playing at UD arena It's the nicest arena in the A-10 Best part of playing for UD **UD loves basketball** 

**Favorite hangout on campus** 

Favorite pizza topping(s)

2005-06 Dayton Basketball



**Any kind of meat** 

My apartment

# **THE FLYERS**





# **Brittany** Holterman

# Sophomore • Guard • 6-0 • Racine, Wis. • The Prairie School

### 2004-05

Played in all 28 games and averaged 15.3 minutes per game off the bench in her first collegiate season...Shot 41.6 percent from the field and connected on 6-of-9 shots en route to scoring a season-best 14 points to go along with eight rebounds at La Salle (Jan. 21)...Also tallied 11 points while converting 5-of-8 free throw attempts and pulling down seven rebounds at Richmond (Jan. 7)...Had 10 rebounds including four on the offensive end in the overtime victory over Wright State (Dec. 7)...Finished with eight rebounds against Massachusetts (Feb. 11)...Made her Flyer debut with two points and three rebounds in seven minutes played

during the season opener at Akron (Nov. 19).

# **High School**

Holterman led her squad to a 22-3 record and the Division 4 State Championship, earning Tournament co-MVP honors...Averaged 14.7 points and 8.0 rebounds per game ... Named County Player of the Year and was an Associated Press All-State First Team selection ... Selected Conference MVP three-times...A McDonald's All-American nominee ...Also an accomplished soccer player having scored more than 40 goals as a senior, earning her County Player of the Year honors, and was the goalkeeper in shoot-out situations for

the school's soccer team, which lost in the Division III state final...A threesport athlete, she was also an All-Conference selection in volleyball.

### **Personal Data**

Daughter of Dave Holterman and Wendy Will...Born on September 4, 1986...Majoring in Engineering... High School coach was Melody Owsley.

# Minutes .... 27, vs George Washington (1/14/05) **Fiver 14's...**

Julie Johnson (1978-1981): Laurie Plank (1981-1984); Cheryl Dickerson (1984-1986); Teri Gaerke (1986-1990); Janie Weckesser (1990-1993); Tiffany Conley (1994-1998)

Offensive Rebounds ..... 6, at La Salle (1/21/05)

FTs Made ...... 5, at Richmond (1/7/05)

.... 2, twice


Steals ..

# **Career Stats**

<u>Year</u> <u>Cla</u>	<u>lass</u>	GP/GS	Min/Avg	<u>FG</u>	<u>Att</u>	<u>Pct</u>	<u>3Pt</u>	<u> Att</u>	<u>Pct</u>	<u>FT</u>	<u>Att</u>	<u>Pct</u>	Off Reb	Def Reb	<u>Total</u>	<u>Avg</u>	PF/DQ	<u>Ast</u>	<u>TO</u>	<u>BIk</u>	<u>Stl</u>	<u>Pts</u>	<u>Avg</u>
2004-05 Fre	reshman	28/0	429/15.3	32	77	.416	0	2	.000	20	41	.488	36	49	85	3.0	30/0	36	30	1	15	84	3.0
TO	OTAL	28/0	429/15.3	32	77	.416	0	2	.000	20	41	.488	36	49	85	3.0	30/0	36	30	1	15	84	3.0







# What Do U Think Of Brittany...

Amber Peterink "Brittany is a hard worker
when it comes to school and
basketball, but she also has a
goofy side that is fun to be
around."

Jennifer Strong "Brit is the blue collar
player on the team. I mean
this girl is fast, do not let her
looks fool you. You will see
Brit at the top of the key
and the next thing you know
she is rebounding the ball."

Karah Cloxton "She's a ridiculous athlete.
Brit is great at soccer,
basketball, track, tennis and
every other sport she decides
to play. She's also a brilliant
student with a strong work
ethic on and off the court.
She's a stereotypical Wisconsin girl who loves cheese
and the Packers."

Nikki Oakland "BHolt is the coolest Wisconsin girl ever. She loves
cheese and the Packers, but
she also loves to make people
laugh. She works so hard on
the court, you never have to
worry about her not giving
110%."

2005-06 Dayton Basketball 4

# THE FLYERS





# Kiki

# Sophomore • Guard • 5-11 • Aarhus, Denmark • Marselisborg Gymnasium

# 2004-05

Played in 26 of 28 games and made her collegiate debut by logging seven minutes in the season-opener at Akron while scoring three points and collecting two rebounds...Tallied 10 points on two occasions...Finished with 10 points in a season-high 28 minutes while collecting four rebounds and dishing out two assists at George Washington (Feb. 6)...Also scored 10 points on 5-of-6 shooting in just eight minutes played against La Salle (Feb. 13)...Had a season-high four assists

against Chicago State (Nov. 21) and at La Salle (Jan. 21).

# **High School**

Lund played with the Aabyhoej club team in Denmark's Elite Division where she averaged 16.5 points, 3.4 rebounds and 2.8 assists per game leading her team to the Danish Championship...In 2002, Lund was named MVP of the Danish Championship for young women ... Also competed for Denmark's Under-20 National Team which played

in the Young Women's European Championship qualifying round in 2002.

### **Personal Data**

Daughter of Allan and Pia Lund...Has an older brother, Donnie (24)...Born on May 16, 1983...Majoring in Communication...Club team coach was Jan Suralski.

Rebounds	4, twice
Assists	4, twice
Steals	2, vs Fordham (A10) (3/4/05)
FGs Made	3, twice
Three-Point	FGs Made 2, at GW (2/6/05)
FTs Made .	2, twice
Minutes	28, at George Washington (2/6/05)

# Fiver 4's...

Kizzy Dawson (1995-1999); Becky Miller (2003-

# **Career Stats**

<u>Year</u>	<u>Class</u>	GP/GS	Min/Avg	<u>FG</u>	<u>Att</u>	<u>Pct</u>	<u>3Pt</u>	<u>Att</u>	<u>Pct</u>	<u>FT</u>	<u>Att</u>	<u>Pct</u>	Off Reb	Def Reb	<u>Total</u>	<u>Avg</u>	PF/DQ	<u>Ast</u>	<u>TO</u>	<u>BIk</u>	<u>Stl</u>	<u>Pts</u>	<u>Av</u> g
2004-05	Freshman	26/0	240/9.2	23	63	.365	8	27	.296	6	8	.750	9	13	22	0.8	7/0	26	25	0	7	60	2.3
	TOTAL	26/0	240/9.2	23	63	.365	8	27	.296	6	8	.750	9	13	22	0.8	7/0	26	25	0	7	60	2.3









# What Do U Think Of Kiki...

Angela Cape "Kiki is a great person and after meeting her parents, I know that all the goodness in her comes from the love and support of her family. She has managed to adapt to a different culture as well as a new way of playing basketball. I know she will only continue to improve from the giant steps she made within just one year."

Jennifer Tisza "Kiki is very dedicated to
both school and basketball.
I am so happy that she is
part of this team. She is my
best Danish friend and I
don't know what I would do
without her."

Lyndsey Dewitt "She is a solid player with a
great shot. At first, we
thought she was quiet and
reserved, but we were wrong.
She has really come out of
her shell and keeps us
laughing with her sneaky,
witty comments."

Ashley Armstrong "Kiki is absolutely hilarious.
You can count on her for a
laugh or for a shoulder to
lean on. She keeps things in
perspective and is just all
around a really nice person."





# Nikki **Oakland**

# Sophomore • Forward • 6-2 • San Diego, Calif. • El Camino

### 2004-05

Played in 26 of 28 games and logged 10 minutes or more 19 times while averaging 12.1 minutes per game off the bench...Shot 43.9 percent from the field including a season-best 4of-6 while scoring nine points and pulling down five rebounds at Saint Joseph's (Jan. 9)...Also scored eight points against both Wright State (Dec. 7) and St. Bonaventure (Feb. 25)...Finished with a season-best nine rebounds versus George Washington (Jan. 14)...Had three rebounds or more 16 times...Handed out a season-best four assists while scoring six points to go along with six boards against La Salle (Feb. 13).

# **High School**

Four-year letterwinner out of El Camino High School in Oceanside, CA...Tallied over 1,800 points, 1,300

rebounds and 400 blocks in her four years and led team to an overall record of 98-22, 36-1 in the league...Named Avocado League and San Diego North County Player of the Year as a senior after averaging 19.3 points, 13.6 rebounds, 5.1 assists and 4.9 blocks per game...Also averaged a double-double as a junior with 15.4 points and 12.9 rebounds per game...Street and Smith named Oakland Honorable Mention All-America selection as a senior and was nominated for the McDonald's All-American game...A four-time San Diego North All-County First-Team honoree...Nominated for Ms. California as a junior and senior...Was a two-time member of the California North/South All-Star team... Recorded a double-double in all 27 games as a senior...Led team

to four league titles and two San Diego Division I titles...Also competed for San Diego's Below the Rim Club team.

### **Personal Data**

Daughter of Pete and Corinne Oakland... Born on April 17, 1986...Undecided in field of major...High School coach was John Farrel...She is the first California native to suit up for UD.

# **Fiver 42's...**

Shannon Potee (1990-1992); Kim Jamison (1992-1993); Latonia Stiner (1993-1994); Helena Safarikova (1998-1999); Mandy Winner (2000-2002)

Rebounds ... 9, vs George Washington (1/14/05) Offensive Rebounds ...... 3, four times Assists ...... 4, vs La Salle (2/13/05) ...... 5, at Wright State (12/7/04)

FGs Made ...... 4, at Wright State (12/7/04) 

# **Career Stats**

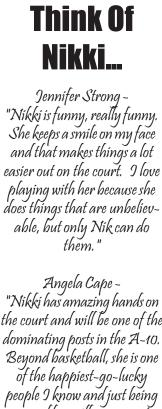
<u>Year</u> <u>C</u>	<u>Class</u>	GP/GS	Min/Avg	<u>FG</u>	<u>Att</u>	<u>Pct</u>	<u>3Pt</u>	<u>Att</u>	<u>Pct</u>	<u>FT</u>	Att Pct	Off Reb	<u>Def Reb</u>	<u>Total</u>	<u>Avg</u>	PF/DQ	<u>Ast</u>	<u>TO</u>	<u>BIk</u>	<u>Stl</u>	<u>Pts</u>	<u>Avg</u>
2004-05 F	Freshman	26/0	315/12.1	29	66	.439	0	2	.000	16	32.500	29	53	82	3.2	34/0	15	32	21	7	74	2.8
T	TOTAL	26/0	315/12.1	29	66	.439	0	2	.000	16	32.500	29	53	82	3.2	34/0	15	32	21	7	74	2.8







**What Do U** 



laugh." Jennifer Tisza -"She is one of the funniest people I have ever met. Her funny comments or stories will keep you laughing all day. 9f someone is having a bad day, she is always there to cheer them up. Nikki is fun to play with because she is a great

around her will cause you to

Karah Cloxton in my entire life. She makes can put anyone in a good the best roommate ever. She would be ideal for her own reality show."



She keeps a smile on my face and that makes things a lot easier out on the court. I love playing with her because she does things that are unbelievable, but only Nik can do them." Angela Cape -"Nikki has amazing hands on the court and will be one of the

passer and has great hands."

"She's absolutely, positively the most hysterical person 9've met everyone around her laugh and mood. 'She's a great friend and

2005-06 Dayton Basketball 45

My grandmother because she is such a strong woman and she is someone

My role model is

Best part of playing at UD arena

Best part of playing for UD

While in Europe I learned

**Playing with my teammates** 

Playing with and for my teammates

That my teammates are awesome!

I want to be like when I get older



# Amber Peterink

# Junior • Forward • 6-1 • Kendallville, Ind. • East Noble

## 2004-2005

Appeared in 18 games while making starts against Akron (Nov. 19) and Cleveland State (Nov. 23)...Provided a physical presence off the bench and played eight minutes or more six times...Dished out a season-best three assists in a season-high 20 minutes played against Temple (Feb. 20)...Also had two assists against Cleveland State...Collected three rebounds against Wright State (Dec. 7) and Massachusetts (Feb. 11)...Pulled down two rebounds in just four minutes played against Chicago State (Nov. 21).

# 2003-2004

Made 15 starts in 22 appearances ... Averaged 5.1 points, 5.0 rebounds and 1.7 assists per game... Opened up her collegiate career with 16 rebounds against Boise State in the Air Force Classic...Those 16 boards are the most ever by a freshman at UD...Posted a career-high 12 points in back-to-back contests against Temple and La Salle -- her last two

games of the season...Her .450 field goal percentage was second on the team...Recorded her first collegiate double-double with 10 points and 11 boards in win over Fordham ...Connected on 6-of-19 (.316) from three-point range.

## **High School**

Peterink is a four-year starter out of East Noble High School in Kendallville, IN...Was a three-time First Team All-Conference and All-Area honoree ...Was named a Region Roundball Review Indiana Super Senior 25...Was also a Hoosier Basketball Magazine All-State honoree after averaging 15.3 points and 7.9 rebounds per game as a senior...Broke school record for career rebounds (650) and rebounds in a game (18)... Averaged 10.9 points and 7.6 rebounds per game for her career...Was a two-time team MVP...Also competed for the AAU Boiler Backers who were state champions in 2004...Her 17-andunder AAU squad placed 17th at nationals and were state runnersup...Her 18-and-under AAU squad placed second nationally and she was named AAU All-America for 18and-under.

### **Personal Data**

Daughter of Steven and Sandra Peterink... Has an older sister, Candice (22)...Born on September 9, 1984... Majoring in Sports Management...High School coach was Andy Ross... She is the sixth player from Indiana to wear the Red and Blue.

# Fiver 40's...

**Career Stats** 

Three-Point FGs Made ....

**Points** 

Assists ...

Steals ... FGs Made ....

Pat Hoffman (1977-81); Lori Cahill (1981-85); Tobette Pleasant (1985-89); Nikki Harris (1989-1993); Amy Kumle (1993-1996)

Rebounds ....... 16, vs. Boise State (11/21/03)

FTs Made ....... 3, at St. Bonaventure (1/25/04)

..... 4. twice ..... 3, Fordham (1/16/04)

..... 5. twice

.... 41, Fordham (1/16/04)

.... 1. six times

ouiot	otuto	•																						
<u>Year</u>	<u>Class</u>	GP/GS	Min/Avg	<u>FG</u>	<u>Att</u>	<u>Pct</u>	<u>3Pt</u>	<u>Att</u>	<u>Pct</u>	<u>FT</u>	<u>Att</u>	<u>Pct</u>	Off Reb	<u>Def Reb</u>	<u>Total</u>	<u>Avg</u>	PF/DQ	<u>Ast</u>	<u>TO</u>	<u>BIk</u>	<u>Stl</u>	<u>Pts</u>	<u>Avg</u>	
2003-04	Freshman	22/15	546/24.8	49	109	.450	6	19 .	.316	9	23	.391	41	69	110	5.0	66/4	37	36	3	12	113	5.1	
2004-05	Sophomore	18/2	109/6.1	4	17	.235	0	1 .	.000	0	2	.000	5	10	15	0.8	13/0	7	5	1	3	8	0.4	
	ΤΟΤΔΙ	40/17	655/164	53	126	421	6	20	300	9	25	360	46	79	125	3 1	79/4	44	41	4	15	121	3.0	_













# What Do U Think Of Amber...

Lyndsey Dewitt "Pete is the easiest person to
get along with. You can go
talk to her about anything
and know she will do
anything to make you feel
better. She does great
impressions, which can put
anyone in a good mood."

Terri Ramsey "One thing this girl loves to
do the most is eat. She also
likes to try everyone else's
food, even if she already
knows what it tastes like.
Her favorite phrase is, "Can
I try that?"

Ashley Armstrong -"Pete keeps it fun, She's so down to earth and wild. She cares about everyone and is really open-minded."

Cara Wright "Amber is one of the most random, hilarious people I have ever met. When she goes off on a topic you find yourself laughing out loud. She is a hard worker and her competitive spirit comes out every time she steps on the court, so watch out!"



# Terri Ramsey

# Senior • Guard • 5-5 • Tacoma, Wash. • Spanaway Lake (Scottsdale [Ariz.] C.C.)

### 2004-05

Started 27 of 28 games played in her first season at UD after transferring from Scottsdale Community College...Led the Flyers with 81 assists and had four assists or more 10 times...Had more assists than turnovers 13 times for a 1.1 assistto-turnover ratio...Dished out a season-best six assists against Toledo (Nov. 27) and Fordham (Jan. 23)...Also recorded five assist outputs versus Chicago State (Nov. 21), Rhode Island (Jan. 16), Duquesne (Feb. 18) and Temple (Feb. 20)...Played 20 minutes or more 22 times including 10 outings of at least 30 minutes...Tallied five double-digit scoring efforts including a seasonhigh 15 against La Salle (Feb. 13) when she connected 3-of-5 shots from three-point range...Finished with 14 points against Duquesne on 5-of-

14 shooting from the field (Jan. 30)...Also collected seven rebounds against the Dukes.

# 2003-04 **At Scottsdale**

Ramsey led Scottsdale Community College to a 25-10 record and to the NJCAA Division II National Championship game...Averaged 19.0 points and 5.0 assists per game during the tournament earning her Regional Tournament MVP and All-Tournament team honors...Ranked among the top 20 in NJCAA Division II in scoring at 17.1 ppg while also posting 3.5 assists, 2.8 rebounds and 2.5 steals per game...Selected as firstteam All-Conference and All-Division II selection...Also earned All-Region honors as a freshman in 2002-03...Scored in double figures in every game, including a high of 27 points

against South Plains College... Also had 26 points versus Salt Lake Community College.

### **Personal Data**

Daughter of Calvin Ramsey and Sunchong Yu...Sister of Christopher (age 23) and Jamie (24) Ramsey... Born March 30, 1984...Majoring in General Studies...High School coach was Brooke Wilkinson... Junior College coach was Bike Medder.

# **Career Highs\***

Points	15, vs La Salle (2/13/05)
Rebounds	7, vs Duquesne (1/30/05)
Assists	6, twice
Steals	4, at Fordham (1/23/05)
FGs Made	5, vs Duquesne (1/30/05)
Three-Point FGs Made	3, twice
FTs Made	4, twice
Minutes	35, twice
* Division-LOnly	

# **Flyer 12's...**

Katina Edmonds (1993-1995); Quesha Clark (1997-1998); Shannon McFadden (1998-2002)

			0	-	
1571	rr	er	2	и	IS

<u>Year</u> <u>Clas</u>	ISS	GP/GS	Min/Avg	<u>FG</u>	<u>Att</u>	<u>Pct</u>	<u>3Pt</u>	Att Pct	<u>FT</u>	Att Pct	<u>t</u>	Off Reb	<u>Def Reb</u>	<u>Total</u>	<u>Avg</u>	PF/DQ	<u>Ast</u>	<u>TO</u>	<u>BIk</u>	<u>Stl</u>	<u>Pts</u>	<u>Avg</u>
2004-05 Junio	ior	28/27	715/25.5	55	173	.318	21	79 .266	20	40 .5	500	16	46	62	2.2	62/0	81	77	2	24	151	5.4
TOTA	ΓAL	28/27	715/25.5	55	173	.318	21	79 .266	20	40 .5	500	16	46	62	2.2	62/0	81	77	2	24	151	5.4





# **What Do U** Think Of Terri...

Amber Peterink -"Terri is a tough point guard who handles pressure well. She is always smiling no matter what mood she is in. She is a great leader on the court."

Kiki Lund -"Did someone say hibernation? Although she only stays awake for 1/3 of the day, she is the most entertaining company one can have. On top of that, she is a great teammate, who has excellent court vision and ballhandling like no other."

Nikki Oakland -"Terri is one of the funniest people I know. She has the sweetest dance moves, espe-cially "the running man" and "the sprinkler". There is never a boring moment when you are with her. On the court, she is always looking for an open player and will drive on any post player in the conference."

Brittany Holterman -"Terri will put you in a good mood no matter what. Even if she isn't feeling well, just being around her makes you happy! Terri is always down for anything, from going for pizza to doing laundry, as long as it doesn't interfere with her sleep."



2005-06 Dayton Basketball 49

"Since You've been Gone" Kelly Clarkson

Anything fast, Missy Elliot

Have you seen it?

The song I listen to when hanging out with my friends

The song I sing in the shower is.

Best part of playing at UD arena.



### Ginny Green (68-69); Tammy Stritenberger (1977-81); Sharon Curd (1981-85); Anette Melvin (1986-89); Melissa Banjoff (1990-94)

# Marie Rosché

#25

# Freshman • Forward • 6-2 • Rockville, Md. • Westtown (Pa.)

Marie Rosché brings a wealth of experience both on and off the court to Dayton despite being a freshman.

Rosché was born on August 10, 1987 as the third child of Timothy and Sadio Rosché in Senegal. She spent a majority of her childhood years throughout portions of Western and Southern Africa including Tanzania.

Rosché then came to the United States to begin playing basketball when she was a sophomore in high school. She was a three-year star for Westtown High School, a private boarding school outside of Philadelphia. At Westtown, Rosché was three year All-League performer in basketball, track & field and soccer as she pushed Westtown to the top of the Friends League in Pennsylvania.

Rosché won a Pennsylvania Private School State Championship in the high jump and was named the Friends League Most Valuable Player as a senior.

On the court, she took Westtown from the bottom of the Friends League to its first playoff berth as a junior and to the League Championship game as senior.

She also had the ability to play well in the big games as she led Westtown to the Friends League Championship game as a senior after hitting the game-winning free throw with seven seconds left on the clock in the League Semifinals.

Rosché was also an honor roll student who was named to the Academic All-Distinction List at Westtown and speaks five different languages. She enters UD as a pre-medicine major, but is also exploring other options for her education.

Rosché is the sixth foreign-born player to play for the Flyers and now lives in Rockville, Md. She is the younger sister of Peter and Madelaine Rosché.









# What Do U Think Of Marie...

Kiki Lund "I'm pleased that we have
added another "foreigner" to
our program. Together
Marie and I speak nine
different languages, but
English is still the only one
that both of us have
mastered."

Cara Wright "Marie is the lone freshman,
but she has done well to
establish herself on a team of
returning players. She seems
eager to learn and that's a
good thing since she has three
years left to perform after
this one. She gets better
every day."

Karah Cloxton "She's a very smart student
that speaks many different
languages. She's done a
great job at coming in as the
only freshman. She works
hard and progresses every
day. She's very friendly and
is very unique."

Jennifer Tisza "Marie, being the only
freshman this year, has done
a great job of adjusting to
college life. I am very happy
that she is a part of this team.
On the court, she is very
athletic and versatile."

# THE FLYERS





# Jennifer Strong

# Redshirt Junior • Forward • 6-0 • Warrensville, Ohio • Warrensville Heights

## 2004-2005

Started all 28 games and played 25 minutes or more in 19 of those games...Third on the team in scoring at 8.9 points per game and finished with 11 double-digit scoring efforts...Posted a career-high 23 points at Xavier on Jan. 27 while shooting 9-for-16 from the field...Also poured in 21 points at Fordham on Jan. 23 by connecting on 8-of-16 shots from the field including 5-of-8 from three-point range...Made 4-of-5 three-point shots en route to a 7-for-9 game in which she finished with 18 points at Temple (Feb. 20)...Had 11 double-figure scoring performances as well as a double-double with 16 points and 11 rebounds at George Washington (Feb. 6)...Also tallied 17 points on 6-of-9 shooting against Rhode Island on Jan. 16...Converted on all seven free throw attempts to tally 11 points at Wright State on Dec.

# 2003-2004

Averaged 7.9 points, 5.1 rebounds and 1.0 assists per game...Her 144 rebounds are the eighth most by a freshman at UD...Started all but two games...Scored 10 or more points

eight times, including a career-high 21 against Texas Pan-American...A twotime Atlantic 10 Rookie of the Week selection...Her 792 minutes played are the third most by a Flyer freshman...Third on the team in scoring, second in rebounding and fourth in three-point field goals (21)...Her 88 three-point attempts set a freshman single-season record at Dayton...Led team in scoring four times and in rebounding six times...Posted two double-doubles -11 points and 12 rebounds against St. John's and 11 points and 10 rebounds against La Salle...Led Flyers with 18 points on 8-of-12 shooting at La Salle...Scored a team-leading 17 points against Penn...Grabbed career-high 13 rebounds at Duquesne.

### 2002-2003

Played in four of the first six games before being sidelined with a stress fracture in her leg...Took a medical redshirt for the season...Scored two points at then-#25 Cincinnati... Averaged 9.0 minutes per game off the bench.

# **High School**

Strong was an Ohio Division II All-State Third Team selection after averaging 16.6 points and 8.0 rebounds per game at Warrensville Heights... Was a two-time All-State honoree and a three-time All-League selection... Led team to an 18-3 record and the league championship her junior year... Two-time team co-MVP...Averaged 20.0 points, 8.0 rebounds, 5.0 steals, and 4.0 assists for her career, scoring over 1,500 points.

# **Personal Data**

Daughter of Renee Strong...Has an older sister, Kristina (22)...Born on March 29, 1984...Majoring in Mechanical Engineering...High School coach was Larry Ellis... Member of the Atlantic 10 Commissioner's Honor Roll.

# **Fiver 34's...**

FTs Made ....

Minutes ...

Three-Point FGs Made .....

Beverly Crusoe (1977-80); Pam Palmer (1981-84); Charlene Tinner (1984-1985); Ann Serra (1985-1986): Tammy Rasey (1986-1990): Natalie Hill (1990-1994); Crystal Smith (1996-2000)

........ 9, at Xavier (1/27/05)

...... 5, twice

.... 4, five times

........ 40, three times

# **Career Stats**

TOTAL	60/54	1613/26.9	176	500	.352	50	171 .2	292	71	100	.710	85	196	281	4.7	124/2	65	149	10	55	473	7.9
Junior	28/28	789/28.2	91	255	.357	29	79 .3	367	38	51	.745	42	92	134	4.8	50/1	32	63	3	32	249	8.9
Sophomo	ore 28/26	792/28.3	84	239	.351	21	88 .2	239	33	49	.673	43	101	144	5.1	70/1	31	83	7	21	222	7.9
Freshmar	n 4/0	32/8.0	1	6	.167	0	4 .0	000	0	0	.000	0	3	3	0.8	4/0	2	3	0	2	2	0.5
<u>Class</u>	GP/GS	Min/Avg	<u>FG</u>	<u>Att</u>	<u>Pct</u>	<u>3Pt</u>	<u>Att</u> <u>F</u>	<u>Pct</u>	<u>FT</u>	<u>Att</u>	<u>Pct</u>	Off Reb	<u>Def Reb</u>	<u>Total</u>	<u>Avg</u>	PF/DQ	<u>Ast</u>	<u>10</u>	<u>BIk</u>	<u>Stl</u>	<u>Pts</u>	<u>Avg</u>
					_			_			_									_		







# What Do U Think Of Jennifer...

Brittany Holterman "Jennifer uses her quickness
and long legs very well. She
is a great jumper and runs
the court really well. She is
always cracking jokes and
can always make you
laugh."

Angela Cape "She is the definition of a
trustworthy friend. She has
grown so much from the time
I first met her four years ago
in every capacity. She can
stop anyone on the defensive
end and then drain a shot on
the other end of the court."

Nikki Oakland "She always has the funniest
stories to tell. You can sit
and listen to her stories for
hours and never get hored.
On the court, she always
seems to be at the right spot
at the right time."

Kiki Lund "She is the "J" in Jordan's the sneakers that is! She
owns every pair. Besides
being my awesome roommate, J am also fortunate to
have her as my teammate,
She makes everyone around
her play harder. Her
aggressiveness is unbelievable
offensively and defensively."



2005-06 Dayton Basketball

Best book I ever read Last book I ever read

**Favorite sports team(s)** 

The song I sing in the shower is.

Hobbies.

**)** 

New York Yankees, Philadelphia Eagles, Indiana Fever

Playing ball, Buying Jordans...lots of them, Shopping

When I Was A Little Cat by Jennifer Strong

The song I listen to when hanging out with my friends

My engineering textbook

Anything I can dance to





### Journey Beard (1976-1980); Donna Burkes (1980-1984); Michelle Kruty (1984-1988); Kerri Goodwin (1988-1989); Steph Smith (1992-1996); Keeoma Wardford (1997-1998); Cyndi Stull (1999-2004)

Flyer 44's...

# Jennifer **Fisza**

# Redshirt Freshman • Center • 6-3 • Port Clinton. Ohio • Port Clinton

Tisza is an offensive-minded post player who can step out and shoot the long range jumper. She has worked hard to get ready for this season after missing last year due to injury. She has shown her potential during the team's trip to Europe this summer and should provide the Flyers with another quality option in the post.

# **High School**

Named All-Ohio Division II Honorable Mention after averaging 14.4 points and 9.3 rebounds per game for Port Clinton...Was named the District 6

Player of the Year...A three-time All-Conference selection and a two-time All-News Herald First Team honoree...Tisza was a McDonald's All-American nominee ... Named to the NW Ohio All-District Division II Second Team... Finished her career as Port Clinton's all-time leader in rebounds (886)...Posted 1,196 career points...Also can shoot the long ball, tying a single season record with 26 as a senior...As a sophomore, she earned first team all-conference honors after averaging 16.2 points and 12.0 rebounds per game...Also led her team in scoring as a freshman (9.8 ppg).

# **Personal Data**

Daughter of Terry and Linda Tisza...Has a younger sister, Lindsay (16)...Born on October 15, 1985...Majoring in Accounting...High School coach was Toby Bickel.







# What Do U Think Of Jennifer...

Jennifer Strong "Tisza can be the biggest,
strongest and most fierce
player in the A-10. Off the
court, she is as nice as she
could be, but on the court she
is intense. I like playing with
her because she wants to be a
good player and that makes
everyone around her better."

Karah Cloxton "She's a hard worker that
had a tough injury last
season. Instead of getting
down, she takes things in
stride and looks at the bright
side. She's an inspiration for
anyone around her."

Cara Wright "Jennifer is a kind hearted
giant! I swear the girl has
grown a few inches since she's
gotten here. She tries really
hard and has become so
strong in the weight room."

Terri Ramsey "She is a life-sized stuffed
animal. You just want to
pinch her cheeks and hug
her. She is friendly and
quiet at times. However on
the court she can be intimidating when she wants to
be."

# **THE FLYERS**

# Up



# **Cara Wright**

#31

# Redshirt Senior • Forward • 6-0 • West Chester, Ohio • Lakota West (Arkansas)

# 2004-2005

Played in 28 games and started 27 in her first season in a Flyer uniform after sitting out one season after transferring from Arkansas...Led Dayton in scoring at 12.2 points per game and rebounding with 8.6 rebounds per game...Had 17 games with double-figures in scoring and tallied 10 rebounds or more 14 times...Reached double-digits in scoring for six consecutive games to close out the season and 11 times against Atlantic 10 opponents...

Also recorded 10 double-digit rebounding efforts against conference foes including five of the last six games...Came off the bench to score 14 points and pull down 12 rebounds in her first game at UD against Akron on Nov. 19...Made her first of 27 consecutive starts against Chicago State (Nov. 21) at UD Arena finishing with 12 points and 11 rebounds... Scored a career-high 29 points on 12-of-14 shooting from the field to go along with 11 rebounds against Saint Joseph's (Jan. 9)...Pulled down a career-bests of 20 rebounds and four assists against Detroit at UD Arena (Dec. 18)...The 20-rebound effort was the fifth most in UD single-game history.

# **2002-2003 At Arkansas**

Played in 31 games, starting five for a team that was ranked as high as ninth nationally... Averaged 2.2 points and 2.3 rebounds in 8.6 minutes per contest...Led squad with eight rebounds against Florida...Had 13 points and seven boards in win over Hampton... Tallied seven points vs. Tulsa... Posted eight points and five rebounds against Kentucky.

# **2001-2002 At Arkansas**

Played in 19 games, starting once...Averaged 2.6 points and 2.0 rebounds per game...Showed an affinity for playing South Carolina, coming off the bench for an early season-high of six points on 3-of-3 from the field with five boards in just nine minutes... Repeated the effort when the Gamecocks came to Fayetteville, this time with seven points and four boards in nine minutes... Made her first start against Mississippi Valley State, tallying 15 points and nine rebounds.

# **High School**

Posted 18.1 points and 11.5 rebounds per game as a senior at

Lakota West in West Chester, OH...Led Lakota to a No. 1 ranking in the Cincinnati region at 18-4...Also led squad with 16.2 ppg and 11.2 rpg as a junior...Broke 13 school records and posted 17 doubledoubles...Recorded prep-highs of 34 points and 24 rebounds in the same game as a senior...Played summer ball with the Hardwood Heat which won the YBOA state and national titles... Was MVP of the YBOA National Tournament...Played her freshman season in the state of Wyoming where she earned All-State honors.

### **Personal Data**

Daughter of Joby and Cathy Wright...Has four siblings -- Che, Jenay, Joby III, and Jesse...Born on July 8, 1983...Majoring in Communication ...High School coach was Andy Fishman...Father Joby is a former player and assistant coach at Indiana and a former head coach at Wyoming and Miami (Ohio).

# **Flyer 31's...**

Points ...

Rebounds .....

Assists ......

Monica West (1983-1987); Sheila Evans (1987-1988); Jennifer Meineke (1990-1991); Carolyn Hediger (1991-1992); Sarah Schloss (1998-2003)

Blocks ....... 3, vs No. 5 Notre Dame (12/9/04)

.... 29, at Saint Joseph's (1/9/05)

...... 5, at Cleveland State (11/23/04)

..... 20, vs Detroit (12/18/04)

.... 4, vs Detroit (12/18/04)

.... 5, twice

**Career Stats** 

<u>Year</u>	<u>Class</u>	GP/GS	Min/Avg	<u>FG</u>	<u>Att</u>	<u>Pct</u>	<u>3Pt</u>	<u>Att</u>	<u>Pct</u>	<u>FT</u>	<u> Att</u>	<u>Pct</u>	Off Reb	<u>Def Reb</u>	<u>Total</u>	<u>Avg</u>	PF/DQ	<u>Ast</u>	<u>TO</u>	<u>BIk</u>	<u>Stl</u>	<u>Pts</u>	<u>Avg</u>
2004-05	Junior	28/27	697/24.9	146	274	.533	0	0	.000	49	81	.605	93	147	240	8.6	71/2	18	74	24	30	341	12.2
	TOTAL	28/27	697/24.9	146	274	.533	0	0	.000	49	81	.605	93	147	240	8.6	71/2	18	74	24	30	341	12.2














# What Do U Think Of Cara...

Lyndsey Dewitt "Her personality comes
through both on and off the
court. She is a very determined person who has a flare
for the dramatic. When she
does anything, she does it
"big" whether it is blocking a
shot or performing on
Broadway, which she wants
to do some day."

Ashley Armstrong "Cara is really athletic and can definitely make you laugh. She's fun to be around no matter where you are. I definitely think she has a career in acting waiting for her after college."

Amber Peterink "Cara is one of the best and
strongest players I've ever
played against. She is a
loyal friend and a great
person to be around. She
always has a funny comment
on every situation."

Jennifer Tisza "Cara is a great basketball
player. I feel as though I
am fortunate to have had
the opportunity to play on
the same team as well as
learn from her."



# **RADIO / TV ROSTER**

# Up



4 Kiki Lund Sophomore • G • 5-11 Aurhus, Denmark



12 Terri Ramsey Senior • G • 5-5 Tacoma, Wash.



14 Brittany Holterman Sophomore • G • 6-0 Racine, Wis.



15
Ashley Armstrong
Sophomore • G • 5-9
Beloit, Ohio



20 Karah Cloxton Sophomore • G • 5-8 Winfield, W.Va.



22 Lyndsey DeWitt RS-Senior • G • 5-8 Upper Sandusky, Ohio



31 Cara Wright RS-Senior • F • 6-0 West Chester, Ohio



34 Jennifer Strong RS-Junior • F • 6-0 Warrensville, Ohio



40 Amber Peterink Junior • F • 6-1 Kendalville, Ind.



42 Nikki Oakland Sophomore • F • 6-2 San Diego, Calif.



44
Jennifer Tisza
RS-Freshman • C • 6-3
Port Clinton, Ohio



50 Marie Rosche Freshman • F • 6-2 Rockville, Md.



54
Angela Cape
RS-Senior • C • 6-3
Warren, Ohio



Head Coach Jim Jabir Third Season at UD Nazareth, 1983



Assistant Coach Vera Jones Second Season at UD Syracuse, 1988



Assistant Coach Ali Jaques First Season at UD New York, 1998




Assistant Coach Bernard Scott First Season at UD Toledo, 2001



Dir. Basketball Ops. Frank Goldsberry Third Season at UD Ball State, 1976

DAYTON FLYERS ...

2005-06 Dayton Basketball



# **-**

# **UNIVERSITY OF DAYTON ARENA**





In November 2002, the UD Arena re-opened after undergoing a major renovation that had been completed in a swift 10 months. Additions to the UD Arena included suites and loge seats, and the new Time Warner Cable Flight Deck -- all overlooking Blackburn Court with a powerful view of all of the action. The Boesch Lounge received a face-lift along with new restrooms and upgraded concessions for the fans. Environmental graphics were added throughout the building that tell the story of the long tradition of Dayton basketball. Overall, the facility was modernized with an eye to the future while maintaining its steadfast roots as a landmark in the Dayton community.

The Arena, built in 1969 for approximately \$4.5 million without the use of public funds, has been a tremendous host site. The Flyers' win over Duquesne on February 17, 1999 was their 500th game at UD Arena and their 350th win at the venue. In the 2002-2003 season, the Flyers won their 400th game at UD Arena, going 17-1 at home, and winning the Atlantic 10 Championship on their home floor. Nationally, the Arena is better known as a host to 19 of the last 36 NCAA Tournaments. That covers 66 games, fourth all-time behind Kansas City's Municipal Auditorium, New York's Madison Square Garden, and Salt Lake City's Huntsman Center.

During the summer of 1997, the University made two moves to forever tie the Arena with two of the greatest names in UD basketball history.

The playing court at UD Arena was named after former Flyer coach Tom Blackburn, and the \$4.5 million addition to the Arena was named for former player and coach Don Donoher. The two coaches combined for nearly 800 victories from 1947 to 1989. The playing floor is officially known as 'Tom Blackburn Court at the University of Dayton Arena,' but is referred to as 'Blackburn Court.' Blackburn coached the Flyers from 1947 until his death due to cancer in 1964. Only 58 at the time of his death, Blackburn won 352 games while being bested just 141. When he signed on at UD, the Flyers had just posted a four-win season. Four years later, his team was playing in the championship game of the most prestigious tournament of the day, the National Invitation Tournament.

The addition of the Donoher Basketball Center in 1998 was the first step in placing the facility ahead of its time. The Donoher Basketball Center, an addition to the southwest corner of the Arena, has given the Flyer basketball programs a technologically advanced facility for training, game preparation and recruiting. It now serves as the nerve center for the Flyer basketball programs, housing state-of-the-art conditioning and training rooms, locker rooms, multi-media facilities and team meeting rooms. The locker room layout incorporates an NBA-style design, combining a casually furnished lounge and meeting area within the locker room.

Named for Don Donoher at the urging of John McHale, whose \$1.25 million gift to the University initiated the project, the Center's grand debut came on June 28, 1998. The Flyer Faithful turned out 5,000 strong to visit the open house. Donoher, who coached UD to a school-record 437 wins from 1964 to 1989, took UD to the NCAA title game in 1967 and to the NIT title the following year. He led UD to the Sweet 16 in the 1970s and then the Regional Finals in the 1980s. He also won a gold medal at the 1984 Los Angeles Olympics as an assistant coach of the U.S. team (which featured Michael Jordan).

In fact, the NCAA Final Four appearance in 1967 helped convince the UD administration of the need for the Arena. On November 7, 1968, the Rev. Raymond A. Roesch broke ground for the University of Dayton Arena. And with his first shovel of dirt, the then-UD president began a project that would help take college basketball from a game played in small gymnasiums to an event played to thousands of fans in magnificent arenas.

A little more than a year after the construction began, UD Arena was a reality. It opened on December 6, 1969, as the Flyers faced Bowling Green. BG's Jim Connally hit the Arena's first shot, followed by Dayton's first hoop, a jumper from Pat Murnen. The Flyers led 39-27 at half and pushed it to 43-27 before a 21-8 BG tear. From there, it was a dogfight. Senior (and future UD Hall of Famer)



2005-06 Dayton Basketball



# A COLLEGE BASKETBALL LANDMARK



George Janky, who had 26 points and 15 rebounds, sank a pair of free throws with 29 seconds left to give UD a 72-68 lead. The Falcons' Bob Quayle hit a shot at 0:17 and then stole the inbounds pass and missed a last-second shot which would have sent it into overtime. Afterward, Jim Gottschall said, "Those two free throws George made were really something. Let's face it ... he won the game." The dedication of the Arena came at halftime of the 79-75 win over DePaul on January 17. At halftime, Ohio Governor James Rhodes told the sell-out crowd, "The arena is an example of the University of Dayton's progressive attitude and showed it is one of the nation's leading universities in accomplishing this arena."

In the 30 years that have passed, more than 14 million customers have witnessed events in UD Arena. In a typical year, the Arena will host more than a half-million people at more than 100 events. The level of talent that has appeared on the floor at the Arena is staggering. The list includes the likes of Kareem Abdul-Jabbar, LeBron James, Elton John, Michael Jordan, Elvis, Isiah Thomas, Adolph Rupp, David Robinson, Aerosmith, Dean Smith, Baryshnikov, Larry Bird, Johnny Cash, Magic Johnson, and Tony Gwynn (playing basketball for San Diego State). The list goes on and on.

One of a generation of great basketball arenas built in the late 1960s and early 1970s, the 13,409-seat home of Flyer basketball was the brainchild of university movers Roesch, the Rev. Charles Collins, Brother Elmer Lackner and then-Flyer Director of Athletics Thomas J. Frericks. Planning began in 1967 amid a tremendous demand for tickets to Flyer home games. Home for the games at that time was the University of Dayton Fieldhouse, which was renamed the Thomas J. Frericks Athletic and Convocation Center in 1991. Built in 1950, the then-Fieldhouse held 5,808 fans and was sold out for its last 195 Flyer games.

The Arena made NCAA men's basketball history again in March 2001 by hosting 10 post-season games in eight days, a feat never-before done in college basketball. While other venues have hosted NCAA games and games of the National Invitation Tournament in the same year, no venue or school had ever done both simultaneously. And while UD was a gracious host to nine NCAA teams, the NIT was not kind to UD opponents as the Flyers advanced to the quarterfinals for the 10th time in 19 NIT appearances.

When the NCAA Tournament expanded to 65 teams for the first time in 2001, the NCAA placed the first-ever Opening-Round Game in Dayton, featuring the tournament's 64th and 65th seeded teams, Northwestern State and Winthrop. The Opening Round was such a success in Dayton that the NCAA declared UD Arena as the Opening Round's home from 2001 through 2008. The NCAA First and Second Rounds return to the Arena in 2006 and with the completion of that series, UD Arena will pass Madison Square Garden and become the third-most prolific NCAA Tournament venue. In addition, UD was also selected to host the Women's Basketball Regional Final in 2007.



2005-06 Dayton Basketball 61



# •

# **UD ARENA & THE NCAA TOURNAMENT**



There are many reasons why the NCAA Tournament Committee has called on the University of Dayton Arena to be a host for so many NCAA Tournament games:

- The University had constructed a new (and large) arena in 1969, making it one of the most attractive venues in the country.
- The hometown Flyers had been so good for so long that the college basketball fans in the Miami Valley were among the most knowledgeable and supportive in the country.
- Dayton's Director of Athletics Thomas J. Frericks was an influential member of the tournament committee and a visionary regarding how to host a tournament.
- After hosting so many times, the NCAA often sent those chosen to host to Dayton, to witness the model of how to host the tournament.

Pick whatever reason you want, but there is certainly no argument that the UD Arena has been the site of more memorable NCAA Tournament moments than any facility in history. Among the Arena memories...

Notre Dame's Austin Carr scored 35 points against Ohio University -- in the first half. He added 26 more after intermission and holds the single-game mark to this day.

Adolph Rupp's Kentucky Wildcats fell to Florida State in 1972, ending his amazing career that resulted in 875 victories.

Kentucky handed Bobby Knight's Hoosiers their only loss in a two-year, 64-game span in what was called college basketball's greatest game until Christian Laettner eliminated UK in Philadelphia in 1992

The world was introduced to a magical freshman from Michigan State in 1978. But the Spartans title would wait a year as soon-to-be champ Kentucky knocked out Magic Johnson, handing him his only NCAA Tourney loss.

Mark Aguirre's agony as he gripped the ball after it had gone through the net to beat his top-ranked DePaul Blue Demons in his final collegiate game -- a loss to Saint Joseph's.

Indiana trouncing the Maryland Terrapins en route to winning the 1981 NCAA Title with sophomore Isiah Thomas leading the way in his final collegiate season.

In a simple 1984 play-in game, referee Mickey Crowley, former Supervisor of Atlantic 10 Men's Basketball Officials, ran to the ESPN announcing position to watch a replay to determine whom to send to the foul line.

One amazing day in 1985: Fairleigh Dickinson nearly beat powerful Michigan, Villanova started its dream run to the NCAA Championship (against the Dayton Flyers no less), Len Bias and Maryland stole one from Ron Harper and the Miami Redskins and David Robinson jumped into the nation's conscious as Navy decimated LSU.

One year later, another amazing freshman took to the floor in Kansas' Danny Manning while Michigan State's Scott Skiles fought and clawed his way to the regional while making a remarkable around-the-body pass on a breakaway.

Ohio State, led by Jimmy Jackson and hometown hero Mark Baker (a Dunbar High School grad), knocked out Georgia Tech and then Jackson announced that Kenny Anderson was going pro.

After going 0-3 in NCAA Tournament Games at the UD Arena, the 1995 Miami Redskins shocked the Arizona Wildcats behind the dreadlocked Devin Davis.

The North Carolina State women knocking off the top two seeds in the East -- UConn and Old Dominion -- to advance to the 1998 Final Four.

In 2001, UD Arena became just the fourth venue to host 60 Men's NCAA Tournament Games -- joining Kansas City's Municipal Auditorium, Madison Square Garden and Salt Lake City's Huntsman Center. Also that week, Syracuse defeated Hawai'i giving Orange head coach Jim Boeheim his 600th career coaching victory.

That year also featured the first-ever Opening Round Game. Held at UD Arena, the Northwestern State Demons defeated the Winthrop Eagles as the field was expanded to 65 teams for the first time ever. The Opening Round game was such a success in Dayton that the NCAA elected to hold the game at UD Arena through 2008.

In three years, the Opening Round Game has become one of the most exciting and entertaining games of the NCAA Tournament. In 2002, Prosper Karangwa of Siena scored 31 points to lead his Siena Saints to an 81-77 win over Alcorn State and legendary coach Davey L. Whitney. The 2003 NCAA Tournament was known for its close games and exciting finishes, and the Opening Round set the tone as UNC Asheville and Texas Southern found themselves knotted at 75-75 at the end of regulation. UNC Asheville, making its first-ever NCAA Tournament appearance, came away with a 92-84 win in overtime.

In 2003, the Women's NCAA Tournament returned to Dayton for the East Regional. Not only did the four teams who visited UD Arena feature the defending National Champion Connecticut Huskies, but also the four previous National Champions: Connecticut, who also won the title in 2000, 2001 Champion Notre Dame, and Purdue, who won it all in 1999. Connecticut survived the bracket of champions and went on to take the 2003 National Championship.

# MOST PROLIFIC NCAA TOURNAMENT VENUES

<u>Gms</u>	Building	<u>City</u>	<u>Span</u>
83	Municipal Auditorium	Kansas City, Mo.	1940-1964
75	Huntsman Center	Salt Lake City, Utah	1971-2003
71	Madison Square Garden	New York, N.Y.	1943-1961
66	UD ARENA	DAYTON, OHIO	1970-2005
55	The Omni	Atlanta, Ga.	1977-1992
53	Charlotte Coliseum I	Charlotte, N.C.	1958-1999
51	RCA Dome	Indianapolis, Ind.	1987-2003
51	The Palestra	Philadelphia, Pa.	1939-1984
50	Freedom Hall	Louisville, Ky.	1958-1991
47	McKale Center	Tucson, Ariz.	1974-2000

# UD ARENA & THE NCAA TOURNAMENT

# Selected players who have played in the NCAAs at UD Arena

<u>Player</u>	<u>School</u>	<u>Year</u>
Mark Aguirre	DePaul	1981
Kenny Anderson	Georgia Tech	1991
Kent Benson	Indiana	1975
Damone Brown	Syracuse	2001
Len Bias	Maryland	1985
Quinn Buckner	Indiana	1975
Austin Carr	Notre Dame	1970
Artis Gilmore	Jacksonville	1970
Goose Givens	Kentucky	1978
Nick Collison	Kansas	2001
Drew Gooden	Kansas	2001
Ron Harper	Miami/Ohio	1985
Jimmy Jackson	Ohio State	1991
Magic Johnson	Michigan State	1978
Greg Kelser	Michigan State	1978
Raef LaFrentz	Kansas	1995
Kyle Macy	Kentucky	1978
Danny Manning	Kansas	1986
Scott May	Indiana	1975
Jim McDaniel	Western Kentucky	1970
Ed Pinckney	Villanova	1985
Shawn Respert	Michigan State	1992
Rick Robey	Kentucky	1978
David Robinson	Navy	1985
Dan Roundfield	Central Michigan	1975
Malik Sealy	St. John's	1991
Miles Simon	Arizona	1995
Scott Skiles	Michigan State	1986
Damon Stoudamire	Arizona	1995
Roy Tarpley	Michigan	1985
Diana Taruasi	Connecticut	2003
Isiah Thomas	Indiana	1981
Nick Van Exel	Cincinnati	1992

# Those who've coached in the NCAAs at UD Arena and have won a National Championship

	_	_
<u>Coach</u>	<u>Team</u>	Yrs. won Title
Geno Auriemma	Connecticut*	1995, '00, '02, '03
Jim Boeheim	Syracuse	2003
Larry Brown	Kansas	1986
Steve Fisher	Michigan	1995
Joe B. Hall	Kentucky	1978
Don Haskins	UTEP	1992
Jud Heathcote	Michigan State	1978, '86, '92
Bobby Knight	Indiana	1979, '81
Muffet McGraw	Notre Dame*	2001
Al McGuire	Marquette	1972, '73, '76
Rollie Massimino	Villanova	1985
Lute Olsen	Arizona	1995
Adolph Rupp	Kentucky	1972
Dean Smith	North Carolina	1976
John Thompson	Georgetown	1986
Roy Williams	North Carolina	2005
		* Women's Coach

62 2005-06 Dayton Basketball







# **UD ARENA & THE NCAA TOURNAMENT**

# **NCAA GAME-BY-GAME AT UD ARENA**

# **Men's NCAA Tournament Games**

meii s ng	AA TUUTIIAII	iieiil t	iailles					
<u>Date</u>	<u>Team</u>	<u>Score</u>	<u>Team</u>	<u>Score</u>		<u>Region</u>	<u>Round</u>	<u>Att</u>
Mar 7, 1970	Notre Dame	112	Ohio	82		Midwest	First	13,458
Mar 7, 1970	Jacksonville	109	Westem Kentucky	96		Mideast	First	13,458
Mar 16, 1972	Florida State	70	Minnesota	56		Mideast	Reg Semi	13,458
Mar 16, 1972	Kentucky	85	Marquette	69		Mideast	Reg Semi	13,458
Mar 18, 1972	Florida State	73	Kentucky	54		Mideast	Reg Final	13,458
Mar 18, 1972	Minnesota	77	Marquette	72		Mideast	Reg Consol	13,458
Mar 10, 1973	Marquette	77	Miami/Ohio	62		Mideast	First	13,458
Mar 10, 1973	Austin Peay	77	Jacksonville	75		Mideast	First	13,458
Mar 20, 1975	Kentucky	90	Central Michigan	73		Mideast	Reg Semi	13,458
Mar 20, 1975	Indiana	81	Oregon State	71		Mideast	Reg Semi	13,458
Mar 22, 1975	Kentucky	92	Indiana	90		Mideast	Reg Final	13,458
Mar 22, 1975	Central Michigan	88	Oregon State	87		Mideast	Reg Consol	13,458
Mar 13, 1976	Alabama	79	North Carolina	64		Mideast	First	13,458
Mar 13, 1976	Marquette	79	Western Kentucky	60		Mideast	First	13,458
Mar 16, 1978	Kentucky	91	Miami/Ohio	69		Mideast	Reg Semi	13,458
Mar 16, 1978	Michigan State	90	Western Kentucky	69		Mideast	Reg Semi	13,458
Mar 18, 1978	Kentucky	52	Michigan State	49		Mideast	Reg Final	13,458
Mar 12, 1981	Saint Joseph's	59	Creighton	57		Mideast	First	13,252
Mar 12, 1981	Maryland	81	TennChattanooga	69		Mideast	First	13,252
Mar 13, 1981	Saint Joseph's	49	DePaul	48		Mideast	Second	13,157
Mar 13, 1981	Indiana	99	Maryland	64		Mideast	Second	13,157
Mar 15, 1983	Robert Morris	64	Georgia Southern	54		Mideast	Play-In	7,641
Mar 15, 1983	Alcom State	8 1	Xavier	75		Midwest	Play-In	7,641
Mar 13, 1984	Morehead State	70	North Carolina A&T			Mideast	Play-In	7,465
Mar 13, 1984	Alcom State	79	Houston Baptist	60		Midwest	Play-In	7,465
Mar 15, 1985	Michigan	59	Fairleigh Dickinsor			Southeast	First	13,260
Mar 15, 1985	Villanova	51	Dayton	49		Southeast	First	13,260
Mar 15, 1985	Maryland	69	Miami/Ohio	68	ot		First	13,260
Mar 15, 1985	Navy	78	Louisiana State	55		Southeast	First	13,260
Mar 17, 1985	Villanova	59	Michigan	55		Southeast	Second	13,260
Mar 17, 1985	Maryland	64	Navy	59		Southeast	Second	13,260
Mar 13, 1986	Kansas	71	North Carolina A&T			Midwest	First	13,260
Mar 13, 1986	Temple	61	Jacksonville	50	ot		First	13,260
Mar 13, 1986	Georgetown	7 0	Texas Tech	64		Midwest	First	13,260
Mar 13, 1986	Michigan State	72	Washington	70		Midwest	First	13,260
Mar 15, 1986	Kansas	65	Temple	43		Midwest	Second	13,260
Mar 15, 1986	Michigan State	80	Georgetown	68		Midwest	Second	13,260
Mar 15, 1991	St. John's	75	Northern Illinois	68		Midwest	First	13,055
Mar 15, 1991	Texas	73	St. Peter's	65		Midwest	First	13,055
Mar 15, 1991	Ohio State	97	Towson State	86		Midwest	First	13,055
Mar 15, 1991	Georgia Tech	87	DePaul	70		Midwest	First	13,055
Mar 17, 1991	Ohio State	65	Georgia Tech	61		Midwest	Second	13,055
Mar 17, 1991	St. John's	84	Texas	76		Midwest	Second	13,055
Mar 20, 1992	Cincinnati	85	Delaware	47		Midwest	First	13,007

<u>Date</u>	<u>Team</u>	<u>Score</u>	<u>Team</u>	<u>Score</u>	<u>Region</u>	Round	<u>Att</u>
Mar 20, 1992	Michigan State	6 1	SW Missouri State	54	Midwest	First	13,007
Mar 20, 1992	Kansas	100	Howard	67	Midwest	First	13,007
Mar 20, 1992	Texas-El Paso	55	Evansville	50	Midwest	First	13,007
Mar 22, 1992	Cincinnati	77	Michigan State	65	Midwest	Second	13,007
Mar 22, 1992	Texas-El Paso	66	Kansas	60	Midwest	Second	13,007
Mar 16, 1995	Miami/Ohio	71	Arizona	62	Midwest	First	13,045
Mar 16, 1995	Virginia	96	Nicholls State	72	Midwest	First	13,045
Mar 16, 1995	Kansas	82	Colgate	68	Midwest	First	13,045
Mar 16, 1995	Western Kentucky	82	Michigan	76	ot Midwest	First	13,045
Mar 18, 1995	Virginia	60	Miami/Ohio	54	ot Midwest	Second	13,045
Mar 18, 1995	Kansas	75	Western Kentucky	70	Midwest	Second	13,045
Mar 13, 2001	Northwestern St.	71	Winthrop	67	Midwest	Opening	6,813
Mar 16, 2001	Illinois	96	Northwesten St.	54	Midwest	First	13,009
Mar 16, 2001	Charlotte	70	Tennessee	63	Midwest	First	13,009
Mar 16, 2001	Kansas	99	Cal State Northidge	e 75	Midwest	First	13,133
Mar 16, 2001	Syracuse	79	Hawai'i	69	Midwest	First	13,133
Mar 18, 2001	Kansas	87	Syracuse	58	Midwest	Second	13,159
Mar 18, 2001	Illinois	79	Charlotte	61	Midwest	Second	13,159
Mar 12, 2002	Siena	81	Alcom State	77	East	Opening	8,681
Mar 18, 2003	UNC Asheville	92	Texas Southern	84	ot South	Opening	7,711
Mar 16, 2004	Florida A & M	72	Lehigh	57	St. Louis	Opening	7,808
Mar. 15, 2005	Oakland	79	Alabama A&M	69	Syracus	e Opening	8,254

# **Women's NCAA Tournament Games**

Mar 21, 1998	North Carolina St.	55	Old Dominion	5 4	East	Reg Semi	7,243
Mar 21, 1998	Connecticut	74	Arizona	57	East	Reg Semi	7,243
Mar 23, 1998	North Carolina St.	60	Connecticut	52	East	Reg Final	7,220
Mar 28, 2003	Connecticut	70	Boston College	49	East	Reg Semi	9,552
Mar 28, 2003	Purdue	66	Notre Dame	47	East	Reg Semi	9,552
Apr 1, 2003	Connecticut	73	Purdue	64	East	Reg Final	8,503

### Key

Reg Semi - Regional Semifinal Reg Final - Regional Final Reg Consol - Regional Consolation Game

# **ATTENDANCE SUMMARY**

Total (Men & Women, All Rounds)	11,637	75	872,760
All Women's NCAA Tournament Games	8,219	8	49,313
Men's Non-Opening/Play-In Round Games	13,228	57	753,968
Men's Opening Round/Play-In Games	7,720	9	69,479
All Men's NCAA Tournament Games	12,476	66	815,193
Category	<u>Avg.</u>	<u>Games</u>	<u>Tota</u>



In March of 2001, ESPN.com reporter Andy Katz wrote that the NCAA was "right by placing [the NCAA Tournament Opening Round Game] in Dayton. These fans are hoop junkies, even if the Flyers aren't on the floor." The following year, ESPN personality Mike Tirico added "There's no better basketball town in this country than Dayton, Ohio."



2005-06 Dayton Basketball

63

# •

# Keeping You in the Game

Team
Physicians
for
University
of Dayton



Tim Quinn, MD





Sean Convery, MD



Dusty Rhodes, DO




Recognized as the area's first choice for sports injury care. Programs and services offered include:


- Sports Medicine physicians
- Athletic training
- Physical therapy
- Sports Advantage Program
- Golf Advantage Program
- Outreach activities



The Sports Medicine Center 6601 Centerville Business Parkway, just off Clyo Road in Centerville.



Call Miami Valley Hospital's Sports Medicine Center at 208-2111





# **THE OPPONENTS**



# Akron Zips



Friday, November 18, 2005 · UD Arena - Dayton, Ohio - 5:30 p.m. ET.

# **School Information**

Location Akron, Ohio	2004-05 Record 3-25
Enrollment	Conference Record (Finish) 3-13 (Sixth, East)
Colors Blue & Gold	Postseason None
Conference Mid-American (East Division)	Series with Flyers Dayton leads 4-1
Arena James A Rhodes Arena (5,500)	Letterwinners Returning/Lost
	Starters Returning/Lost

# **Head Coach Kelly Kennedy**

Alma Mater	Case Western Reserve (1993)	Assistant Coach .	Carol Dugar
Record at Akron	12-72 (three years)	Assistant Coach .	Geoff Lanie
Career Record	12-72 (three years)	Assistant Coach .	Susan Blause

# **Media Relations**

WBB Contact	Melanie Schneider	Office Phone	(330) 972-6584
Cell Phone	(330) 760-0711	Office Fax	(330) 374-8844
Email	mschnei@uakron.edu	Press Row	(330) 374-8771

# **WWW.GOZIPS.COM**

# Chicago State Cougars

Monday, November 21 · Jacoby D. Dickens Center - Chicago, III. - 8:00 p.m. ET

# **School Information**

Location	Chicago, III.	2004-05 Record	13-15
Enrollment	7,400	Conference Record (Finish)	8-8 (Fifth)
Colors	Green & White	Postseason	None
Conference	Mid-Continent	Series with Flyers Chica	go State leads 1-0
Arena Jacoby D. Dio	ckens Center (2,500)	Letterwinners Returning/Lost	9/1
		Starters Returning/Lost	5/0

# **Head Coach Angela Jackson**

Alma Mater	Old Dominion (1991)	Assistant Coach .	Gwen Burton
Record at Chicago State	21-35 (two years)	Assistant Coach .	Ericka Haney
Career Record	21-35 (two years)	Assistant Coach .	Tim O'Donnell

# **Media Relations**

WBB Contact	. Oueniana Adams	Office Phone	(773)	995-2217
Cell Phone	. ,	Office Fax	٠,	
Emailqa	adams20@csu.edu	Press Row	(773)	995-3641

# **WWW.CSU.EDU/ATHLETICS**

# **Charlotte 49ers**

Friday, February 3 · UD Arena - Dayton, Ohio - 7:00 p.m. ET

# **School Information**

Location	Charlotte, NC	2004-05 Record	22-9
Enrollment	20,772	Conference Record (Finish)	9-5 (Fifth, C-USA)
Colors	Green & White	Postseason	WNIT First Round
Conference	Atlantic 10	Series with Flyers	First Meeting
Arena	Halton Arena (9,105)	Letterwinners Returning/Lost	9/2
		Starters Returning/Lost	4/1

### **Head Coach Amanda Butler**

Alma Mater	Florida (1995)	Assistant Coach	Janna Magette
Record at Charlotte	First Year	Assistant Coach	Brenda Mock Kirkpatrick
Career Record	First Year	Assistant Coach	David Lowery

## **Media Relations**

WBB Contact	Brent Stastny	Office Phone	(704)	687-6313
Cell Phone	(980) 253-4946	Office Fax	(704)	687-4918
Email	bmstastn@email.uncc.edu	Press Row	(704)	687-4999

# **WWW.CHARLOTTE49ERS.COM**

# Cincinnati Bearcats

Thursday, December 22  $\cdot$  UD Arena - Dayton, Ohio - 5:00 p.m. ET

# **School Information**

Location	Cincinnati, Ohio	2004-05 Record	9-19
Enrollment	34,000	Conference Record (Finish) 4-10 (	T-10th, C-USA)
Colors	Red & Black	Postseason	None
Conference	BIG EAST	Series with Flyers	22-19
Arena	Fifth Third Arena (13,176)	Letterwinners Returning/Lost	9/4
	, , ,	Starters Returning/Lost	3/2

### **Head Coach Laurie Pirtle**

Alma Mater	Ohio State (1980)	Assistant Coach	Bret McCormick
Record at Cincinnati	278-275 (19 years)	Assistant Coach	Dawn Hoosier
Career Record	361-291 (23 years)	Assistant Coach	Priscilla Rickenbacker

# **Media Relations**

WBB Contact	Geoff Wiswell	Office Phone	. (513) 556-5191
Cell Phone	(513) 252-3158	Office Fax	(513) 556-0619
Email	Geoff.Wiswell@uc.edu	Press Row	(513) 556-3800

# WWW.UCBEARCATS.COM





# **THE OPPONENTS**

# **Cleveland State Vikings**

Friday, December 9 · UD Arena - Dayton, Ohio - 7:00 p.m. ET

### **School Information**

Location	Cleveland, Ohio	2004-05 Record	4-25
Enrollment	16,362	Conference Record (Finish)	2-14 (Ninth)
Colors	Forest Green & White	Postseason	None
Conference	Horizon League	Series with Flyers	Dayton leads 6-1
Arena (Capacity)	Wolstein Center (8,500)	Letterwinners Returning/Lost	9/5
		Starters Returning / Lost	2/3

### **Head Coach Kate Peterson**

Alma Mater UW-Stevens Point (1991)	Assistant Coach Tom Andres
Record at Cleveland State 16-41 (two years)	Assistant Coach Kyle Rechlicz
Career Record 16-41 (two years)	Assistant Coach Oties Epps

## **Media Relations**

WBB Contact	Alan Ashby	Office Phone	(216) 687-5288
Cell Phone	(216) 798-9362	Office Fax	(216) 523-7257
Email	a.ashby02@csuohio.edu	Press Row	(216) 687-4819

# **WWW.CSUVIKINGS.COM**

# **Fordham** Rams



Sunday, January 29 · Rose Hill Gymnasium - Bronx, N.Y. - 2:00 p.m. ET

# **School Information**

Location Bronx, N.Y.	2004-05 Record 10-21
Enrollment 8,430	Conference Record (Finish) 5-11 (Fourth, East)
Colors Maroon & White	Postseason None
Conference Atlantic 10	Series with Flyers Dayton leads 10-4
Arena (Capacity) Rose Hill Gymnasium (3,200)	Letterwinners Returning/Lost 7/7
	Starters Returning/Lost

### **Head Coach Jim Lewis**

Alma Mater	West Virginia (1968)	Assistant Coach	Sylvia Crawley
Record at Fordham	46-100 (Five Years)	Assistant Coach	Kira Orr
Career Record	247-277 (19 Years)	Assistant Coach	Lara Hanson

# **Media Relations**

WBB Contact	Scott Kwiatkowski	Office Phone	(718) 817-4219
Cell Phone	(914) 262-5440	Office Fax	(718) 817-4244
Email skwiatko	owski@fordham.edu	Press Row	(718) 817-4236

# WWW.FORDHAMSPORTS.COM

67

# **Duquesne** Dukes

Friday, February 3 · UD Arena - Dayton, Ohio - 7:00 p.m. ET Friday, February 24 · UD Arena - Dayton, Ohio - 7:00 p.m. ET

### **School Information**

Location	Pittshurgh Pa	2004-05 Record	10-18
Enrollment		Conference Record (Finish)	
Colors	Red & Blue	Postseason	None
Conference	Atlantic 10	Series with Flyers	Dayton leads 15-8
Arena (Capacity) A.J. P	alumbo Center (6,200)	Letterwinners Returning/Lost .	7/5
		Starters Returning/Lost	4/1

### **Head Coach Dan Durkin**

Alma Mater	Mount St. Mary's (1975)	Assistant Coach	Tanya Garner
Record at Duquesn	e 156-180 (11 years)	Assistant Coach	Mike luzzolino
Career Record	156-180 (11 years)	Assistant Coach	Nikolina Pender

## **Media Relations**

WBB Contact	Brent Stastny	Office Phone	(704) 687-6313
Cell Phone	(980) 253-4946	Office Fax	(704) 687-4918
Email	bmstastn@email.uncc.edu	Press Row	(704) 687-4999

# **WWW.GODUQUESNE.COM**

# George Washington Colonials

Friday, January 6  $\cdot$  Charles E. Smith Center - Washington, DC - 7:00 p.m. ET

# **School Information**

Location Washi	ngton, DC 2004-05 F	Record	23-9
Enrollment	. 20,445 Conference	e Record (Finish) 13-	3 (T-First, West)
Colors Bu	iff & Blue Postseasoi	n NCAA	A Second Round
Conference A	tlantic 10 Series with	Flyers	GW leads 19-0
Arena Charles E. Smith Cente	r (5,000) Letterwinne	ers Returning/Lost	8/5
	Startore Do	sturning/Loct	1/1

### **Head Coach Joe McKeown**

ma Mater	Kent State (1979)	Assistant Coach	Lisa Cermignano
ecord at GW	363-174 (16 years)	Assistant Coach Ta	ajama (Abraham) Ngongba
areer Record	431-154 (19 years)		

# **Media Relations**

WBB Contact	Ian Hofler	Office Phone	(202) 994-9003
Cell Phone	TBA	Office Fax	. (202) 994-2713
Email	ihofler@gwu.edu	Press Row	(202) 994-1776

# **WWW.GWSPORTS.COM**









# La Salle Explorers



Friday, February 10 · Tom Gola Arena - Philadelphia, Pa. - 7:00 p.m. ET

## **School Information**

Location	Dhiladalahia Da	2004-05 Record	12-16
Enrollment	. ,	Conference Record (Finish)	
	-,	,	, ,
Colors		Postseason	
Conference	Atlantic 10	Series with Flyers	La Salle leads 14-8
Arena (Capacity) To	m Gola Arena (4,000)	Letterwinners Returning/Lost .	6/3
		Starters Returning/Lost	2/3

### **Head Coach Tom Lochner**

Alma Mater	Temple (1989)	Assistant Coach	Chrissie Doogan
Record at La Salle	12-16 (One Year)	Assistant Coach	Mimi Riley
Career Record	12-16 (One Year)	Assistant Coach	Stacey Smalls

## **Media Relations**

WBB Contact	Marc Mullen	Office Phone	. (215) 951-1633
Cell Phone	(215) 514-5317	Office Fax	. (215) 951-1694
Email	. mmullen@lasalle.edu	Press Row	(215) 438-5158

# **WWW.GOEXPLORERS.COM**

# Loyola Ramblers



Monday, November 21  $\cdot$  Jacoby D. Dickens Center - Chicago, III. - 8:00 p.m. ET

### **School Information**

Location	Chicago, III.	2004-05 Record	7-21
Enrollment	13,362	Conference Record (Finish)	4-12 (eighth)
Colors	Maroon & Gold	Postseason	None
Conference	Horizon League	Series with Flyers	Dayton leads 10-8
Arena (Capacity) Go	entile Center (5,000)	Letterwinners Returning/Lost .	7/5
		Starters Returning/Lost	3/2

### **Head Coach Shannon Reidy**

Alma Mater Lake Forest Coll	ege (1994)	Assistant Coach	Allison Guth
Record at Loyola	First Year	Assistant Coach	Ashley Luke
Career Record	First Year	Assistant Coach	Rashana Barnes

# **Media Relations**

WBB Contact	Leo Krause	Office Phone	(773)	508-2575
Cell Phone	. (847) 769-7931	Office Fax	(773)	508-3855
Email	lkrause@luc.edu	Press Row	(773)	274-3550

# **WWW.LOYOLARAMBLERS.COM**

# Long Island Blackbirds

Saturday, December 17  $\cdot$  ARW Center - Brooklyn, NY - 2:00 pm ET

### **School Information**

ocation	Brooklyn, NY	2004-05 Record	9-18
nrollment	11,000	Conference Record (Finish)	5-13 (Ninth)
Colors	Black, Sliver and Royal Blue	Postseason	None
Conference	Northeast	Series with Flyers	First Meeting
Arena (Capacity).	ARW Center (2,500)	Letterwinners Returning/Lost	9/3
		Starters Returning/Lost	3/2

# **Head Coach Stephanie Gaitley**

Alma Mater	Villanova (1982)	Assistant Coach	Jennifer Payes
Record at Long Island	35-50 (Three years)	Assistant Coach	Angelika Szumilo
Career Record	. 347-201 (19 years)	Assistant Coach	Sami Allison

### **Media Relations**

WBB Contact	Felicia Johnson	Office Phone	(718) 488-1307
Cell Phone	(917) 273-5212	Office Fax	(718) 488-3202
Email	. Felicia.Johnson@liu.edu	Press Row	. (917) 273-5212

# WWW.LIU.EDU/BLACKBIRDS

# Massachusetts Minutewomen

Tuesday, January 3 · Mullins Center - Amherst, Mass. - 7:00 p.m. ET

# **School Information**

ocation	Amherst, Mass.	2004-05 Record	14-15
	23,137	Conference Record (Finish) 6-	-10 (Third, East)
Colors	Maroon & White	Postseason	None
Conference	Atlantic 10	Series with Flyers	UMass 8-3
Arena	Mullins Center (9,493)	Letterwinners Returning/Lost	10/3
	* * * *	Startore Poturning / Loct	1/1

### **Head Coach Marnie Dacko**

Alma Mater Southern Connecticut State (1978)	Assistant Coach Mary Ciuk
Record at UMass 34-51 (Three years)	Assistant Coach Kia Damon
Career Record	Assistant Coach Jodi Culbertson

# **Media Relations**

WBB Contact Seth Gerard	Office Phone (413) 577-0053
Cell Phone (413) 687-2236	Office Fax (413) 545-1556
Email sgerard@admin.umass.edu	Press Row (413) 545-6139

# **WWW.UMASSATHLETICS.COM**





# **THE OPPONENTS**

# Ohio State Buckeyes



Wednesday, November 30  $\cdot$  Value City Arena - Columbus, Ohio - 7:00 pm ET

### **School Information**

Location	Columbus, Ohio	2004-05 Record	30-5
Enrollment	47,952	Conference Record (Finish)	14-2 (T-First)
Colors	Scarlet & Gray	Postseason NCAA	Regional Semifinals
Conference	Big Ten	Series with Flyers Or	nio State leads 10-3
Arena (Capacity) Va	lue City Arena (19,200)	Letterwinners Returning/Lost .	11/3
		Starters Returning/Lost	4/1

### **Head Coach Jim Foster**

Alma Mater	Temple (1980)	Assistant Coach	Kelley Meury
Record at Ohio State		Assistant Coach	Tamika Williams
Career Record	577-250 (27 years)	Assistant Coach	Debbie Black

### **Media Relations**

WBB Contact	Pat Kindig	Office Phone	(614) 292-3577
Cell Phone	. (614) 216-0540	Office Fax	(614) 292-8547
Email	. kindig.3@osu.edu	Press Row	(614) 688-5330

# **WWW.OSUBUCKEYES.COM**

# Richmond Spiders

Sunday, January 15 · UD Arena - Dayton, Ohio - 2:00 p.m. ET

# **School Information**

Location	Richmond, Va.	2004-05 Record	23-8
Enrollment	2,950	Conference Record (Finish)	12-4 (Third, West)
Colors	Red & Blue	Postseason	NCAA First Round
Conference	Atlantic 10	Series with Flyers	Richmond leads 6-2
Arena (Capacity) Rot	oins Center (9,071)	Letterwinners Returning/Los	st 11/1
		Starters Returning/Lost	4/1

### **Head Coach Michael Shafer**

Alma Mater	William & Mary (1994)	Assistant Coach	Chris Carroll
Record at Richmond	First Year	<b>Assistant Coach</b>	Ginny Doyle
Career Record	First Year	Assistant Coach	Candice Jackson

# **Media Relations**

05-2107\_gut

WBB Contact	Shea Seagle	Office Phone	(804)	287-6312
Cell Phone	(804) 214-0031	Office Fax	(804)	289-8820
Email sa	seagle@richmond.edu	Press Row	(804)	289-8806

# **WWW.RICHMONDSPIDERS.COM**

# Rhode Island Rams

Friday, January 27 · UD Arena - Dayton, Ohio - 7:00 p.m. ET

### **School Information**

Location	Kingston, R.I.	2004-05 Record	8-20
Enrollment	14,264	Conference Record (Finish)	6-10 (T-Third, East)
Colors Keaney E	Blue, Dark Blue & White	Postseason	None
Conference	Atlantic 10	Series with Flyers	Dayton leads 9-4
Arena (Capacity)	Ryan Center (7,571)	Letterwinners Returning/Lost	7/4
		Starters Returning/Lost	2/3

### **Head Coach Tom Garrick**

Alma Mater	Rhode Island (1989)	Assistant Coach	Ervin Monier
Record at Rhode Island	8-20 (One Year)	Assistant Coach	Desma Thomas
Career Record	8-20 (One Year)	Assistant Coach	Denise King

# **Media Relations**

WBB Contact	Kelly Carter	Office Phone	(401) 874-5356
Cell Phone	(512) 618-9040	Office Fax	(401) 874-5354
Email	kellycarter@uri.edi	Press Row	(401) 874-5359

# **WWW.GORHODY.COM**

# St. Bonaventure Bonnies

Sunday, February 5 · UD Arena - Dayton, Ohio - 2:00 p.m. ET A-10 Television

# **School Information**

Location	St. Bonaventure, NY	2004-05 Record	9-19
Enrollment	2,200	Conference Record (Finish) 4-	12 (T-Fifth, East)
Colors	Brown & White	Postseason	None
Conference	Atlantic 10	Series with Flyers Day	ton leads 34-15
Arena (Capacity)	Reilly Center (5,780)	Letterwinners Returning/Lost	8/3
		Starters Returning / Lost	3/2

### **Head Coach Jim Crowley**

lma Mater	Keuka (1993)	Assistant Coach	Courtney Mattingly
ecord at SBU	44-96 (Five Years)	Assistant Coach	Jesse Fleming
areer Record	83-134 (Eight Years)		

# **Media Relations**

WBB Contact	Pat Pierson	Office Phone	(716) 375-2575
Cell Phone	(716) 640-4496	Office Fax	(716) 375-2383
Email	ppierson@sbu.edu	Press Row	(716) 375-2661

# **WWW.GOBONNIES.COM**











# **THE OPPONENTS**



# Saint Joseph's Hawks

Sunday, February 12 · Alumni Fieldhouse - Philadelphia, Pa. - 2:00 p.m. ET

## **School Information**

Location Philadelphia, Pa.	2004-05 Record 7-23
Enrollment 4,250	Conference Record (Finish) 4-12 (Fifth, East)
Colors Crimson & Gray	Postseason None
Conference Atlantic 10	Series with Flyers SJU leads 9-5
Arena (Capacity) . SJU Alumni Fieldhouse (3,200)	Last Meeting Dayton 78-70 (1/9/05
	Philadelphia, Pa.)
	Letterwinners Returning/Lost 10/2
	Starters Returning/Lost 5/0
Head Coach Cindy Griffin	,
Alma Mater Saint Joseph's (1991)	Assistant CoachLynn Milligar

Assistant Coach

Assistant Coach

. 72-53 (Four Years)

...... 120-86 (Seven Years)

# **Media Relations**

Record at SJU .....

Career Record ......

WBB Contact	Jack Jumper	Office Phone	(610) 660-3389
Cell Phone	(610) 636-3701	Office Fax	(610) 660-1724
Email	jjumper@sju.edu	Press Row	(610) 2599

# **WWW.SJUHAWKS.COM**

# Temple Owls



Sunday, February 19 · UD Arena - Dayton, Ohio - 2:00 p.m. ET

### **School Information**

Location	Philadelphia, Pa.	2004-05 Record	28-4
Enrollment	33,000	Conference Record (Finish).	16-0 (Champion)
Colors	Cherry & White	Postseason	NCAA Second Round
Conference	Atlantic 10	Series with Flyers	Dayton leads 8-3
Arena (Capacity)	Liacouras Center	Letterwinners Returning/Lost	10/4
		Starters Returning/Lost	3/2

### **Head Coach Dawn Staley**

Alma Mater	Virginia (1992)	Assistant Coach	Lisa Boyer
Record at Temple	81-41 (Four Years)	Assistant Coach	Carla McGhee
Career Record	81-41 (Four Years)	Assistant Coach	Ervin Monier

# **Media Relations**

WBB Contact	Aimee Cicero	Office Phone	(215)	204-3850
Cell Phone		Office Fax	. ,	
Email	acicero@temple.edu	Press Row	(215)	204-7445

# WWW.OWLSPORTS.COM

# Saint Louis Billikens

Sunday, January 8  $\cdot$  UD Arena - Dayton, Ohio - 1:00 p.m. ET Friday, February 17  $\cdot$  Savvis Center - Saint Louis, Mo. - 8:00 p.m. ET

### **School Information**

Location	Saint Louis, Mo.	2004-05 Record	4-23
Enrollment	11,422	Conference Record (Finish)	3-11 (xx, C-USA)
Colors	Blue and White	Postseason	None
Conference	Atlantic 10	Series with Flyers	. Dayton leads 10-6
Arena Bauman-Eb	erhardt Center (2,200)	Letterwinners Returning/Lost	10/3
		Starters Returning/Lost	4/1

# **Head Coach Shimmy Gray**

Alma Mater	. Michigan (1994)	Assistant Coach	Marlene Stollings
Record at Saint Louis	First Year	Assistant Coach	Tony Francis
Career Record	First Year	Assistant Coach	Petra Jackson

## **Media Relations**

WBB Contact	Chuck Yahng	Office Phone	(314) 977-3346
Home Phone	(314) 909-1148	Office Fax	(314) 977-7193
Email	yahngc@slu.edu	Press Row	(314) 412-8655

# **WWW.SLUBILLIKENS.COM**

# Tennessee-Martin Skyhawks

Tuesday, December 20 · UD Arena - Dayton, Ohio - 7:00 p.m. ET

### **School Information**

Location	Martin, Tenn.	2004-05 Record	9-19
Enrollment	6,000	Conference Record (Finish)	8-8 (Sixth)
Colors	Blue, Orange & White	Postseason	None
Conference	Ohio Valley	Series with Flyers	. First Meeting
Arena (Capacity) S	Skyhawk Arena (6,700)	Letterwinners Returning/Lost	5/9
	•	Starters Returning/Lost	3/2

### **Head Coach Tara Tansil**

Alma Mater	. UT Martin (1996)	Assistant Coach	Lou DiFeo
Record at UT-Martin	9-19 (One Year)	Assistant Coach	LaNise Rosemond
Career Record	. (9-19 (One Year)		

# **Media Relations**

WBB Contact	Joe Lofaro	Office Phone	(731) 881-7632
Cell Phone	(731) 514-2905	Office Fax	(731) 881-7624
Email	jlofaro@utm.edu	Press Row	(731) 587-7694

# **WWW.UTMSPORTS.COM**





# THE OPPONENTS

# **Wright State Raiders**



Tuesday, December 6 · UD Arena - Dayton, Ohio

#### **School Information**

Location	Fairborn, Ohio
Enrollment	15,446
Colors	Hunter Green & Gold
Conference	Horizon League
Arena (Capacity) Ervin J	. Nutter Center (10,632)

2004-05 Record	19-11
Conference Record (Finish)	11-5 (T-Second)
Postseason	None
Series with Flyers	Dayton leads 27-3
Letterwinners Returning/Lost	9/1
Starters Returing/Lost	4/1

#### **Head Coach Bridgett Williams**

Record at Wright State	. 45-70 (four years)
Career Record	55-116 (five years)
Assistant Coach	Marlene Stollings

Assistant Coach	Nathan Bellman
Assistant Coach	Kevin Williams

#### **Media Relations**

WBB Contact	Matt Zircher	Office Phone	(937) 775-2831
Cell Phone	(937) 492-1796	Office Fax	(937) 775-2818
Email	. mzircher@wright.edu	Press Row	. (937) 775-4687

#### **WWW.WSURAIDERS.COM**

# **Holiday**

Wednesday and Thursday, December 28 & 29

#### **Samford Bulldogs**

Location	Birmingham, Ala.
Arena (Capacity)	Seibert Hall (4,000)
2004-05 Record	13-15
Conference Record (Finish).	6-10 (Seventh)
Head Coach	Mike Morris
Alma Mater	Belhaven (1992)

WBB Contact	Joey Mullins
Cell Phone	(205) 532-3477
Email	jmmulli1@samford.edu
Office Phone	(205) 726-2799
Press Row	(205) 726-2377
Wehsite	www.eamfordenorte.com

#### **Toledo Rockets**

Location Toledo, Ohio	0
Arena (Capacity) John F. Savage Hall (9,000	)
2004-05 Record14-15	ō
Conference Record (Finish) 9-7 (Fourth, West	()
Head Coach Mark Ehler	n
Alma Mater Ohio State (1975	)

WBB Contact	Brian DeBendictis
Cell Phone	(419) 262-4234
Email brian.debene	edictis@utoledo.edu
Office Phone	(419) 530-4919
Press Row	. (419) 530-2027
Website	www.utrockets.com

#### **Tulane Green Wave**

Location	New Orleans, La.
Arena (Capacity) Fog	elman Arena (3,600)
2004-05 Record	11-16
Conference Record (Finish).	3-11 (T-12th)
Head Coach	Lisa Stockton
Alma Mater	Wake Forest (1986)

71

WBB Contact Heather He	enning	
Cell Phone		899-3533
Email	hhenning	@tulane.edu
Office Phone	(504)	865-5506
Press Row	(504)	862-8122
Websitew	ww.TulaneGree	nWave.com

# **Xavier** Musketeers

Thursday, January 19 · UD Arena - Dayton, Ohio - 7:00 p.m. ET Sunday, February 26 · Cintas Center - Cincinnati, Ohio - 2:00 p.m. ET

#### **School Information**

Location	Cincinnati, Ohio
Enrollment	6,600
Colors	. Navy Blue, Gray & White
Conference	Atlantic 10
Arena (Capacity)	Cintas Center (10,250)

2004-05 Record	22-10
Conference Record (Finish) 13	
Postseason	WNIT Quarterfinals
Series with Flyers	Dayton leads 28-19
Letterwinners Returning/Lost .	6/5
Starters Returning/Lost	4/1

#### **Head Coach Kevin McGuff**

Alma Mater	Saint Joseph's (Ind.) (1992)
Record at Xavier	59-33 (Three Years)
Career Record	59-33 (Three Years)

Assistant Coach	Mike Bradbur
Assistant Coach	Kristin Cole
Assistant Coach	Amber Stocks-Whitford

#### **Media Relations**

WBB Contact	Pat McKenna
Cell Phone	(513) 503-4863
Email	. mckennap@xavier.edu

Office Phone	(513) 745-2058
Office Fax	(513) 745-2825
Press Row	(513) 745-3929

#### **WWW.GOXAVIER.COM**

# 2006 Atlantic 10 Women's Basketba

Friday - Monday, March 3-6 · Alumni Memorial Fieldhouse - Philadelphia, Pa. HOST: Saint Joseph's University

#### **OPENING ROUND-Friday, March 3** Session 1 Game 1 12:00pm

Game 2 2:00pm3 Game 3 4:00pm\* Game 4 6:00pm\*

#### QUARTERFINAL ROUND-Saturday, March 4 Session 2 Game 5 12:00pm

Game 6 2:00pm\* Game 7 4:00pm\* Game 8 6:00pm\*

#### **SEMIFINAL ROUND-Sunday, March 5**

Session 3 Game 9 2:00pm Atlantic 10 Network Game 10 4:00pm\* Atlantic 10 Network

#### CHAMPIONSHIP-Monday, March 6

Session 4 Game 11 5:00pm ESPN2

#### WWW.ATLANTIC10.ORG





# **ATLANTIC 10 CONFERENCE**



On March 2, 1975, the idea of what is now the Atlantic 10 Conference was conceived. What started as an eight-school, men's basketball-only affiliation has grown into a 14-university, 21-sport league that is universally hailed as one of the best conferences in the country.

That growth and prominence is a direct result of the ideals and commitments of the member institutions of the Atlantic 10. The University of Dayton, Duquesne University, Fordham University, The George Washington University, La Salle University, University of Massachusetts, University of Rhode

Island, University of Richmond, St. Bonaventure University, Saint Joseph's University, Temple University, and Xavier University have formed the foundation of the Atlantic 10 - a foundation which is further strengthened this season with the additions of the University of North Carolina at Charlotte and Saint Louis University.

In 2005-06, the Atlantic 10 Conference celebrates it's 30th anniversary season. Although anniversaries are a good time to reflect, this anniversary is a celebration of the future as much as the past. "It is with pride that we look back at our accomplishments and see how far this league has truly come," says A-10 commissioner Linda Bruno, who begins her 12th season at the helm of the league - the longest tenure of any commissioner in the Conference's history. "More importantly. however, the additions of Charlotte and Saint Louis ensure that the future is brighter than it has ever been. We are adding two members who will greatly enhance the national profile of all our sports and expose our programs to two new markets in which our universities actively recruit. The A-10 has never been as strong as it is now."

The Atlantic 10 Conference, which spans eight states and the District of Columbia with a total population of almost 73 million people, will crown champions in 21 sports this season: baseball, men's and women's basketball, men's and women's cross country, field hockey, men's golf, women's lacrosse, men's and women's indoor and outdoor track & field, women's rowing, men's and women's soccer, softball, men's and women's swimming & diving. men's and women's tennis, and women's volleyball.

The genesis of this tradition of success can be traced to March 2, 1975, when eight university representatives met in Harrisburg, PA, to discuss the formation of a new collegiate basketball association. A similar meeting was also held on May 23 of that year, with the final formation of the Eastern Collegiate Basketball League announced on August 13, 1975. The NCAA granted allied affiliation status upon the ECBL on October 15, 1975, and granted the league an automatic berth to the NCAA Tournament on June 17, 1976.

The ECBL began operation at the start of the 1976-77 season with Duquesne, George Washington, Massachusetts. Penn State. Pittsburgh. Rutgers. Villanova. and West Virginia as its charter members. Several changes happened quickly in the ECBL, the first coming in 1977-78 when the league changed its name to the Eastern Athletic Association - better known as the Eastern 8 - to reflect its changing mission. That year, the Eastern 8 became more than a basketball league as the men's sports of baseball, cross country, golf, swimming, and tennis were added to the championship schedule.

72





Atlantic 10 Conference 230 South Broad Street **Suite 1700** Philadelphia, PA 19102 (215) 545-6678 Fax: (215) 545-3342 w.atlantic10.org

Linda	Bruno	
Commissioner		
Associate Comm		Linda Bruno
		Steve Hurlbut
Assistant Comm		Mitchell Kendall
	issioner/Compliance	
Assistant Commi	issioner/Corporate Sp	Jackie Campbell consorships
	issioner/Public Relati	Jeff Long
		Ray Cella
Director of Cham		Celene McGowan
	or of Communications	
	or of Communications	Stephen Haug
		AnnMarie Person
ASSISTANT DIrecto	or of Sponsorships	Karl Mawhinney
	elevision Operations	Dan Williams
Assistant to the 0	Commissioner	
Finance Assistar		Charisse Davidson
		Marybeth Chartier
Compliance Assi		Jamie Braunwarth
	len's Basketball Offici	
Coordinator of W	omen's Basketball/F	Jim Satalin ield Hockey Officials
Assignar of Softh	pall/Soccer Officials	Marie Koch
		Nick Cinquanto
Assignor of Volle		Bill Stevens
Assignor of Base	eball Officials	
Receptionist		Nick Zibelli
		Ginette Gilbert
Championships I		TBA
Marketing Intern		





The next major change came in 1981 when the office of the commissioner was instituted. Leland Byrd, who had served as president and executive director of the league since its inception, as well as athletic director at West Virginia, was named the Conference's first commissioner and established the commissioner's office in Pittsburgh. Byrd guided the Eastern 8 through several membership changes as Rhode Island, St. Bonaventure, Saint Joseph's, and Temple replaced Pittsburgh and Villanova.


After membership stabilized, the Eastern 8 transformed into the Atlantic 10 Conference with Byrd orchestrating the drive to make the league more broad-based as the women's sports of basketball, gymnastics, softball, tennis, and volleyball were added to the championship

In May 1984, Byrd resigned as commissioner and was replaced by Charlie Theokas, who remained at the Atlantic 10 for 15 and a half months, bringing the league to national consciousness with his "Think Atlantic 10" campaign. On December 31, 1985, Theokas resigned to accept the athletic director's position at Temple and was replaced by Ron Bertovich, who officially assumed the commissioner's position in May 1986 after serving as interim commissioner following Theokas' departure. In eight years as commissioner. Bertovich expanded the Conference staff to better meet the growing needs of the membership and established the Atlantic 10 Television Network, which has developed into a major regional outlet and has won three Emmy Awards. In addition, he oversaw further membership changes as Xavier was added to the league while Penn State. Rutgers, and West Virginia departed. Furthermore, he continued the league's emphasis on broad-based programs as the Atlantic 10 expanded its championship list with the additions of women's cross country, field hockey, men's and women's soccer, women's swimming & diving, and men's and women's indoor track & field, as well as the reinstitution of men's swimming &

On April 13, 1994, Bertovich resigned his position to accept the job of vice president and general manager of Empire Sports Network in Buffalo. On June 14, 1994, Linda Bruno was officially introduced as the Atlantic 10's fourth commissioner. As commissioner, Bruno has strengthened the Atlantic 10's membership with the additions of Charlotte, Dayton, Fordham, La Salle, Richmond, and Saint Louis. She also negotiated television deals with ESPN and was among the first to sign a contract with College Sports Television, which provides greater exposure for the Atlantic 10's athletic programs. Under her leadership, the Atlantic 10 has increased its championship schedule to 21 sports with the additions of women's rowing, men's and women's outdoor track & field, and women's lacrosse. In 1997, Bruno also spearheaded the league's entrance into Division I football with the formation of the Atlantic 10 Football Conference, which has won three national titles in its eight-year existence. In addition, in an effort to recognize the athletic and academic achievements of all student-athletes, Bruno instituted the Commissioner's Honor Roll, which cites every Atlantic 10 student-athlete with a 3.5 gpa or better.









# ALL-TIME ROSTER



<u>Years</u> 1981-85	<u>Player</u> Leah Alba	<u>Ht</u> 5-6	<u>Hometown</u> Manistee, MI	<u>Years</u> 1989-93	<u>Player</u>	<u>Ht</u> 5-11	Hometown	<u>Years</u> 1970-74	<u>Player</u>	<u>Ht</u> 5-1	Hometown
2002-03	Nastassia Alcius	5-6	Lexington, KY	1999-93	Nikki Harris Heather Haselman	6-1	Chillicothe, OH Kalida, OH	1970-74	Patty Palcic Pam Palmer	5-5	Gowanda, NY Springfield, OH
2002-03	Sarah Allen	5-6 6-0	Cincinnati, OH	1999-03	Lawana Henderson	6-1 5-1	Dayton, OH	1980-84	Pati Painter Pat Penders	5-5 5-7	Pleasantville, NY
1980-81	Yvonne Anderson	5-10	Columbus, OH	1987-89	Rochelle Henderson	5-9	Somerset, KY	1995-99	Anitra Perry	6-1	Columbus, OH
2004-06	Ashley Armstrong	5-9	Beloit, OH	1981-82	Tara Hessert			2003-06	Amber Peterink	6-1	Kendallville, IN
1989-93	Julie Arnold	6-2	Middletown, OH	1996-00	Christi Hester	5-9	Louisville, KY	1980-84	Laurie Plank	5-11	Sidney, OH
			,	1990-94	Natalie Hill	5-8	Chillicothe, OH	1985-89	Tobette Pleasant	5-10	Dayton, OH
1991-93	Melissa Banjoff	5-7	Avon Lake, OH	2000-02	Kristy Hineline	6-1	Toronto, Ontario	1990-92	Shannon Potee	6-3	Mason, OH
1974-78	Joy Barnett	6-0	Bellbrook, OH	1968-69	Liz Hoffman						,
1977-78	Pat Barnhorst			1977-81	Pat Hoffman	5-8	Sparta, NJ	1990-94	Bonnie Quellhorst	6-5	Minster, OH
1976-77	Dorry Barr	5-10	Silver Springs, MD	1973-76	Mary Lou Holder	5-9	Dayton, OH				
1987-90	Teri Basye	5-10	Hamilton, OH	2004-05	Brittany Holterman	5-11	Racine, WI	1978-81	Kim Ramsey	5-9	Springfield, OH
1977-80	Journey Beard	5-11	Convoy, OH					2004-06	Terri Ramsey	5-5	Tacoma, WA
1973-74	Sharon Beigel		Dayton, OH	1969-70	Arnelle Jackson			1986-90	Tammy Rasey	5-7	Antwerp, OH
1968-69	Kathy Bergman			1972-76	Gail Jacobsen		Bergenfield, NJ	2005-06	Marie Rosche	6-2	Rockville, MD
1995-96	Lisa Blackwell	5-4	Lanham, MD	1975-78	Kathy Janosco	5-5	Pittsburgh, PA	1990-94	Nychola Richardson	5-11	Columbus, OH
1970-72	Gayle Blevins		Dayton, OH	1996-00	Janette Jaques	6-2	Lafayette, IN	1996-98	Jennelle Ristau	6-1	Kimberly, WI
1985-86	Andy Brown	5-8	Delaware, OH	1979-80	Marlene Jarzynka	5-10	Baden, PA	1991-95	Janice Roberts	5-10	Wyoming, MI
1968-69	Emily Bruns		Curanthanana DA	1978-80	Julie Johnson	5-8	Kettering, OH	2003-04	Amber Robinson	5-6	North Canton, OH
1973-74 1972-76	Barbara Buckley Betty Burke	 5-8	Swarthmore, PA Erie, PA	1994-97 1973-77	Kara Johnson Sandy Johnson	6-0 5-5	Grandville, MI Dayton, OH	1998-99 1995-96	Nikki Roush Courtney Ruffing	5-4 5-8	Delaware, OH Rochester, MI
1972-76	Donna Burks	5-0 5-11	Cincinnati, OH	1975-77	Janet Jones	5-5 5-7	Barbourville, KY	1993-96	Ann Ryder	5-6	Dayton, OH
2001-05	Leslie Burns	6-1	Cincinnati, OH	1999-01	Victoria Jones	5-3	Dayton, OH	1330-33	Aminydei	3-0	Dayton, On
2003-05	Katie Butler	6-1	Findlay, OH	1975-76	Corliss Jordan			1998-99	Helena Safarikova	6-4	Prague, Czech Rep.
1982-86	Mary Byers	5-6	Midland, MI	101010	oomoo yoraan			1989-93	Shari Sauder	5-6	Brown City, MI
	, _,		, , , , , , , , , , , , , , , , , , , ,	1993-96	Amber Kaiser	6-2	Lenexa, KA	1972-73	Maureen Saunders		
1981-85	Lori Cahill	5-8	Gahanna, OH	2002-03	Julie Kafun	6-0	Akron, OH	1980-84	Julie Schaefer	6-1	Kettering, OH
1984-85	Shari Campbell	5-10	East Setauket, NY	1974-76	Deirdre Kane	5-8	Somerdale, NJ	1976-79	Cindy Schaeffer	5-5	Dayton, OH
2002-06	Angela Cape	6-3	Warren, OH	1969-70	Cathy Keegan			1998-03	Sarah Schloss	6-0	Cincinnati, OH
1997-98	Queesha Clark	5-6	East St. Louis, IL	1976-77	Maureen Kirby	5-7	South Euclid, OH	1977-79	Donna Schwartz		
2004-06	Karah Cloxton	5-8	Winfield, WV	1982-86	Rhonda Klette	5-8	Edgewood, KY	1985-86	Ann Sera	5-7	Waterford, MI
1968-69	Ellen Collins			1970-71	Gail Kochan			1970-71	Nancy Shearer		
1968-70	Sue Collins			1962-66	Kathy Koogler		Belmont, OH	1993-97	Emily Sinke	5-9	St. John's, MI
1968-69	Mo Concannon			1984-88	Michele Kruty	6-2	Manistee, MI	1996-00	Crystal Smith	5-7	Columbus, OH
1977-78	Mary Condit			1993-97	Amy Kumle	5-11	Springboro, OH	1992-96	Steph Smith	6-3	Newport, PA
1969-73	Carol Condon		Birmingham, MI	4077.04	0	F 44	Miller Oite OII	1987-91	Eileen Stein	5-10	Sharonville, OH
1970-72	Sue Condy		I allidavahour DA	1977-81	Carol Lammers	5-11	Miller City, OH	1993-94	Latonia Stiner	6-0	East Cleveland, OH
1994-98 1971-74	Tiffany Conley Thelma Cromartie	5-7	Hollidaysburg, PA Dayton, OH	1969-70 1969-73	Peg Larkin Sue Larkin		Bricktown, NJ	1977-81 2003-06	Tammy Stritenberger Jennifer Strong	5-5 6-1	Dayton, OH Warrensville, OH
1977-80	Beverly Crusoe	5-11	Dayton, OH	1975-76	Debbie Laubert		DIICKLOWII, NJ	1992-96	Jessica Stuart	5-10	Pensacola, FL
1975-76	Jayne Culloo			1973-77	Pat Lockwood	6-2	South Amboy, NJ	1999-04	Cyndi Stull	6-1	Centerville, OH
1981-85	Sharon Curd	5-9	Columbus, OH	1997-98	Heidi Lonnberg	5-11	Espoo, Finland	1999-03	Marnina Sullivan	5-7	Detroit, MI
			,	2004-06	Kiki Lund	5-11	Aarhus, Denmark				,
1980-81	Tonya Davis	5-4	Columbus, OH					1969-71	Jeanne Tayloe		
1995-99	Kizzy Dawson	5-9	Indianapolis, IN	1981-82	Lori Magee	5-7	Sea Isle City, NJ	2005-06	Jennifer Tisza	6-3	Port Clinton, OH
1968-71	Janet Deters			1998-02	Alena Martens	5-10	Woodbury, MN	1998-99	Niceta Trevathan	5-10	Indianapolis, IN
2003-06	Lyndsey DeWitt	5-8	Upper Sandusky, OH	1976-77	Kathy Mason	5-6	Erie, PA	1969-70	Ginny Thorne		
1984-86	Cheryl Dickerson	6-0	Witchita, KA	1993-97	Steph Mathu	5-9	Green Bay, WI	1975-76	Kelly Tsocaris		
1972-73	Patti Dieden		Wilmette, IL	1976-77	Karen Mays	5-9	Dayton, OH				
1968-69	Pam Diehl			1977-81	Mary McDonald	5-11	Kettering, OH	1976-77	Cathy Wack	5-10	Bethesda, MD
1974-77	Cindy DiGregory	5-5	Ft. Wayne, IN	1998-02	Shannon McFadden	5-6	Bryn Mawr, PA	1997-98	Keeoma Wardford	5-11	Beaverton, OR
1999-03	Chrissy Donovan	5-10	Cincinnati, OH	1974-76	Jo McGuire	5-7	Dayton, OH	1989-93	Janie Weckesser	5-6	Dayton, OH
1968-70	Pat Doubet			1997-01	RaeLynn McIntosh	6-3	New Albany, IN	1983-87	Monica West	6-1	Xenia, OH
1993-95	Katina Edmonds	5-7	Elton IVV	1969-70 1989-93	Meg McManus	6-1	Poloidh NC	2001-05 1986-87	Emily Williams	5-10 5-5	Beavercreek, OH
1993-95	Shiela Evans	6-0	Elton, KY Lancaster, WI	1986-90	Jennifer Meineke Annette Melvin	5-10	Raleigh, NC Schweinfurt, FRG	1981-82	Lisa Williams Debbie Wilson	5-8	Jefferson Twp., OH LaVale, MD
1307-03	Siliela Evalis	0-0	Lancaster, wi	1976-80	Ann Meyers	6-1	Dayton, OH	2000-02	Mandy Winner	6-2	Ft. Loramie, OH
1977-78	Marisue Findley				4 Becky Miller	6-0	Scottsdale, Az.	2004-06	Cara Wright	6-0	West Chester, OH
1986-90	Cindy Frericks	5-9	Kettering, OH	1972-75	Carol Miller	5-6	Dayton, OH				,
	,		,,,,,,,,,,,,,,,,,,,,,,,,,,,,,,,,,,,,,,,	1993-97	Renee Miller	5-5	Napoleon, OH	1982-86	Theresa Yingling	6-5	Centerville, OH
1986-90	Teri Gaerke	5-11	Rockford, OH	1999-04	Stefanie Miller	5-5	Beavercreek, OH	1979-83	Sue Youngpeter	5-7	Delphos, OH
1969-73	Debbie Gapinski		Cincinnati, OH	2002-03	Amanda Moore	5-5	Southfield, MI				
1968-69	Cathy Gephart			1976-77	Jenny Munson	5-3	Louisville, KY				
1985-86	Monica Glass	5-9	Atlanta, GA								
1979-80	Mary Gleason	5-6	Golden, CO	1968-69	Becky Newcombe						
1977-78	Kathy Gluvna										
1987-91	Kaihra Goodman	5-11	Akron, OH	2004-06	Nikki Oakland	6-2	San Diego, CA				
1988-89	Keri Goodwin	6-0	St. Mary's, OH	1983-87	Kathy O'Brien	6-4	Dayton, OH				
1970-72	Jan Grady		Silver Springs, MD	1990-93	Louise Oess	5-6	Cambridge, OH				
1988-92	Lisa Green	5-11	Coshocton, OH	1970-71	Linda O'Keefe						
1968-69	Ginny Greene	 5-8	Cincinnati OH	1962-66	Shirley Oswald						

74 2005-06 Dayton Basketball



Chris Gruber

5-8 Cincinnati, OH

74

1975-77



# 1,000-POINT SCORERS

6-foot-1 • Dayton, Ohio

5-foot-11 • Miller City Ohio

5-foot-6 • Dayton, Ohio

5-foot-7 • Chillicothe. Ohio

5-foot-5 • Dayton, Ohio



#### 2.672 • Ann Mevers 1976-1980

_,		,										_			<b>Day 1011, 01110</b>				
<u>Year</u>	<u>Class</u>	<u>G</u>	<u>Min</u>	<u>FG</u>	<u>Att</u>	<u>Pct</u>	<u>3Pt</u>	<u>Att</u>	<u>Pct</u>	<u>FT</u>	<u>Att</u>	<u>Pct</u>	<u>Reb</u>	<u>Avg</u>	<u>Ast</u>	<u>BIk</u>	<u>Stl</u>	<u>Pts</u>	<u>Avg</u>
1976-1986	Frosh	29	-	246	469	.524	-	_	_	103	142	.732	377	13.0	69	_	35	595	20.5
1977-1988	Soph	31	_	246	449	.547	_	-	_	168	198	.848	336	10.8	43	_	50	660	21.2
1978-1989	Junior	31	-	250	438	.575	-	_	_	103	133	.774	233	7.5	30	-	44	603	19.5
1979-1980	Senior	35	_	309	486	.636	_	_	_	196	231	.848	347	9.9	37	_	48	814	21.2
	CADEED	126		1051	10/12	E71				E70	704	010	1202	10.2	170		177	2672	26.2



#### 2 151 • Carol Lammers 1977-1981

2,101	ouio	Luiii		<b>U</b> I		1001						•	, 100			1110		ity, t	
<u>Year</u>	<u>Class</u>	<u>G</u>	<u>Min</u>	<u>FG</u>	<u>Att</u>	<u>Pct</u>	<u>3Pt</u>	<u>Att</u>	<u>Pct</u>	<u>FT</u>	<u>Att</u>	<u>Pct</u>	Reb	<u>Avg</u>	<u>Ast</u>	<u>BIk</u>	<u>Stl</u>	<u>Pts</u>	<u>Avg</u>
1977-78	Frosh	31	_	164	306	.535	-	_	_	70	96	.729	241	7.7	30	_	33	398	12.8
1978-79	Soph	36	_	191	398	.480	_	_	_	87	121	.720	263	7.3	29	_	62	469	13.0
1979-80	Junior	38	_	266	473	.562	_	_	_	88	140	.632	268	7.1	41	_	48	620	16.3
1980-81	Senior	34	_	277	479	.578	_	_	_	110	138	.797	324	9.5	62	13	32	664	19.5
	CAREER	139	_	898	1656	.542	_	_	_	355	495	.717	1096	7.9	162	13*	175	2151	15.5



#### 1850 • Donna Rurke 1080-108/

1,850	• Doni	ıa Bu	rks	198	<b>19-19</b>	<b>184</b>						5	5-foot-11 • Cincinna					ati, Ohio		
<u>Year</u>	<u>Class</u>	<u>G</u>	<u>Min</u>	<u>FG</u>	<u>Att</u>	<u>Pct</u>	<u>3Pt</u>	<u>Att</u>	<u>Pct</u>	<u>FT</u>	<u>Att</u>	<u>Pct</u>	<u>Reb</u>	<u>Avg</u>	<u>Ast</u>	<u>BIk</u>	<u>Stl</u>	<u>Pts</u>	<u>Av</u> g	
1980-81	Frosh	19	680	33	70	.471	_	_	-	32	44	.727	89	4.7	1	6	12	98	5.2	
1981-82	Soph	27		175	311	.563	-	_	_	70	122	.574	254	9.4	5	10	25	420	15.6	
1982-83	Junior	30	979	274	463	.592	_	_	_	115	183	.628	371	12.4	19	6	26	663	22.1	
1983-84	Senior	31	951	287	485	.592	-	_	_	95	170	.559	336	10.8	24	11	38	669	21.6	
	CAREER	107		769	1329	.579	_	_	_	312	519	.601	1050	9.8	49	33	101	1850	17.3	



#### 1627 • Reverly Crushe 1977-1980

1,627	• Beve	rly Cı	'USO	e 1	977-	1980	)			5-foot-11 • Dayton,									
<u>Year</u>	<u>Class</u>	<u>G</u>	<u>Min</u>	<u>FG</u>	<u>Att</u>	<u>Pct</u>	<u>3Pt</u>	<u>Att</u>	<u>Pct</u>	<u>FT</u>	<u>Att</u>	<u>Pct</u>	<u>Reb</u>	<u>Avg</u>	<u>Ast</u>	<u>BIk</u>	<u>Stl</u>	<u>Pts</u>	<u>Avg</u>
1977-78	Soph	31	_	181	389	.465	-	-	-	83	133	.625	371	11.9	109	_	96	445	14.3
1978-79	Junior	36	_	243	549	.443	_	_	_	71	98	.724	307	8.5	85	_	193	557	15.5
1979-80	Senior	38	_	286	610	.469	_	_	_	53	87	.609	268	7.1	164	_	179	625	16.4
	CAREER	105	_	710	1548	.459	_	_	_	207	318	.651	946	9.0	358	_	468	1627	15.5



# 1/13 • Theresa Vinalina 1009\_1006

1,413	• Ther	esa	Yingl	ing	1982-1986						6-foot-5 • Centerville, O								
<u>Year</u>	<u>Class</u>	<u>G</u>	<u>Min</u>	<u>FG</u>	<u>Att</u>	<u>Pct</u>	<u>3Pt</u>	<u>Att</u>	<u>Pct</u>	<u>FT</u>	<u>Att</u>	<u>Pct</u>	<u>Reb</u>	<u>Avg</u>	<u>Ast</u>	<u>BIk</u>	<u>Stl</u>	<u>Pts</u>	<u>Avg</u>
1982-83	Frosh	29	733	160	295	.542	-	_	_	53	90	.589	245	8.4	23	22	20	373	12.9
1983-84	Soph	31	757	162	324	.500	-	_	_	42	65	.646	247	8.0	27	28	21	366	11.8
1984-85	Junior	28	644	144	294	.489	-	_	_	47	78	.603	222	7.9	19	29	11	335	12.0
1985-86	Senior	28	576	147	271	.543	_	_	_	45	75	.600	184	6.6	20	20	22	339	12.1
	CAREER	116	2710	613	1184	.518	_	_	_	187	308	.607	898	7.7	89	99	74	1413	12.2



#### 1380 • Tammy Stritenherger 1977-1981

1,000		, 0			90								•	-00			,,,,,	,	
<u>Year</u>	<u>Class</u>	<u>G</u>	<u>Min</u>	<u>FG</u>	<u>Att</u>	<u>Pct</u>	<u>3Pt</u>	<u>Att</u>	<u>Pct</u>	<u>FT</u>	<u>Att</u>	<u>Pct</u>	<u>Reb</u>	<u>Avg</u>	<u>Ast</u>	<u>BIk</u>	<u>Stl</u>	<u>Pts</u>	<u>Avg</u>
1977-78	Frosh	31	-	125	296	.422	_	_	-	42	53	.792	51	1.6	105	_	48	292	9.4
1978-79	Soph	36	-	185	410	.450	_	_	-	21	30	.700	68	1.9	177	_	87	391	10.9
1979-80	Junior	25	_	120	286	.420	_	_	-	23	26	.885	31	1.2	103	-	37	263	10.5
1980-81	Senior	34	_	189	464	.407	-	_	_	56	71	.789	75	2.2	208	2	50	434	12.7
	CARFER	126	_	619	1456	425	_	_	_	142	180	789	225	1.8	593	2*	222	1380	10 9



#### **1.350 • Natalie Hill 1990-1994**

-,						-						_						, -	
<u>Year</u>	<u>Class</u>	<u>G</u>	<u>Min</u>	<u>FG</u>	<u>Att</u>	<u>Pct</u>	<u>3Pt</u>	<u>Att</u>	<u>Pct</u>	<u>FT</u>	<u>Att</u>	<u>Pct</u>	<u>Reb</u>	<u>Avg</u>	<u>Ast</u>	<u>BIk</u>	<u>Stl</u>	<u>Pts</u>	<u>Avg</u>
1990-91	Frosh	28	607	81	242	.335	6	32	.188	82	118	.685	84	3.0	45	0	32	250	8.9
1991-92	Soph	26	790	104	282	.369	10	40	.250	88	110	.800	94	3.6	76	5	31	306	11.9
1992-93	Junior	26	828	107	261	.410	17	54	.315	66	93	.710	122	4.7	47	6	49	297	11.4
1993-94	Senior	27	871	172	405	.425	42	119	.353	111	148	.750	104	3.9	59	5	44	497	18.4
	CAREER	107	3096	464	1190	.390	75	245	.306	347	469	.740	404	3.8	227	16	156	1350	12.6



#### **1.340 • Sandy Johnson 1973-1977**

,		_				_											_	, -	
<u>Year</u>	<u>Class</u>	<u>G</u>	<u>Min</u>	<u>FG</u>	<u>Att</u>	<u>Pct</u>	<u>3Pt</u>	<u>Att</u>	<u>Pct</u>	<u>FT</u>	<u>Att</u>	<u>Pct</u>	Reb	<u>Avg</u>	<u>Ast</u>	<u>BIk</u>	<u>Stl</u>	<u>Pts</u>	<u>Avg</u>
1973-74	Frosh	20	_	85	_	_	_	_	_	43	88	.489	_	_	_	_	_	213	10.7
1974-75	Soph	23	_	187	_	-	_	_	_	22	48	.458	_	_	-	-	_	396	17.2
1975-76	Junior	22	_	169	_	_	_	_	_	40	78	.513	_	_	_	_	_	378	17.2
1976-77	Senior	28	_	157	_	_	_	_	_	39	59	.661	-	_	_	_	_	353	12.6
	CAREER	93	_	598	_	-	-	_	_	144	273	.527	_	_	_	_	_	1340	14.4

2005-06 Dayton Basketball

10/25/05, 11:09 AM

# 1,000-POINT SCORERS





#### **1,337 • Michele Kruty 1984-1988**

Class G FG <u>3Pt</u> 1984-85 26 460 80 200 .400 1985-86 .476 Soph 28 743 166 349 1986-87 Junior 28 793 153 398 .384 1987-88 25 764 168 377 .446 0 Senior CAREER 107 2760 567 1324 .428

## 6-foot-2 • Manistee, Mich.

5-foot-5 • Beavercreek. Ohio

6 189

Manistee. Mich.

5-foot-9 • Indianapolis. Ind.

1254

10.5

FT <u> Att</u> BIk <u>Pct</u> 38 64 .594 128 4.9 16 15 20 198 60 89 .674 226 8.1 43 42 30 392 14.0 57 84 .676 193 6.9 34 78 30 363 13.0 .000 48 78 .615 193 7.7 72 85 43 384 15.4 7 .000 203 315 165 220 123 1337 .644 740 6.9



#### **1.308 • Tobette Pleasant 1985-1989**

5-foot-10 Davton. Ohio G Min <u>FG</u> <u>Att</u> Pct <u>3Pt</u> <u>Pct</u> Reb <u>BIk</u> Stl Att 1985-86 Frosh 27 240 41 85 .482 14 33 .424 70 2.6 6 3 10 3.6 1986-87 220 Soph 28 615 114 .518 68 121 .562 206 7.4 19 21 296 10.6 2 000 1987-88 lunior 28 920 188 355 530 0 85 124 685 231 8.3 71 19 53 461 165 27 908 183 412 .444 88 137 276 10.2 49 21 455 1988-89 1 .143 .642 66 16.9 CAREER 255 2683 526 1072 .491 9 .111 415 145 47 150 1308 11.9 110 .614 783 7.1

<u>Att</u>

7



#### **1.268 • Christi Hester 1996-2000**

5-foot-9 • Lexington, Ky. G FG <u>BIk</u> <u>Att</u> <u>Pct</u> FT <u>Att</u> Pct <u>Avg</u> Ast Avg 1996-97 Frosh 27 762 135 301 .449 22 62 .355 98 164 .598 101 3.7 88 5 37 390 14.4 1997-98 27 Soph 27 829 132 310 .426 78 .346 79 121 .653 70 2.6 86 5 18 370 13.7 1998-99 Junior 210 22 49 .449 3 8 .375 9 19 .474 22 1.6 28 2 12 56 4.0 14 1999-00 Senior 30 831 157 341 .460 24 57 .421 114 144 .792 98 3.3 120 20 60 452 15.1 CAREER 32 2632 446 1001 .446 76 205 .371 300 448 291 2.9 322 127 1268 12.9 98 .670



#### **1.254 • Stefanie Miller 1999-2004**

<u>G</u> <u>Min</u> <u>FG</u> <u>Pct</u> <u>Reb</u> <u>Att</u> <u>Pct</u> <u>Avg</u> Avg 1999-00 631 55 125 77 .913 47 38 Frosh 29 .440 37 .481 21 23 1.6 74 0 2000-01 29 924 102 265 .385 40 115 .348 69 76 .908 77 2.7 131 63 313 10.8 Soph 2001-02 Junior 209 26 76 .342 13 33 .394 18 20 .900 24 4.0 20 0 9 83 13.8 6 148 .419 2002-03 Jr (RS) 27 911 250 .384 62 57 .912 61 2.3 94 35 306 96 52 3 11.3 2003-04 Senior 28 1049 137 374 366 69 208 332 41 48 854 84 3.0 177 1 44 384 13 7

581 .380

201 224

.897

293

5-foot-6

2.5 496



#### **1,128 • Steph Mathu 1993-1997**

3724

416 1090 .382

221

119

CARFER

**Bay. Wisc.** 5-foot-9 Green Year Class G <u>Min</u> Att Pct <u>3Pt</u> <u>Att</u> <u>Pct</u> <u>FT</u> <u>Att</u> Pct <u>Reb</u> <u>Avg</u> <u>Ast</u> <u>Avg</u> 1978-1979 Frosh 968 299 .472 .789 252 8.7 25 18 338 29 141 56 71 61 11.7 1979-1980 Soph 27 684 98 210 467 64 76 842 140 5.2 26 9 6 260 96 1980-1981 Junior 29 1034 203 348 .583 85 111 .766 231 8.0 35 491 16.9 13 11 1981-1982 Senior 30 1113 239 432 .553 75 105 .714 210 7.0 47 17 5 553 18.4 CARFER 7.2 64 1642 115 3799 681 1289 .528 280 363 .771 833 169 40 14.3



#### **1,099 • Leah Abla 1981-85**

Year Class G <u>Min</u> <u>FG</u> <u>Att</u> <u>Pct</u> 3Pt <u>Pct</u> <u>FT</u> Att Pct Reb <u>Avg</u> <u>Ast</u> <u>BIk</u> <u>Stl</u> <u>Avg</u> <u> Att</u> 29 1981-82 680 96 201 60 216 28 .478 24 .727 2.1 73 7 Frosh 33 7.7 1982-83 Soph 28 800 46 121 .380 26 44 .591 62 2.4 97 6 33 118 4.5 395 1983-84 1077 .494 125 31 195 97 .776 111 3.6 166 6 48 487 15.7 1984-85 25 777 110 260 .423 58 83 .699 82 3.3 105 6 36 278 Senior 11.1 CAREER 112 3334 447 977 .458 205 285 .719 315 2.9 441 25 146 1099 9.9



#### **1,013 • Kizzy Dawson 1995-99**

Class G FG Att FT Pct Reb BIk Stl Year Min Pct 3Pt Pct Avg Ast Avg Att Att 1995-96 486 74 16 241 Frosh 27 86 207 .415 29 .392 40 53 .755 78 2.9 23 3 8.9 1996-97 Soph 27 462 92 212 .434 11 38 .289 41 58 .707 64 2.4 26 1 26 236 8.7 1997-98 Junior 27 654 257 .412 52 .327 42 56 .750 100 3.7 26 4 32 271 106 17 10.0 1998-99 742 224 7 .429 .805 4 33 Senior 28 96 .429 3 70 87 94 3.4 51 265 9.5 CAREER 109 2344 380 900 .422 60 171 .351 193 254 .760 336 3.1 126 12 107 1013 9.3








# **INDIVIDUAL SCORING LEADERS**

Most Points Scored				
<u>Career</u>	<u>Seasons</u>	<u>G</u>	<u>Pts</u>	<u>Avg</u>
1 Ann Meyers	1976-80	126	2672	21.2
2 Carol Lammers	1977-81	139	2151	15.2
3 Donna Burks	1980-84	107	1850	17.3
4 Beverly Crusoe	1977-80 1982-86	105 116	1627	15.5
<ul><li>5 Theresa Yingling</li><li>6 Tammy Stritenberger</li></ul>		126	1413 1380	12.2 11.0
7 Natalie Hill	1990-94	107	1350	12.6
8 Sandy Johnson	1973-77	93	1340	14.4
9 Michele Kruty	1984-88	107	1337	12.5
10 Tobette Pleasant	1985-89	110	1308	11.9
11 Christi Hester	1996-00	98	1268	12.9
12 Stefanie Miller	1999-04	119	1254	10.5
13 Steph Mathu	1993-97	107	1128	10.5
14 Leah Abla	1981-85	110	1099	10.0
15 Kizzy Dawson	1995-99	109	1013	9.3
16 Julie Arnold	1989-93	110	975	8.9
17 Janice Roberts 18 Lisa Green	1991-95 1988-92	107 103	967 928	9.0 9.0
19 Chrissy Donovan	1999-03	111	894	8.1
20 Sarah Schloss	1998-03	118	856	7.3
21 RaeLynn McIntosh	1996-00	112	816	7.3
22 Emily Williams	2001-05	105	796	7.6
23 Annette Melvin	1986-90	110	786	7.1
24 Steph Smith	1992-96	92	756	8.2
<u>Season</u>	<u>Season</u>	<u>G</u>	<u>Pts</u>	<u>Avg</u>
1 Ann Meyers	Sr 1979-80	35	814	23.2
2 Donna Burks	Sr 1983-84	31	669	21.6
3 Carol Lammers	Sr 1980-81	34	664	19.5
4 Donna Burks	Jr 1982-83	30	663	22.1
5 Ann Meyers 6 Beverly Crusoe	So 1977-78 Sr 1979-80	31 38	660 625	21.1 16.4
7 Carol Lammers	Jr 1979-80	38	620	16.3
8 Ann Meyers	Jr 1978-79	31	603	19.5
9 Ann Meyers	Fr 1976-77	29	595	20.5
10 Beverly Crusoe	Jr 1978-79	36	557	15.5
11 Natalie Hill	Sr 1993-94	27	497	18.4
12 Leah Abla	Jr 1983-84	31	487	15.7
13 Carol Lammers	So 1978-79	36	469	13.0
14 Tobette Pleasant	Jr 1987-88	28	461	16.5
15 Tobette Pleasant	Sr 1988-89	27	455	16.9
16 Christi Hester 17 Beverly Crusoe	Sr 19 99-00	30 31	452	15.1
<ul><li>17 Beverly Crusoe</li><li>18 Tammy Stritenberger</li></ul>	So 1977-78 Sr 1980-81	34	445 434	14.3 12.7
19 Donna Burks	So 1981-82	27	420	15.6
20 Sandy Johnson	So 1974-75	23	396	17.2
20 Ganay Somicon	00 101 1 10		000	
Freshmen Only	<u>Season</u>	<u>G</u>	<u>Pts</u>	<u>Avg</u>
1 Ann Meyers	1976-77	29	595	20.5
2 Carol Lammers	1977-78	31	398	12.8
3 Christi Hester	1996-97	27	390	14.4
4 Theresa Yingling	1982-83	29	373	12.9
5 Julie Schaefer	1980-81	34	348	10.2
6 Tammy Stritenberger		31	292	9.4
7 Jenelle Ristau	1996-97	27	267	9.9
8 Sharon Curd 9 Sarah Schloss	1981-82 1998-99	27 28	264 253	9.8 9.0
10 Natalie Hill	1998-99	28	250	8.9
10 Natalie IIII	1330 31	20	230	0.5
<u>Game</u>	<u>Opponent</u>		<u>Date</u>	<u>Pts</u>
1 Donna Burks	Michigan	Dec 2	1, 1982	43
2 Donna Burks	Cleveland St		7, 1984	41
3 Ann Meyers	Col of Charleston	Mar 2	3, 1980	40
4 Ann Meyers	twice las		3, 1980	38
5 Donna Burks	Wright State		1, 1983	37
6 Ann Meyers	Salisbury St		3, 1977	36
Michele Kruty	Cleveland St		7, 1987	36
8 Stefanie Miller	Xavier		), 2004	35
Christi Hester	Virginia Tech		3, 1997	35
Ann Meyers	Louisiana	iviar 2	1, 1980	35



Ann Meyers is UD's all-time leading scorer with 2,672 points. She's the only Flyer to top 2,200 career points and to average more than 20 points per game for her career.

Mar 23, 1977 36

2	Christi Hester	Virginia Tech	Jan 1	8, 1997	35
3	Theresa Yingling	Michigan		1, 1982	29
4	Kizzy Dawson	Saint Joseph's		1, 1996	25
	Sharon Curd	Ohio		7, 1982	25
На	<u>If</u>	<u>Opponent</u>		<u>Date</u>	<u>Pts</u>
1	Michele Kruty	Cleveland St 2nd	Feb	7, 1987	28
Mo	st Points Per Game				
Cal	<u>reer</u>	<u>Seasons</u>	<u>G</u>	<u>Pts</u>	<u>Avg</u>
1	Ann Meyers	'76-80	126	2672	21.2
2	Donna Burks	'80-84	107	1850	17.3
3	Beverly Crusoe	'77-80	105	1627	15.5
	Carol Lammers	'77-81	139	2151	15.5
5	Sandy Johnson	'73-77	93	1340	14.4
6	Christi Hester	'96-00	98	1268	12.9
7	Natalie Hill	'90-94	107	1350	12.6
8	Michele Kruty	'84-88	107	1337	12.5
9	Theresa Yingling	'82-86	116	1413	12.2
10	Tobette Pleasant	'85-89	110	1308	11.9
Se	<u>ason</u>	<u>Season</u>	<u>G</u>	<u>Pts</u>	<u>Avg</u>
1	Ann Meyers	Senior '79-80	35	814	23.2
2	Donna Burks	Junior '82-83	30	663	22.1
3	Donna Burks	Senior '83-84	31	669	21.6
4	Ann Meyers	Soph '77-78	31	660	21.2
5	Ann Meyers	Frosh '76-77	29	595	20.4
6	Carol Lammers	Senior '80-81	34	664	19.5
	Ann Meyers	Junior '78-79	31	603	19.5
8	Natalie Hill	Senior '93-94	27	497	18.4
9	Sandy Johnson	Soph '74-75	23	396	17.2
	Sandy Johnson	Junior '75-76	22	378	17.2
Fre	shmen Only	<u>Season</u>	<u>G</u>	<u>Pts</u>	<u>Avg</u>
1	Ann Meyers	'76-77	29	595	20.4
2	Christi Hester	'96-97	27	390	14.4
3	Theresa Yingling	'82-83	29	373	12.9
4	Carol Lammers	'77-78	31	398	12.8
5	Yvonne Anderson	'80-81	32	375	11.7

<u>Freshmen Game</u>

1 Ann Meyers

Yearly Lead	<u>ders</u>	<u>Class</u>	<u>G</u>	<u>Pts</u>	<u>Avg</u>
1968-69	Pam Diehl	Senior	11	78	7.1
1969-70	Sue Collins	Senior	9	84	9.3
1970-71	Janet Deters	Senior	16	178	11.1
1971-72	Thelma Cromartie	Frosh	15	155	10.3
1972-73	Patty Palcic	Junior	15	107	7.1
1973-74	Sandy Johnson	Frosh	20	213	10.6
1974-75	Sandy Johnson	Soph	23	396	17.2
1975-76	Sandy Johnson	Junior	22	378	17.2
1976-77	Ann Meyers	Frosh	29	595	20.5
1977-78	Ann Meyers	Soph	31	660	21.1
1978-79	Ann Meyers	Junior	31	603	19.5
1979-80	Ann Meyers	Senior	35	814	23.2
1980-81	Carol Lammers	Senior	34	664	19.5
1981-82	Donna Burks	Soph	27	420	15.6
1982-83	Donna Burks	Junior	30	663	22.1
1983-84	Donna Burks	Senior	31	669	21.6
1984-85	Theresa Yingling	Junior	28	335	12.0
1985-86	Michele Kruty	Soph	28	392	14.0
1986-87	Michele Kruty	Junior	28	363	13.0
1987-88	Tobette Pleasant	Junior	28	461	16.5
1988-89	Tobette Pleasant	Senior	27	455	16.9
1989-90	Anette Melvin	Senior	28	346	12.4
1990-91	Lisa Green	Junior	29	348	12.0
1991-92	Shannon Potee	Senior	28	366	13.1
1992-93	Julie Arnold	Senior	27	407	15.1
1993-94	Natalie Hill	Senior	27	497	18.4
1994-95	Steph Mathu	Soph	27	346	12.8
1995-96	Steph Mathu	Junior	26	310	11.9
1996-97	Christi Hester	Frosh	27	390	14.4
1997-98	Christi Hester	Soph	27	370	13.7
1998-99	RaeLynn McIntosh	Soph	28	274	9.8
1999-00	Christi Hester	Senior	30	452	15.1
2000-01	Cyndi Stull	Soph	18	201	11.2
2001-02	Sarah Allen	Junior	21	273	13.0
2002-03	Cyndi Stull	Junior	28	323	11.5
2003-04	Stefanie Miller	Senior	28	384	13.7
2004-05	Cara Wright	Junior	28	341	12.2

77

2005-06 Dayton Basketball





1 Amber Peterink


## •

# **INDIVIDUAL REBOUNDING LEADERS**



	Mo	st Rebounds				
	Car	<u>eer</u>	<u>Seasons</u>	<u>G</u>	<u>Rebs</u>	<u>Avg</u>
	1	Ann Meyers	'76-80	126	1293	10.3
	2	Carol Lammers	'77-81	139	1096	7.9
	3	Donna Burks	'80-84	107	1050	9.8
	4	Beverly Crusoe	'77-80	105	946	9.0
	5	Theresa Yingling	'82-86	116	898	7.7
	6	Tobette Pleasant	'85-89	110	785	7.1
	7	Michele Kruty	'84-88	107	740	6.9
	8	Julie Amold	'89-93	110	616	5.6
	9	Steph Smith	'92-96	92	585	6.4
	10	RaeLynn McIntosh	'97-01	112	581	5.1
	11	Cyndi Stull	'99-04	79	563	7.1
	12	Anette Melvin	'86-90	110	536	4.9
	13	Kaihra Goodman	'87-91	83	514	6.2
	14	Sharon Curd	'81-85	107	513	4.8
	Sea	ason_	<u>Season</u>	<u>G</u>	<u>Rebs</u>	<u>Avg</u>
	1	Ann Meyers	Fr '76-77	29	377	13.0
	2	Beverly Crusoe	So '77-78	31	371	11.9
		Donna Burks	Jr '82-83	30	371	12.4
	4	Ann Meyers	Sr '79-80	35	347	9.9
	5	Ann Meyers	So '77-78	31	336	10.8
		Donna Burks	Sr '83-84	31	336	10.8
	7	Carol Lammers	Sr '80-81	34	324	9.5
	8	Beverly Crusoe	Jr '78-79	36	307	8.5
l	9	Tobette Pleasant	Sr '88-89	28	278	8.3
l		Joy Barnett	So '75-76	22	276	12.5
l	11	Carol Lammers	Jr '79-80	38	268	7.1
l	4.0	Beverly Crusoe	Sr '79-80	38	268	7.1
l	13 14	Carol Lammers	So '78-79	36	263	7.3
		Donna Burks Theresa Yingling	So '81-82 So '83-84	27 31	254 247	9.4 8.0
		0 0				
l	Fre:	shmen Only	<u>Season</u>	<u>G</u>	<u>Rebs</u>	<u>Avg</u>
l	1	Ann Meyers	'76-77	29	377	13.0
	2	Theresa Yingling	'82-83	29	245	8.4
	3	Carol Lammers	'77-78	31	241	7.8
	4	Julie Schaefer	'80-81	34	232	6.8
	5	Sharon Curd	'81-82	27	198	7.3
	6	Cyndi Stull	'99-00	26	167	6.4
	7	Jenelle Ristau	'96-97	27	145	5.4
	8	Jennifer Strong	'03-04	27	144	5.1
	9	Anette Melvin	'86-87	28	136	4.9
	10	Michele Kruty	'84-85 '77, 70	26	128	4.9
		Mary McDonald	'77-78	28	128	4.6
	Gar	<u>me</u>	<u>Opponent</u>		<u>Date</u>	<u>Reb</u>
	1	Janet Deters	Bowling Green		7,1971	27
	2	Donna Burks	Michigan	Dec 2	1, 1983	21
		Donna Burks	Marshall		5, 1983	21
		Donna Burks	Charleston (WV)	Jan 2	8, 1983	21
	5	Donna Burks	Purdue	Nov 2	7, 1982	20
		Betty Burke	Ohio Dominican		2, 1974	20
		Cara Wright	Detroit	Dec 1	3, 2004	20
		Joy Barnett	Cincinnati		9, 1976	19
		Donna Burks	Colorado State		7, 1984	19
		Thelma Cromartie	Kent State		6, 1974	17
		Sharon Curd	Butler		2, 1983	17
		Donna Burks	W. Kentucky		5, 1984	17
		Theresa Yingling	Evansville		0, 1984	17
		Michele Kruty	E. Kentucky	Jan	6, 1988	17
	Fre	shmen Only	<u>Opponent</u>		<u>Date</u>	<u>Reb</u>
1	4	Analogo Detector	Daine Chaha	Na. O	1 2002	10

Mo	st Offensive Rebounds				
Car		Seasons	<u>G</u>	OReb	<u>Avg</u>
1	Cyndi Stull	'99-04	79	263	3.33
2	Tobette Pleasant	'86-89	83	262	3.16
3	Anette Melvin	'86-90	110	237	2.15
4	Steph Smith	'92-96	92	231	2.51
5	RaeLynn McIntosh	'97-01	112	225	2.01
6	Julie Arnold	'89-93	111	214	1.93
7	Anitra Perry	'95-99	97	190	1.96
8	Kaihra Goodman	'87-91	83	175	2.11
9	Teri Gaerke	'86-90	101	174	1.72
10	Lisa Green	'88-92	103	171	1.66
Sea	ason_	<u>Season</u>	<u>G</u>	<u>OReb</u>	<u>Avg</u>
1	Cyndi Stull	Jr '02-03	28	124	4.43
2	Cara Wright	Jr 04-05	28	93	3.32
2	Tobette Pleasant	Sr '88-89	27	91	3.37
3	Tobette Pleasant	Jr '87-88	28	87	3.11
4	Anette Melvin	Sr '89-90	28	85	3.04
5	Tobette Pleasant	So '86-87	28	84	3.00
6	Shannon Potee	Sr '91-92	28	82	2.93
	Julie Arnold	Sr '92-93	27	82	3.04
8	Jennifer Meineke	Sr '92-93	28	77	2.75
	RaeLynn McIntosh	So '98-99	28	77	2.75
10	Keeoma Wardford	Sr '97-98	26	75	2.89
Fre:	shmen Only	<u>Season</u>	<u>G</u>	<u>OReb</u>	<u>Avg</u>
1	Cyndi Stull	'99-00	26	71	2.73
2	Anette Melvin	'86-87	28	62	2.21
3	Alena Martens	'98-99	28	53	1.89
4	Amy Kumle	'93-94	27	49	1.81
5	Janette Jaques	'96-97	27	46	1.70
Hig	hest Rebounding Average				
Car	<u>reer</u>	<u>Seasons</u>	<u>G</u>	Rebs	<u>Avg</u>
1	Ann Meyers	'76-80	126	1293	10.3
2	Donna Burks	'80-84	107	1050	9.8
3	Beverly Crusoe	'77-80	105	946	9.0
4	Carol Lammers	'77-81	139	1096	7.9
5	Theresa Yingling	'82-86	116	898	7.7
6	Cyndi Stull	'99-04	79	563	7.1
0	Tobette Pleasant	'85-89 '84-86	110	785	7.1
8 9	Cheryl Dickerson	'84-86 '84 88	56 107	393	7.0
	Michele Kruty Steph Smith	'84-88 '92-96	92	740 585	6.9 6.4
	Ctopii Cimai	02 00	02	000	0
	ason	Season	<u>G</u>	Rebs	<u>Avg</u>
1	Ann Meyers	Fr '76-77	29	377	13.0
2	Joy Barnett	So '75-76	22	276	12.5
3 4	Donna Burks Beverly Crusoe	Jr '82-83 So '77-78	30 31	371 371	12.4 11.9
5	Thelma Cromartie	Sr '73-74	20	221	11.5
6	Ann Meyers	So '77-78	31	336	10.8
U	Donna Burks	Sr '83-84	31	336	10.8
8	Ann Meyers	Sr '79-80	35	346	9.9
	Tobette Pleasant	Sr '88-89	28	278	9.9
10	Carol Lammers	Sr '80-81	34	324	9.5
11	Donna Burks	So '81-82	27	254	9.4
12	Betty Burke	So '73-74	20	178	8.9
13	Cheryl Dickerson	Sr '85-86	28	244	8.7
	Julie Arnold	Sr '92-93	27	234	8.7
15	Cara Wright	Jr '04-05	28	240	8.6
Fres	shmen Only	<u>Season</u>	<u>G</u>	Rebs	<u>Avg</u>
1	Ann Meyers	'76-77	29	377	13.0
2	Theresa Yingling	'82-83	29	245	8.4
3	Carol Lammers	'77-78	31	241	7.8
4	Sharon Curd	'81-82	27	198	7.3
5	Julie Schaefer	'80-81	34	232	6.8
6 7	Cyndi Stull Jenelle Ristau	'99-00 '95-96	26 27	167 145	6.4 5.4
-	TELLETTE RISIALL	รา-รท	//	140	:14



**Carol Lammers** is one of three Flyers with 1,000 career rebounds. She is also second on UD's all-time scoring list.

Yearly Lead		<u>Class</u>	<u>G</u>	<u>Reb</u>	<u>Av</u> g
1975-76	Joy Barnett	So	22	276	12.5
1976-77	Ann Meyers	Fr	29	377	13.0
1977-78	Ann Meyers	So	31	336	10.8
1978-79	Beverly Crusoe	Jr	36	307	8.5
1979-80	Ann Meyers	Sr	35	347	9.9
1980-81	Carol Lammers	Sr	34	324	9.5
1981-82	Donna Burks	So	27	254	9.4
1982-83	Donna Burks	Jr	30	371	12.4
1983-84	Donna Burks	Sr	31	336	10.8
1984-85	Theresa Yingling	Jr	28	222	7.9
1985-86	Cheryl Dickerson	Sr	28	244	8.7
1986-87	Tobette Pleasant	So	28	206	7.4
1987-88	Tobette Pleasant	Jr	28	231	8.3
1988-89	Tobette Pleasant	Sr	28	278	9.9
1989-90	Kaihra Goodman	Jr	28	205	7.3
1990-91	Kaihra Goodman	Sr	24	159	6.6
1991-92	Shannon Potee	Sr	28	218	7.8
1992-93	Julie Arnold	Sr	27	234	8.7
1993-94	Steph Smith	So	27	188	7.0
1994-95	Steph Smith	Jr	26	182	7.0
1995-96	Steph Smith	Sr	23	166	7.2
1996-97	Jenelle Ristau	Fr	27	145	5.4
1997-98	Keeoma Wardford	Sr	26	159	6.1
1998-99	RaeLynn McIntosh	So	28	178	6.4
1999-00	RaeLynn McIntosh	Jr	30	175	5.8
2000-01	RaeLynn McIntosh	Sr	29	137	4.7
2001-02	Heather Haselman	Jr	28	212	7.6
2002-03	Cyndi Stull	Jr	28	226	8.1
2003-04	Angela Cape	So	28	194	6.9
2004-05	Cara Wright	Jr	28	240	8.6

78 2005-06 Dayton Basketball

'95-96

27

145

5.4



Jenelle Ristau

Boise State

Nov 21, 2003 16





# **INDIVIDUAL ASSIST LEADERS**

<u>Can</u>		C	0	1.40	Α
4		<u>Seasons</u>	<u>G</u>	<u>Asts</u>	AVE
1	Tammy Stritenberger	'77-81	126	593	4.71
2	Stefanie Miller	'99-04	119	496	4.17
3	Cindy Frericks	'86-90	111	450	4.05
4	Pam Palmer	'80-84	110	443	4.03
5	Leah Abla	'81-85	110	441	4.01
6	Shari Sauder	'89-93	110	374	3.40
7	Beverly Crusoe	'77-80	105	358	3.41
	•				
8	Sue Youngpeter	'79-83	123	330	2.68
9	Christi Hester	'96-00	98	322	3.23
10	Renee Miller	'93-97	107	295	2.76
11	Pam Rasey	'86-90	111	271	2.44
12	Shannon McFadden	'98-02	107	269	2.51
	Anette Melvin	'86-90	110	231	2.10
13				231	
	Janice Roberts	'91-95	107		2.17
15	Lisa Green	'88-92	103	227	2.20
	Natalie Hill	'90-94	107	227	2.12
Sea	<u>ison</u>	<u>Season</u>	<u>G</u>	<u>Asts</u>	Avg
1	Tammy Stritenberger	Sr '80-81	34	208	6.12
2	Pam Palmer	Sr '83-84	31	179	5.7
3	Stefanie Miller	Sr '03-04	28	177	6.32
	Tammy Stritenberger	So '78-79	36	177	4.92
5	Leah Abla	Jr '83-84	31	166	5.35
6	Beverly Crusoe	Sr '79-80	38	164	4.32
7	Shari Sauder	So '90-91	29	140	4.83
8	Cindy Frericks	Sr '89-90	28	134	4.79
9	Stefanie Miller	So '00-01	29	131	4.52
10	Cindy Frericks	Jr '88-89	27	127	4.70
Fres	shmen Only	<u>Season</u>	<u>G</u>	<u>Asts</u>	Avg
1	Tammy Stritenberger	'77-78	31	105	3.39
2	Christi Hester	'96-97	27	88	3.26
_			28	88	
	Shannon McFadden	'98-99			3.14
4	Stefanie Miller	'99-00	29	74	2.55
5	Leah Abla	'81-82	26	73	2.83
<u>Gan</u>	<u>ne</u>	<u>Opponent</u>		<u>Date</u>	<u>As</u>
1	Stefanie Miller	Boise State	Nov 21	1, 2003	14
	Pam Palmer			3, 1982	
					1/
2		Ohio State			
	Tammy Stritenberger Leah Abla	South Carolina St Xavier	Mar 23	3, 1979 3, 1985	13
	Tammy Stritenberger Leah Abla	South Carolina St Xavier	Mar 23	3, 1979	13 13
<u>Hali</u>	Tammy Stritenberger Leah Abla	South Carolina St Xavier <u>Opponent</u>	Mar 23 Feb 28	3, 1979 3, 1985 <u>Date</u>	13 13 <u>As</u>
<u>Hali</u>	Tammy Stritenberger Leah Abla	South Carolina St Xavier	Mar 23 Feb 28	3, 1979 3, 1985	13 13 <u>As</u>
Hali Ste	Tammy Stritenberger Leah Abla f fanie Miller st Assist-to-Turnover	South Carolina St Xavier <u>Opponent</u> Boise State <b>Ratio</b>	Mar 23 Feb 28 Nov 21	3, 1979 3, 1985 <u>Date</u> 1, 2003	13 13 <u>As</u>
Halt Ster	Tammy Stritenberger Leah Abla f fanie Miller st Assist-to-Turnover eer (min 200 ast)	South Carolina St Xavier  Opponent Boise State  Ratio Seasons	Mar 23 Feb 28 Nov 21	3, 1979 3, 1985 <u>Date</u> 1, 2003	13 13 As
Halt Ster Bes Car	Tammy Stritenberger Leah Abla f fanie Miller st <b>Assist-to-Turnover</b> eer (min 200 ast) Tammy Stritenberger	South Carolina St Xavier <u>Opponent</u> Boise State <b>Ratio</b>	Mar 23 Feb 28 Nov 21	3, 1979 3, 1985 <u>Date</u> 1, 2003 <u>TO</u> 454	13 13 As
Halt Ster Bes Car	Tammy Stritenberger Leah Abla f fanie Miller st Assist-to-Turnover eer (min 200 ast)	South Carolina St Xavier  Opponent Boise State  Ratio Seasons	Mar 23 Feb 28 Nov 21	3, 1979 3, 1985 <u>Date</u> 1, 2003	13 13 As 9
Hali Ster Bes Can	Tammy Stritenberger Leah Abla f fanie Miller st <b>Assist-to-Turnover</b> eer (min 200 ast) Tammy Stritenberger	South Carolina St Xavier  Opponent Boise State  Ratio Seasons '77-81	Mar 23 Feb 28 Nov 23 <u>Ast</u> 593	3, 1979 3, 1985 <u>Date</u> 1, 2003 <u>TO</u> 454	13 13 As 9 Ratio 1.32
Hali Ster Bes Car 1 2 3	Tammy Stritenberger Leah Abla f fanie Miller st Assist-to-Turnover eer (min 200 ast) Tammy Stritenberger Stefanie Miller Shari Sauder	South Carolina St Xavier  Opponent Boise State  Ratio  Seasons '77-81 '99-04 '89-93	Mar 23 Feb 28 Nov 23 Ast 593 496 374	3, 1979 3, 1985 <u>Date</u> 1, 2003 <u>TO</u> 454 401 311	13 13 As 9 Ratio 1.33 1.24 1.20
Hali Ster Bes Can 1 2 3 4	Tammy Stritenberger Leah Abla f fanie Miller st Assist-to-Turnover eer (min 200 ast) Tammy Stritenberger Stefanie Miller Shari Sauder Shannon McFadden	South Carolina St Xavier  Opponent Boise State  Ratio  Seasons '77-81 '99-04 '89-93 '98-02	Mar 23 Feb 28 Nov 23 Ast 593 496 374 269	3, 1979 3, 1985 <u>Date</u> 1, 2003 <u>TO</u> 454 401 311 228	13 13 As 8 Ratio 1.3 1.2 1.20 1.18
Hall Ster Bes Car 1 2 3 4 5	Tammy Stritenberger Leah Abla  f fanie Miller  st Assist-to-Turnover eer (min 200 ast) Tammy Stritenberger Stefanie Miller Shari Sauder Shannon McFadden Sue Youngpeter	South Carolina St Xavier  Opponent Boise State  Ratio  Seasons '77-81 '99-04 '89-93 '98-02 '79-83	Mar 23 Feb 28 Nov 23 Ast 593 496 374 269 330	3, 1979 3, 1985 <u>Date</u> 1, 2003 <u>TO</u> 454 401 311 228 282	13 13 As S Ratio 1.33 1.24 1.20 1.18
Hali Ster Bes Car 1 2 3 4 5 6	Tammy Stritenberger Leah Abla  f fanie Miller  st Assist-to-Turnover eer (min 200 ast) Tammy Stritenberger Stefanie Miller Shari Sauder Shannon McFadden Sue Youngpeter Christi Hester	South Carolina St Xavier  **Opponent** Boise State  **Ratio**  **Seasons**	Mar 23 Feb 28 Nov 23 Ast 593 496 374 269 330 322	3, 1979 3, 1985 <u>Date</u> 1, 2003 <u>TO</u> 454 401 311 228 282 278	As (S) Ratio 1.3: 1.24 1.20 1.18 1.11 1.10
Hali Ster Bes Car 1 2 3 4 5 6	Tammy Stritenberger Leah Abla  f fanie Miller  st Assist-to-Turnover eer (min 200 ast) Tammy Stritenberger Stefanie Miller Shari Sauder Shannon McFadden Sue Youngpeter	South Carolina St Xavier  Opponent Boise State  Ratio  Seasons '77-81 '99-04 '89-93 '98-02 '79-83	Mar 23 Feb 28 Nov 23 Ast 593 496 374 269 330	3, 1979 3, 1985 <u>Date</u> 1, 2003 <u>TO</u> 454 401 311 228 282	As (S) Ratio 1.3: 1.24 1.20 1.18 1.11 1.10
Hali Ster Bes Car 1 2 3 4 5 6 7	Tammy Stritenberger Leah Abla  f fanie Miller  st Assist-to-Turnover eer (min 200 ast) Tammy Stritenberger Stefanie Miller Shari Sauder Shannon McFadden Sue Youngpeter Christi Hester	South Carolina St Xavier  **Opponent** Boise State  **Ratio**  **Seasons**	Mar 23 Feb 28 Nov 23 Ast 593 496 374 269 330 322	3, 1979 3, 1985 <u>Date</u> 1, 2003 <u>TO</u> 454 401 311 228 282 278	As As Ratio 1.32 1.24 1.15 1.16 1.14 1.16
### Hali Stering	Tammy Stritenberger Leah Abla  f fanie Miller  st Assist-to-Turnover eer (min 200 ast) Tammy Stritenberger Stefanie Miller Shari Sauder Shannon McFadden Sue Youngpeter Christi Hester Pam Palmer Pam Rasey	South Carolina St Xavier  **Opponent** Boise State  **Ratio**  **Seasons**	Mar 23 Feb 28 Nov 23 Ast 593 496 374 269 330 322 443	3, 1979 3, 1985 <u>Date</u> 1, 2003 <u>TO</u> 454 401 311 228 282 278 397 245	As Ratio 1.33 1.24 1.20 1.18 1.17 1.16 1.14 1.11
### Hali Stering	Tammy Stritenberger Leah Abla  f fanie Miller  st Assist-to-Turnover eer (min 200 ast) Tammy Stritenberger Stefanie Miller Shari Sauder Shannon McFadden Sue Youngpeter Christi Hester Pam Palmer	South Carolina St Xavier  **Opponent** Boise State  **Ratio**  **Seasons** *77-81* *99-04* *89-93* *98-02* *79-83* *96-00* *80-84*	Mar 23 Feb 28 Nov 23 Ast 593 496 374 269 330 322 443 271	3, 1979 3, 1985 <u>Date</u> 1, 2003 <u>TO</u> 454 401 311 228 282 278 397	As Ratio 1.33 1.24 1.15 1.16 1.14 1.15 1.00
Hali Ster Bes Car 1 2 3 4 5 6 7 8 9	Tammy Stritenberger Leah Abla  f fanie Miller  st Assist-to-Turnover eer (min 200 ast) Tammy Stritenberger Stefanie Miller Shari Sauder Shannon McFadden Sue Youngpeter Christi Hester Pam Palmer Pam Rasey Renee Miller Leah Abla	South Carolina St Xavier  **Opponent** Boise State  **Ratio**  **Seasons** *77-81* *99-04* *89-93* *98-02* *79-83* *96-00* *80-84* *86-90* *93-97* *81-85*	Mar 23 Feb 28 Nov 23 Ast 593 496 374 269 330 322 443 271 295 441	3, 1979 3, 1985 <u>Date</u> 1, 2003 <u>TO</u> 454 401 311 228 282 278 397 245 278 416	Ratio  As   Ratio  1.33  1.24  1.20  1.18  1.10  1.10  1.00
Halt Ster Ster 1 2 3 4 5 6 7 8 9 Sea	Tammy Stritenberger Leah Abla  f fanie Miller  st Assist-to-Turnover eer (min 200 ast) Tammy Stritenberger Stefanie Miller Shari Sauder Shannon McFadden Sue Youngpeter Christi Hester Pam Palmer Pam Rasey Renee Miller Leah Abla	South Carolina St Xavier  **Opponent** Boise State  **Ratio**  **Seasons** *77-81* *99-04* *89-93* *98-02* *79-83* *96-00* *80-84* *86-90* *93-97* *81-85*  **Season*  *Season*  *Season*	Mar 2: Feb 28 Nov 2: 496 374 269 330 322 443 271 295 441	3, 1979 3, 1985 <u>Date</u> 1, 2003 <u>TO</u> 454 401 311 228 282 278 397 245 278 416	Ratio 1.3  As §  Ratio 1.3  1.2  1.20  1.18  1.10  1.10  Ratio
Hall Ster 1 2 3 4 5 6 7 8 9	Tammy Stritenberger Leah Abla  f fanie Miller  st Assist-to-Turnover eer (min 200 ast) Tammy Stritenberger Stefanie Miller Shari Sauder Shannon McFadden Sue Youngpeter Christi Hester Pam Palmer Pam Rasey Renee Miller Leah Abla  soon (min 75 ast) Christi Hester	South Carolina St Xavier  **Opponent** Boise State  **Ratio**  **Seasons** *99-04 *89-93 *98-02 *79-83 *96-00 *80-84 *86-90 *93-97 *81-85 **Season** Sr *99-00	Mar 23 Feb 28 Nov 23 496 374 269 330 322 443 271 295 441 Ast 120	3, 1979 3, 1985 <u>Date</u> 1, 2003 <u>TO</u> 454 401 311 228 282 278 397 245 278 416 <u>TO</u> 57	13 13 As 9 Ratio 1.33 1.24 1.20 1.18 1.11 1.10 1.00 Ratio 2.13
Hall Ster 1 2 3 4 5 6 7 8 9	Tammy Stritenberger Leah Abla  f fanie Miller  st Assist-to-Turnover eer (min 200 ast) Tammy Stritenberger Stefanie Miller Shari Sauder Shannon McFadden Sue Youngpeter Christi Hester Pam Palmer Pam Rasey Renee Miller Leah Abla	South Carolina St Xavier  **Opponent** Boise State  **Ratio**  **Seasons** *77-81* *99-04* *89-93* *98-02* *79-83* *96-00* *80-84* *86-90* *93-97* *81-85*  **Season*  *Season*  *Season*	Mar 2: Feb 28 Nov 2: 496 374 269 330 322 443 271 295 441	3, 1979 3, 1985 <u>Date</u> 1, 2003 <u>TO</u> 454 401 311 228 282 278 397 245 278 416	13 13 As 9 Ratio 1.33 1.24 1.20 1.18 1.11 1.10 1.00 Ratio 2.13
Hall Ster Ster 1 2 3 4 5 6 7 8 9 Sea 1 2	Tammy Stritenberger Leah Abla  f fanie Miller  st Assist-to-Turnover eer (min 200 ast) Tammy Stritenberger Stefanie Miller Shari Sauder Shannon McFadden Sue Youngpeter Christi Hester Pam Palmer Pam Rasey Renee Miller Leah Abla  soon (min 75 ast) Christi Hester	South Carolina St Xavier  **Opponent** Boise State  **Ratio**  **Seasons** *99-04 *89-93 *98-02 *79-83 *96-00 *80-84 *86-90 *93-97 *81-85 **Season** Sr *99-00	Mar 23 Feb 28 Nov 23 496 374 269 330 322 443 271 295 441 Ast 120	3, 1979 3, 1985 <u>Date</u> 1, 2003 <u>TO</u> 454 401 311 228 282 278 397 245 278 416 <u>TO</u> 57	13 13 As § Ratio 1.33 1.24 1.20 1.18 1.11 1.00 1.00 Ratio 2.11 1.88
Hali Ster Bes Car 1 2 3 4 5 6 7 8 9 Sea 1 2 3	Tammy Stritenberger Leah Abla  f fanie Miller  st Assist-to-Turnover eer (min 200 ast) Tammy Stritenberger Stefanie Miller Shari Sauder Shannon McFadden Sue Youngpeter Christi Hester Pam Palmer Pam Rasey Renee Miller Leah Abla ason (min 75 ast) Christi Hester Renee Miller Shannon McFadden	South Carolina St Xavier  **Opponent** Boise State  **Ratio**  **Seasons**	Mar 23 Feb 28 Nov 23 496 374 269 330 322 443 271 295 441 120 102 85	3, 1979 3, 1985 <u>Date</u> 1, 2003 <u>TO</u> 454 401 311 228 282 278 397 245 278 416 <u>TO</u> 57 54 49	Ratio 1.3  As   Ratio 1.3  1.2  1.1  1.1  1.0  1.1  1.0  Ratio 2.1  1.88  1.7  1.7
Hali Ster Bes Car 1 2 3 4 5 6 7 8 9 Sea 1 2 3	Tammy Stritenberger Leah Abla  f fanie Miller  st Assist-to-Turnover eer (min 200 ast) Tammy Stritenberger Stefanie Miller Shari Sauder Shannon McFadden Sue Youngpeter Christi Hester Pam Palmer Pam Rasey Renee Miller Leah Abla  soon (min 75 ast) Christi Hester Renee Miller Shannon McFadden Shannon McFadden Shari Sauder	South Carolina St Xavier  **Opponent** Boise State  **Ratio**  **Seasons**	Mar 23 Feb 28 Nov 23 496 374 269 322 443 271 295 441 48t 120 102 85 107	3, 1979 3, 1985 <u>Date</u> 1, 2003 <u>TO</u> 454 401 311 228 2278 397 245 278 416 <u>TO</u> 57 54 49 64	Ratio 1.3  As   Ratio 1.3  1.2  1.1  1.1  1.0  Ratio 2.1  1.8  1.7  1.6  1.6
Hali Ster Bes Car 1 2 3 4 5 6 7 8 9 Sea 1 2 3 4	Tammy Stritenberger Leah Abla  f fanie Miller  st Assist-to-Turnover eer (min 200 ast) Tammy Stritenberger Stefanie Miller Shari Sauder Shannon McFadden Sue Youngpeter Christi Hester Pam Palmer Pam Rasey Renee Miller Leah Abla  scon (min 75 ast) Christi Hester Renee Miller Shannon McFadden Shannon McFadden Shannon McFadden Shannon McFadden Shari Sauder Chrissy Donovan	South Carolina St Xavier    Opponent	Mar 23 Feb 28 Nov 23 496 374 269 330 330 322 443 271 295 441 120 102 85 107 107	3, 1979 3, 1985 <u>Date</u> 1, 2003 <u>TO</u> 454 401 311 228 278 397 245 278 416 <u>TO</u> 57 54 49 64 64	Ass S  Ratic 1.33 1.22 1.20 1.18 1.11 1.10 1.10 1.00 Ratic 2.11 1.88 1.73 1.65 1.65
Hali Ster 1 2 3 4 5 6 7 8 9 Sea 1 2 3 4 5 6 7 8 9	Tammy Stritenberger Leah Abla  f fanie Miller  st Assist-to-Turnover eer (min 200 ast) Tammy Stritenberger Stefanie Miller Shari Sauder Shannon McFadden Sue Youngpeter Christi Hester Pam Palmer Pam Rasey Renee Miller Leah Abla  ason (min 75 ast) Christi Hester Renee Miller Shannon McFadden Sieson (min 75 ast) Christi Hester Renee Miller Christi Hester Renee Miller Shannon McFadden Shari Sauder Chrissy Donovan Tammy Stritenberger	South Carolina St Xavier    Opponent	Mar 23 Feb 28 Nov 23 496 374 269 330 222 441 295 441 120 102 85 107 107 208	3, 1979 3, 1985 <u>Date</u> 1, 2003 <u>TO</u> 454 401 311 228 282 278 397 245 278 416 <u>TO</u> 57 54 49 64 64 130	Ass S Ratio 1.33 1.24 1.20 1.18 1.11 1.10 1.00 Ratio 2.11 1.88 1.73 1.65 1.65 1.60
Hali Ster 1 2 3 4 5 6 7 8 9 Sea 1 2 3 4 6 7	Tammy Stritenberger Leah Abla  f fanie Miller  st Assist-to-Turnover eer (min 200 ast) Tammy Stritenberger Stefanie Miller Shari Sauder Shannon McFadden Sue Youngpeter Christi Hester Pam Palmer Pam Rasey Renee Miller Leah Abla  scon (min 75 ast) Christi Hester Renee Miller Shannon McFadden Shannon McFadden Shannon McFadden Shannon McFadden Shari Sauder Chrissy Donovan	South Carolina St Xavier    Opponent	Mar 23 Feb 28 Nov 23 496 374 269 330 330 322 443 271 295 441 120 102 85 107 107	3, 1979 3, 1985 <u>Date</u> 1, 2003 <u>TO</u> 454 401 311 228 278 397 245 278 416 <u>TO</u> 57 54 49 64 64	Assets 1.33 1.24 1.20 1.18 1.11 1.10 1.10 1.10 1.10 1.10 1.1
Hali Ster 1 2 3 4 5 6 7 8 9 Sea 1 2 3 4 6 7	Tammy Stritenberger Leah Abla  f fanie Miller  st Assist-to-Turnover eer (min 200 ast) Tammy Stritenberger Stefanie Miller Shari Sauder Shannon McFadden Sue Youngpeter Christi Hester Pam Palmer Pam Rasey Renee Miller Leah Abla  ason (min 75 ast) Christi Hester Renee Miller Shannon McFadden Sieson (min 75 ast) Christi Hester Renee Miller Christi Hester Renee Miller Shannon McFadden Shari Sauder Chrissy Donovan Tammy Stritenberger	South Carolina St Xavier    Opponent	Mar 23 Feb 28 Nov 23 496 374 269 330 222 441 295 441 120 102 85 107 107 208	3, 1979 3, 1985 <u>Date</u> 1, 2003 <u>TO</u> 454 401 311 228 282 278 397 245 278 416 <u>TO</u> 57 54 49 64 64 130	Assets 1.33 1.24 1.20 1.18 1.11 1.10 1.10 1.10 1.10 1.10 1.1
Hali Ster Bess Car 1 2 3 4 5 6 7 8 9	Tammy Stritenberger Leah Abla  f fanie Miller  st Assist-to-Turnover eer (min 200 ast) Tammy Stritenberger Stefanie Miller Shari Sauder Shannon McFadden Sue Youngpeter Christi Hester Pam Palmer Pam Rasey Renee Miller Leah Abla  ason (min 75 ast) Christi Hester Renee Miller Shannon McFadden Stefanie Miller Shannon McFadden Shari Sauder Chrissy Donovan Tammy Stritenberger Pam Palmer	South Carolina St Xavier    Opponent	Mar 23 Feb 28 Nov 23 496 374 269 330 322 443 271 295 441 120 102 85 107 107 208 179	3, 1979 3, 1985 <u>Date</u> 1, 2003 <u>TO</u> 454 401 311 228 282 278 397 245 278 416 <u>TO</u> 57 54 49 64 130 119	Ass Ratic 1.31 1.22 1.20 1.18 1.17 1.10 1.00 Ratic 2.11 1.88 1.73 1.67 1.67 1.67 1.67 1.67 1.67 1.47 1.39

	Fres	shmen Only (min 60 ast)	<u>Seasons</u>	<u>Ast</u>	<u>TO</u>	<u>Ratio</u>
ı	1	Rhonda Klette	'82-83	61	44	1.39
ı	2	Stefanie Miller	'99-00	74	71	1.04
ı	3	Anette Melvin	'86-87	67	69	0.97
ı		Pam Rasey	'86-87	67	69	0.97
ı		Tammy Stritenberger	'77-78	105	108	0.97
	6	Shannon McFadden	'98-99	88	97	0.91
	Hig	hest Assist Average				
ı	Car	<u>eer</u>	<u>Seasons</u>	<u>G</u>	<u>Asts</u>	<u>Avg</u>
ı	1	Tammy Stritenberger	'77-81	126	593	4.71
ı	2	Stefanie Miller	'99-04	119	496	4.17
ı	3	Cindy Frericks	'86-90	111	450	4.05
ı	4	Pam Palmer	'80-84	110	443	4.03
ı	5	Leah Abla	'81-85	110	441	4.01
ı	6	Beverly Crusoe	'77-80	105	358	3.41
ı	7	Shari Sauder	'89-93	110	374	3.40
ı	8	Christi Hester	'96-00	98	322	3.23
ı	9	Renee Miller	'93-97	107	295	2.76
	10	Sue Youngpeter	'79-83	123	330	2.68
	Sea	<u>nson</u>	<u>Season</u>	<u>G</u>	<u>Asts</u>	<u>Avg</u>
ı	1	Stefanie Miller	Sr '03-04	28	177	6.32
ı	2	Tammy Stritenberger	Sr '80-81	34	208	6.12
ı	3	Stefanie Miller	Sr '03-04	20	119	5.95
ı	4	Pam Palmer	Sr '83-84	31	179	5.77
ı	5	Leah Abla	Jr '83-84	31	166	5.35
ı	6	Tammy Stritenberger	So '78-79	36	177	4.92
ı	7	Shari Sauder	So '90-91	29	140	4.83
ı	8	Cindy Frericks	Sr '89-90	28	134	4.79
ı	9	Cindy Frericks	Jr '88-89	27	127	4.70
	10	Stefanie Miller	So '00-01	29	131	4.52
	Fres	shmen Only	<u>Season</u>	<u>G</u>	<u>Asts</u>	<u>Av</u> g
ı	1	Tammy Stritenberger	'77-78	31	105	3.39
	2	Christi Hester	'96-97	27	88	3.26
	3	Shannon McFadden	'98-99	28	88	3.14
ı	4	Leah Abla	'81-82	26	73	2.81
	5	Stefanie Miller	'99-00	29	74	2.55
ı		75 EE				

Yearly Lea	<u>ders</u>	<u>Class</u>	<u>G</u>	<u>Asts</u>	<u>Avg</u>
1977-78	Tammy Stritenberger	Fr	31	105	3.39
1978-79	Tammy Stritenberger	So	36	177	4.92
1979-80	Beverly Crusoe	Sr	38	164	4.32
1980-81	Tammy Stritenberger	Sr	34	208	6.12
1981-82	Sue Youngpeter	Jr	24	100	4.17
1982-83	Pam Palmer	Jr	30	117	3.90
1983-84	Pam Palmer	Sr	31	179	5.77
1984-85	Mary Byers	Jr	28	107	3.82
1985-86	Mary Byers	Sr	28	119	4.25
1986-87	Anette Melvin	Fr	28	67	2.39
	Pam Rasey	Fr	28	67	2.39
1987-88	Cindy Frericks	So	28	124	4.43
1988-89	Cindy Frericks	Jr	27	127	4.70
1989-90	Cindy Frericks	Sr	28	134	4.79
1990-91	Shari Sauder	So	29	140	4.83
1991-92	Shari Sauder	Jr	25	107	4.28
1992-93	Shari Sauder	Sr	28	96	3.43
1993-94	Janice Roberts	Jr	27	75	2.78
1994-95	Renee Miller	So	27	91	3.37
1995-96	Renee Miller	Jr	27	82	3.04
1996-97	Renee Miller	Sr	27	102	3.78
1997-98	Christi Hester	So	27	86	3.12
1998-99	Shannon McFadden	Fr	28	88	3.14
1999-00	Christi Hester	Sr	30	120	4.00
2000-01	Stefanie Miller	So	29	131	4.52
2001-02	Chrissy Donovan	Jr	28	107	3.82
2002-03	Stefanie Miller	Jr	27	94	3.48
2003-04	Stefanie Miller	Sr	28	177	6.32
2004-05	Terri Ramsey	Jr	28	81	2.89



 $\textbf{\textit{Tammy Stritenberger}} \text{ still owns the asssist mark at UD with 593 in 126 games. Stefanie \textit{Miller pulled into second place, but was still 97}$ assists short. Miller made a serious charge at Stritenberger's all-time career assist-to-turnover ratio record, but finished .07 behind.

79 2005-06 Dayton Basketball



# **INDIVIDUAL FIELD GOAL LEADERS**



.579

.571

.558

482

Most Field Goals Made	•				Mos	st Field Goals Attem	pted			
<u>Career</u>	<u>Seasons</u>	<u>FG</u>	<u>Att</u>	<u>Pct</u>	Care	<u>eer</u>	<u>Seasons</u>	<u>FG</u>	<u>Att</u>	<u>Pct</u>
1 Ann Meyers	'76-80	1051	1842	.571	1	Ann Meyers	'76-80	1051	1842	.571
2 Carol Lammers	'77-81	898	1656	.542	2	Carol Lammers	'77-81	898	1656	.542
3 Donna Burks	'80-84	769	1329	.579	3	Beverly Crusoe	'77-80	710	1548	.459
4 Beverly Crusoe	'77-80	710	1548	.459	4	Sandy Johnson	'73-77	598	1520	.393
5 Tammy Stritenberge	r '77-81	619	1456	.425	5	Tammy Stritenberger	'77-81	619	1456	.425
6 Theresa Yingling	'82-86	613	1184	.518	6	Donna Burks	'80-84	769	1329	.579
7 Sandy Johnson	'73-77	598	1520	.393	7	Michele Kruty	'84-88	567	1324	.428
8 Michele Kruty	'84-88	567	1324	.428	8	Natalie Hill	'90-94	464	1190	.390
9 Tobette Pleasant	'85-89	526	1072	.491	9	Theresa Yingling	'82-86	613	1184	.518
10 Natalie Hill	'90-94	464	1190	.390	10	Tobette Pleasant	'85-89	526	1072	.491
<u>Season</u>	<u>Season</u>	<u>FG</u>	<u>Att</u>	<u>Pct</u>	Sea	<u>son</u>	<u>Season</u>	<u>FG</u>	<u>Att</u>	<u>Pct</u>
1 Ann Meyers	Sr '79-80	309	486	.636	1	Beverly Crusoe	Sr '79-80	286	610	.469
2 Donna Burks	Sr '83-84	287	485	.592	2	Beverly Crusoe	Jr '78-79	243	549	.443
3 Beverly Crusoe	Sr '79-80	286	610	.469	3	Ann Meyers	Sr '79-80	309	486	.636
4 Carol Lammers	Sr '80-81	277	479	.578	4	Donna Burks	Sr '83-84	287	485	.592
5 Donna Burks	Jr '82-83	274	463	.592	5	Carol Lammers	Sr '80-81	277	479	.578
6 Carol Lammers	Jr '79-80	266	473	.562	6	Carol Lammers	Jr '79-80	266	473	.562
7 Ann Meyers	Jr '78-79	250	438	.575	7	Ann Meyers	Fr '76-77	246	469	.524
8 Ann Meyers	Fr '76-77	246	469	.524	8	Tammy Stritenberger	Sr '80-81	189	464	.407
Ann Meyers	So '77-78	246	449	.547	9	Donna Burks	Jr '82-83	274	463	.592
10 Beverly Crusoe	Jr '78-79	243	549	.443	10	Ann Meyers	So '77-78	246	449	.547
Freshmen Only	<u>Season</u>	<u>FG</u>	<u>Att</u>	<u>Pct</u>	Fres	hmen Only	<u>Season</u>	<u>FG</u>	<u>Att</u>	<u>Pc</u>
1 Ann Meyers	'76-77	246	469	.524	1	Ann Meyers	'76-77	246	469	.524
2 Carol Lammers	'77-78	164	306	.535	2	Carol Lammers	'77-78	164	306	.535
3 Theresa Yingling	'82-83	160	295	.542	4	Christi Hester	'96-97	135	301	.449
4 Christi Hester	'96-97	135	301	.449	5	Tammy Stritenberger	'77-78	125	296	.422
5 Tammy Stritenberge	r '77-78	125	296	.422	3	Theresa Yingling	'82-83	160	295	.542
<u>Game</u>	<u>Opponent</u>		<u>Date</u>	<u>FG</u>	Gan	<u>ne</u>	<u>Opponent</u>		<u>Date</u>	<u>At</u>
1 Donna Burks	Michigan	Dec 2	1, 1982	18	1	Pat Doubet	Ohio State	Feb 8	, 1969	35
Donna Burks	Cleveland State	Jan 1	7, 1984	18	2	Michele Kruty	Cleveland State	Feb 7	7, 1987	29
3 Michele Kruty	Cleveland State	Feb	7, 1987	17	3	Donna Burks	Michigan	Dec 21	, 1982	27
4 Ann Meyers	Salisbury State	Mar 2	3, 1977	15	4	Ann Meyers	Marshall	Feb 4	, 1980	26
Ann Meyers	Charleston		1980	15		Beverly Crusoe	Cal Poly	Mar 18	3, 1980	26
<u>Consecutive</u>	<u>Opponents</u>		<u>Season</u>	<u>FG</u>						
1 Ann Meyers	Defiance & Mt.St.	oseph's	1978-79	11						
Rhonda Klette	Evansville & Xavier	1	984-85	11						
Single-Game: 10, Krist	ty Hineline (Duaues	ne, Feb 7	7,2001)							

7,1987	17	3 Donna Burks	Michigan	Dec 21, 1982	27	Lisa Green	Detroit Fe
3, 1977	15	4 Ann Meyers	Marshall	Feb 4, 1980	26		
1980	15	Beverly Crusoe	Cal Poly	Mar 18, 1980	26	Yearly Leaders(min 50 fgm)	<u>Class</u>
						1976-77 Karen Mays	Frosh
•						4077 70 4 14	0 1

 $The \textit{ Flyers all-time leader in field goal percentage}, \textbf{\textit{Donna Burks}} \ \text{made 57.9 percent of her shots and posted a .592 FG\% in each a leader in field goal percentage}. \\$ of her final two seasons.



3	Steph	Smith		'92-96	269	482	.558
4	Carol I	ammers		'77-81	898	1656	.542
5	Anitra	Perry		'95-99	237	442	.536
6	Theres	sa Yingling		'82-86	613	1184	.518
7	Lisa G	reen		'88-92	393	781	.503
	Mary N	/lcDonald		'77-81	279	564	.495
9	Tobett	e Pleasant		'85-89	526	1072	.491
10	Cyndi	Stull		'99-04	263	539	.488
Sea	ason (m	nin. 100 fgm)		Season	FG	Att	Pct
1	Ann M		Sr	'79-80	309	486	.636
2	Donna	Burks	Sr	'83-84	287	485	.592
	Donna	Burks	Jr	'82-83	274	463	.592
4	Anitra	Perry	Ji	· '97-98	108	186	.581
5	Steph	Smith	Jr	'94-95	102	176	.580
6	Carol I	ammers	Sr	'80-81	277	479	.578
7	Ann M	eyers	Jr	'78-79	250	438	.575
8	Karen	Mays	Fr	'76-77	172	299	.575
9	Donna	Burks	So	'81-82	175	311	.563
Fre:	shmen	Only(min. 50 fgm	)	Season	<u>FG</u>	<u>Att</u>	<u>Pct</u>
1	Karen	Mays		'76-77	172	299	.575
2	Mary N	/lcDonald		'77-78	89	158	.563
3	Kathy	O'Brien		'83-84	58	104	.558
4	Theres	sa Yingling		'82-83	160	295	.542
5	Carol I	ammers		'77-78	164	306	.535
<u>Gar</u>	me (mir	n. 5 fgm)	<u>Op</u>	ponent		<u>Date</u>	FG/Att
1	Carol I	ammers	Ohio N	orthern	Feb 13	, 1978	6/6
2	Mary N	/lcDonald	M	arshall	Jan 10,	1981	6/6
	Sharo	n Curd	Eva	nsville	Feb 23,	1985	6/6
	Lisa G	reen		Detroit	Feb 23,	1991	6/6
<u>Yea</u>	arly Lead	ders(min 50 fgm)	!	<u>Class</u>	<u>FG</u>	<u>Att</u>	<u>Pct</u>
19	76-77	Karen Mays		Frosh	172	299	.575
	77-78	Ann Meyers		Soph		449	.547
	78-79	Ann Meyers		Junior		438	.575
	79-80	Ann Meyers		Senior		486	.636
	80-81	Carol Lammers		Senior		479	.578
	81-82	Donna Burks		Soph		311	.563
	82-83	Donna Burks		Junior		463	.592
	83-84	Donna Burks		Senior		485	.592
	84-85	Theresa Yingling		Junior		294	.489
	85-86	Theresa Yingling		Senior		271	.543
	86-87	Tobette Pleasant		Soph		220	.518
	87-88	Tobette Pleasant	Ī	Junior		355	.530
	88-89	Pam Rasey		Junior		256	.457
	89-90	Lisa Green		Soph		168	.482
	90-91	Lisa Green		Junior		300	.510
	91-92	Lisa Green		Senior		222	.532
	92-93	Julie Amold		Senior		325	.542
	93-94	Steph Smith		Soph		126	.563
	94-95	Steph Smith		Junior		176	.580
	95-96	Steph Smith		Senior		198	.561
	96-97	Christi Hester		Frosh		301	.449
	97-98	Anitra Perry	10	Junior		186	.581
	98-99	Helena Safariko Alena Martens	vd	Junior		116	.517
	99-00 00-01	Cyndi Stull		Soph		229 125	.511 .568
	00-01	Heather Haselm	an	Soph Junior		194	.479
	01-02	Cyndi Stull	ull	Junior		254	.479
	02-03	Angela Cape		Soph		182	.476
	04-05	Cara Wright		Junior		274	.533
201	U-T UJ	odia Wilgiit		Juliiol	140	214	.000

**Best Field Goal Accuracy** Career (min. 225 fgm)

1 Donna Burks

Ann Meyers

Steph Smith

<u>Seasons</u>

<u>FG</u>

'80-84 769 1329

'76-80 1051 1842

'92-96 269





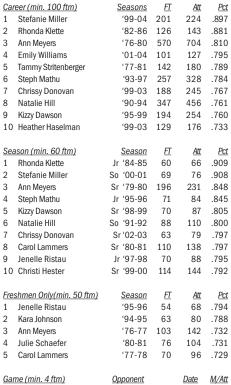
**Most Free Throws Attempted** 




# **INDIVIDUAL FREE THROW LEADERS**

Car	<u>eer</u>	<u>Seasons</u>	FT	<u>Att</u>	<u>Pct</u>	
1	Ann Meyers	'76-80	570	704	.810	
2	Carol Lammers	'77-81	355	495	.717	
3	Natalie Hill	'90-94	347	440	.789	
4	Donna Burks	'80-84	312	519	.601	
5	Christi Hester	'96-00	300	448	.669	
6	Steph Mathu	'93-97	257	328	.784	
7	Tobette Pleasant	'85-89	255	415	.614	
8	Beverly Crusoe	'77-80	207	318	.651	
9	Cindy Frericks	'86-90	205	312	.657	
	Leah Abla	'81-85	205	285	.719	
Sea	ason_	<u>Season</u>	<u>F</u> T	<u>Att</u>	<u>Pct</u>	
1	Ann Meyers	Sr '79-80	196	231	.848	
2	Ann Meyers	So '77-78	168	198	.848	
3	Donna Burks	Jr '82-83	115	183	.628	
4	Christi Hester	Sr '99-00	114	144	.792	
5	Natalie Hill	Sr '93-94	111	148	.750	
6	Carol Lammers	Sr '80-81	110	138	.797	
7	Ann Meyers	Fr '76-77	103	142	.725	
	Ann Meyers	Jr '78-79	103	133	.774	
9	Christi Hester	Fr '96-97	98	164	.598	
10	Leah Abla	Jr '83-84	97	125	.776	
Fres	shmen Only	<u>Season</u>	<u>FT</u>	<u>Att</u>	<u>Pct</u>	
1	Ann Meyers	'76-77	103	142	.848	
2	Christi Hester	'96-97	98	164	.598	
3	Natalie Hill	'90-91	82	116	.695	
4	Julie Schaefer	'80-81	76	104	.731	
5	Carol Lammers	'77-78	70	96	.729	
Gan	_	<u>Opponent</u>		<u>Date</u>	<u>F1</u>	
1	Carol Lammers	Miami	Jan 1	1, 1978	14	
Cor	secutive	<u>Opponents</u>		Season		
1	Kara Johnson	5-game span	game span 1994-95			

l	IVIO	St Fiee Illiows Atte	ilipteu			
	Car	<u>reer</u>	<u>Seasons</u>	<u>FT</u>	<u>Att</u>	<u>Pct</u>
	1	Ann Meyers	'76-80	570	704	.810
	2	Donna Burks	'80-84	312	519	.601
	3	Carol Lammers	'77-81	355	495	.717
	4	Christi Hester	'96-00	300	448	.669
l	5	Natalie Hill	'90-94	347	440	.789
	6	Tobette Pleasant	'85-89	255	415	.614
	7	Steph Mathu	'93-97	257	328	.784
	8	Beverly Crusoe	'77-80	207	318	.651
	9	Michele Kruty	'84-88	203	315	.644
	10	Cindy Frericks	'86-90	205	312	.657
	Car		C		444	Det
		ason Ann Maurin	<u>Season</u> Sr '79-80	<u>FT</u>	<u>Att</u>	<u>Pct</u>
	1	Ann Meyers	So '77-78	196	231	.848
	3	Ann Meyers		168	198	.848
		Donna Burks	Jr '82-83	115	183	.628
	4	Donna Burks	Sr '83-84	95	170	.559
	5	Christi Hester	Fr '96-97	98	164	.598
	6	Natalie Hill	Sr '93-94	111	148	.750
	7	Christi Hester	Sr '99-00	114	144	.792
	8	Ann Meyers	Fr '76-77	103	142	.725
	9	Carol Lammers	Jr '79-80	88	140	.632
	10	Carol Lammers	Sr '80-81	110	138	.797
	Fre	shmen Only	<u>Season</u>	<u>FT</u>	<u>Att</u>	<u>Pct</u>
	1	Christi Hester	'96-97	98	164	.598
	2	Ann Meyers	'76-77	103	142	.732
	3	Natalie Hill	'90-91	82	118	.695
	4	Julie Schaefer	'80-81	76	104	.731
	5	Carol Lammers	'77-78	70	96	.729
	Co	ma	Oppopopt		Doto	Λ++
	<u>Gar</u>	_	<u>Opponent</u>	lan 10	<u>Date</u>	<u>Att</u>
		Christi Hester	Virginia Tech		8, 1997	19
	2	Carol Lammers	Miami		1,1978	16
	3	Donna Burks	North Dakota St	Dec 29	9, 1983	16
	Bes	st Free Throw Accur	асу			
	Car	reer (min. 100 ftm)	Seasons	<u>FT</u>	<u>Att</u>	<u>Pct</u>
	1	Stefanie Miller	'99-04	201	224	.897
	2	Rhonda Klette	'82-86	126	143	.881
	3	Ann Meyers	'76-80	570	704	.810
l	4	Emily Williams	'01-04	101	127	.795





**Rhonda Klette** missed just six of 66 free throws her junior season and is second all-time in free-throw percentage at UD.

Yearly Lea	ders(min 50 fgm)	<u>Class</u>	FG	<u>Att</u>	<u>Pct</u>
1976-77	Ann Meyers	Frosh	103	142	.725
1977-78	Ann Meyers	Soph	168	198	.848
1978-79	Ann Meyers	Junior	103	133	.774
1979-80	Ann Meyers	Senior	196	231	.848
1980-81	Carol Lammers	Senior	110	138	.797
1981-82	Sharon Curd	Frosh	54	86	.628
1982-83	Donna Burks	Junior	115	183	.628
1983-84	Leah Abla	Junior	97	125	.776
1984-85	Rhonda Klette	Junior	60	66	.909
1985-86	Mary Byers	Senior	43	52	.827
1986-87	Michele Kruty	Junior	57	84	.676
1987-88	Tobette Pleasant	Junior	85	124	.685
1988-89	Tobette Pleasant	Senior	68	111	.613
1989-90	Cindy Frericks	Senior	83	109	.761
1990-91	Natalie Hill	Frosh	82	118	.684
1991-92	Natalie Hill	Soph	88	110	.800
1992-93	Jennifer Meineke	Senior	95	130	.731
1993-94	Natalie Hill	Senior	111	148	.750
1994-95	Kara Johnson	Frosh	63	80	.788
1995-96	Steph Mathu	Junior	71	84	.845
1996-97	Jenelle Ristau	Frosh	54	68	.794
1997-98	Jenelle Ristau	Soph	70	88	.795
1998-99	Kizzy Dawson	Senior	70	87	.805
1999-00	Christi Hester	Senior	114	144	.792
2000-01	Stefanie Miller	Soph	69	76	.908
2001-02	Heather Haselman	Junior	59	71	.831
2002-03	Stefanie Miller	Junior	52	57	.912
2003-04	Stefanie Miller	Senior	41	48	.854
2004-05	Emily Williams	Senior	56	69	.812




2005-06 Dayton Basketball 81

Northwestern Jan 24, 1981 12/12 Fordham Jan 31, 2003 10/10

1 Carol Lammers

Stefanie Miller





82

05-2107\_gut

# **INDIVIDUAL THREE-POINT LEADERS**



<u>Pct</u>

581 .380

205 .370

266 .349

172 .349

392 .347

286 .346

180 .344

М	ost Three-Pointers Mad	e					Mo	st Three-Pointers A	ttempted				
Cá	<u>areer</u>		<u>Seasons</u>	<u>3Pt</u>	<u>Att</u>	<u>Pct</u>	Car	<u>reer</u>		<u>Seasons</u>	3Pt	<u>Att</u>	Po
1	Stefanie Miller		'99-04	221	581	.380	1	Stefanie Miller		'99-04	221	581	.380
2	Steph Mathu		'93-97	175	531	.330	2	Steph Mathu		'93-97	175	531	.330
3	Chrissy Donovan		'99-03	136	392	.347	3	Chrissy Donovan		'99-03	136	392	.34
4	Shari Sauder		'89-93	99	286	.346	4	Emily Williams		'01-05	96	320	.300
5	Emily Williams		'01-05	96	320	.300	5	Shari Sauder		'89-93	99	286	.346
6	Sarah Allen		'01-03	93	266	.349	6	Sarah Allen		'01-03	93	266	.349
7	Christi Hester		'96-00	76	205	.370	7	Natalie Hill		'90-94	75	245	.306
8	Natalie Hill		'90-94	75	245	.306	8	Sarah Schloss		'98-03	73	240	.304
9	Sarah Schloss		'98-03	73	240	.304	9	Emily Williams		'01-04	68	218	.312
10	D Emily Williams		'01-04	66	214	.308	10	Christi Hester		'96-00	76	205	.37
Se	<u>eason</u>		<u>Season</u>	<u>3Pt</u>	<u>Att</u>	<u>Pct</u>	Sea	ason_		Season	<u>3Pt</u>	<u>Att</u>	<u>Pc</u>
1	Stefanie Miller	Sr	'03-04	69	208	.332	1	Stefanie Miller	Sr	'03-04	69	208	.332
2	Stefanie Miller	Jr	'02-03	62	148	.419	2	Steph Mathu	Sr	'96-97	60	177	.339
3	Steph Mathu	Sr	'96-97	60	177	.339	3	Steph Mathu	So	'94-95	53	154	.344
4	Steph Mathu	So	'94-95	53	154	.344	4	Stefanie Miller	Jr	'02-03	62	148	.419
5	Sarah Allen	Jr	'01-02	52	137	.380	5	Stefanie Miller	Sr	'03-04	55	146	.37
6	Chrissy Donovan	So	'01-02	47	117	.402	6	Steph Mathu	Jr	'95-96	43	139	.309
7	Steph Mathu	Jr	'95-96	43	139	.309	7	Sarah Allen	Jr	'01-02	52	137	.380
8	Natalie Hill	Sr	'93-94	42	119	.353	8	Chrissy Donovan	Jr	'01-02	41	131	.313
9	Sarah Allen	Sr	'02-03	41	129	.318	9	Sarah Allen	Sr	'02-03	41	129	.318
	Chrissy Donovan	Jr	'00-01	41	131	.313	10	Natalie Hill	Sr	'93-94	42	119	.353
<u>Fr</u>	eshmen Only		<u>Season</u>	<u>3Pt</u>	<u>Att</u>	<u>Pct</u>	Fre:	shmen Only		Season	<u>3Pt</u>	<u>Att</u>	<u>Pc</u>
1	Stefanie Miller		'99-00	37	77	.481	1	Jennifer Strong		'03-04	21	88	.239
2	Kizzy Dawson		'95-96	29	74	.392	2	Jenelle Ristau		'95-96	25	86	.29
3	Sarah Schloss		'98-99	27	80	.338	3	Sarah Schloss		'98-99	27	80	.338
4	Jenelle Ristau		'95-96	25	86	.291	4	Stefanie Miller		'99-00	37	77	.483
5	Steph Mathu		'93-94	24	65	.369	5	Kizzy Dawson		'95-96	29	74	.392
6	Emily Williams		'01-02	23	64	.359							
							Gar	<u>ne</u>	9	<u>Opponent</u>		<u>Date</u>	<u>A</u> i
Gá	<u>ame</u>	<u>(</u>	<u>Opponent</u>		<u>Date</u>	<u>3Pt</u>	1	Stefanie Miller	Massa	chusetts	Jan 11	, 2004	16
1	Stefanie Miller		Xavier		0, 2004	7	2	Stefanie Miller	Geo. Wa	shington	Feb 15,	2004	12
	Stefanie Miller	Massa	chusetts	Jan 1	1,2004	7	3	Six with 11					
	Steph Mathu	Sa	int Louis	Jan 9	9, 1995	7							
4	Four with six						1						

empteu					"	est illiee-ruilit Accu
	<u>Seasons</u>	<u>3Pt</u>	<u>Att</u>	<u>Pct</u>	<u>C</u>	Career (min. 50 3pm)
	'99-04	221	581	.380	1	Stefanie Miller
	'93-97	175	531	.330	2	Christi Hester
	'99-03	136	392	.347	3	Sarah Allen
	'01-05	96	320	.300		Kizzy Dawson
	'89-93	99	286	.346	5	Chrissy Donovan
	'01-03	93	266	.349	6	Shari Sauder
	'90-94	75	245	.306	7	Jenelle Ristau
	'98-03	73	240	.304	8	Steph Mathu
	'01-04	68	218	.312	9	Emily Williams
	'96-00	76	205	.371	1	0 Natalie Hill
	Season	<u>3Pt</u>	<u>Att</u>	<u>Pct</u>	<u>s</u>	Season (min. 20 3pm)
Sr	'03-04	69	208	.332	1	Stefanie Miller
Sr	'96-97	60	177	.339	2	Christi Hester
So	'94-95	53	154	.344	3	Stefanie Miller
Jr	'02-03	62	148	.419	4	Chrissy Donovan
Sr	'03-04	55	146	.377	5	Kizzy Dawson
Jr	'95-96	43	139	.309	6	Jenelle Ristau
Jr	'01-02	52	137	.380	7	Sarah Allen
Jr	'01-02	41	131	.313	8	Steph Mathu
Sr	'02-03	41	129	.318	9	Emily Williams
Sr	'93-94	42	119	.353	1	0 Lyndsey DeWitt
	<u>Season</u>	<u>3Pt</u>	<u>Att</u>	<u>Pct</u>	E	reshmen Only (min. 20
	'03-04	21	88	.239	1	Stefanie Miller
	'95-96	25	86	.291	2	Kizzy Dawson
	'98-99	27	80	.338	3	Steph Mathu
	'99-00	37	77	.481	4	Emily Williams
	'95-96	29	74	.392	5	Christi Hester
<u>(</u>	<u>Opponent</u>		<u>Date</u>	<u>Att</u>	G	Game (min. 43pm)
Massa	chusetts	Jan 11	, 2004	16	1	Victoria Jones
Geo. Wa	shington	Feb 15,	2004	12	2	Steph Mathu
					_	early Leaders
					1	987-88 Pam Rasey
_					1	988-89 Fileen Stein

4	Four with six
The second second	
THE RESERVE	
A DESCRIPTION OF THE PERSON OF	20
The second second	

**Stefanie Miller** tops UD's charts in threes made in a career, in a season and in a game. No Flyer connected on a better percentage of her threes than

9	Emily	Williams		'01-04	68	218	.312
10	Natali	e Hill		'90-94	75	245	.306
0		· · · · · · · · · · · · · · · · · · ·		0	204	444	
	•	nin. 20 3pm)	F	Season 100,00	<u>3Pt</u>	<u>Att</u>	<u>Pc</u>
1		nie Miller i Hester	Fr Sr	'99-00 '00 00	37 24	77 57	.481
				'99-00 '02-03			.421
3		nie Miller	Jr So	'02-03 '00-01	62 47	148 117	.419
5		y Donovan Dawson	Fr	·95-96	29	74	.402
6		e Ristau	So	95-96	36	93	.387
7	Sarah		Jr	·01-02	52	137	.380
8		Mathu	Fr	·93-94	24	65	.369
9		Williams	Fr	01-02	23	64	.359
10	,	ey DeWitt	So	01-02	23 27	77	.351
10	Lynus	ey Devvill	30	03-04	21	11	.331
Fres	shmen	Only (min. 20	3pm)	<u>Season</u>	<u>3Pt</u>	<u>Att</u>	Pci
1	Stefar	nie Miller		'99-00	37	77	.481
2	Kizzy [	Dawson		'95-96	29	74	.392
3	Steph	Mathu		'93-94	24	65	.369
4	Emily	Williams		'01-02	23	64	.359
5	Christ	i Hester		'96-97	22	62	.355
Gar	me (mii	n. 4 3pm)	Opponen	t		Date	3/A
		Jones	UTEP	<u>-</u>	Nov 25	5, 2000	6/6
	Steph N		Cincinna	ti		l, 1994	4/4
						,	,
	rly Lea			<u>Class</u>	<u>3Pt</u>	<u>Att</u>	<u>Pc</u>
	37-88	Pam Rasey		Soph	10	24	.417
	88-89	Eileen Stein		Soph	10	28	.357
	89-90	Shari Sauder		Frosh	12	38	.316
	90-91	Shari Sauder		Soph	24	73	.329
	91-92	Shari Saudei		Junior	34	90	.378
	92-93	Shari Sauder	r	Senior	29	85	.341
	93-94	Natalie Hill		Senior	42	119	.353
	94-95	Steph Mathu		Soph	53	154	.344
	95-96	Steph Mathu		Junior	43	139	.360
	96-97	Steph Mathu		Senior	55	173	.318
	97-98	Jenelle Rista		Soph	36	93	.387
	98-99	Sarah Schlo		Frosh	27	80	.338
	99-00	Stefanie Mill		Frosh	37	77	.481
	00-01	Chrissy Dono	ovan	Soph	47	117	.402
	01-02	Sarah Allen		Junior	52	137	.380
	02-03	Stefanie Mill		Junior	62	148	.419
	03-04	Stefanie Mill		Senior	69	208	.332
200	04-05	Emily Willian	ns	Senior	28	102	.275

**Best Three-Point Accuracy** 

<u>Seasons</u>

'96-00

'01-03

'95-99

'96-98

'99-04 221

'99-03 136

'89-93 99

'93-97 175

<u>3Pt</u>

76

93

60

62

Miller, who also leads in free-throw percentage.

82





# **INDIVIDUAL DEFENSIVE LEADERS**

9 Leah Abla

Mark Divided Cha					
Most Blocked Sho		0	DU	4	
<u>Career</u>	Seasons	<u>G</u>	<u>BIks</u>	<u>Avg</u>	
1 Michele Kruty	'84-88	107	222	2.07	
2 Kathy O' Brien		103	108	1.05	
3 Theresa Yingli	O .	116	99	0.85	
4 Steph Smith	92-96	92	86	0.93	
5 Tobette Pleasa		110	59	0.54	
6 Kaihra Goodm		83	54	0.65	
7 RaeLynn McIn		112	53	0.47	
8 Julie Arnold	'89-93	110	45	0.41	
Bonnie Quellh		80	45	0.56	
10 Shannon Pote	90-92	57	41	0.72	
	•		D.II		
<u>Season</u>	Season	<u>G</u>	BIks	<u>Avg</u>	
1 Michele Kruty	Sr '87-88	25	85	3.40	
2 Michele Kruty	Jr '86-87	28	78	2.78	
3 Kathy O'Brien	Sr '86-87	28	44	1.57	
4 Michele Kruty	So '85-86	28	42	1.50	
5 Kathy O'Brien	Jr '85-86	28	40	1.43	
6 Steph Smith	Jr '94-95	26	29	1.12	
Theresa Yingli	O .	28	29	1.04	
8 Shannon Pote		28	28	1.00	
Steph Smith	So '93-94	27	28	1.04	
Theresa Yingli	ng So '83-84	31	28	0.90	
Freshmen Only	Season	G	Blks	Auros	
1 Theresa Yingli		<u>u</u> 29	<u>DIKS</u>	<u>Avg</u> 0.76	
2 Nikki Oakland	O .	28	21	0.76	
	'84-85 '83-84	26	15	0.58	
4 Kathy O'Brien	'83-84	28	13	0.46	
5 Julie Schaefer	'80-81	34	12	0.35	
Game	Opponent		Date	Blks	
1 Michele Kruty	Ball State	Dec 5	Dec 5, 1987		
2 Michele Kruty	Toledo				
Highest Blocked	onot Average				

Highest Blocked Shot Averag	е
-----------------------------	---

<u>Car</u>	<u>reer</u>	<u>Seasons</u>	<u>G</u>	<u>Blks</u>	<u>Avg</u>
1	Michele Kruty	'84-88	107	222	2.07
2	Kathy O'Brien	'83-87	103	108	1.05
3	Steph Smith	'92-96	92	86	0.93
4	Theresa Yingling	'82-86	116	99	0.85
5	Shannon Potee	'90-92	57	41	0.72
6	Kaihra Goodman	'87-91	83	54	0.65
7	Bonnie Quellhorst	'90-94	80	45	0.56
8	Tobette Pleasant	'85-89	110	59	0.54
9	RaeLynn McIntosh	'97-01	112	53	0.47
10	Julie Arnold	'89-93	110	45	0.41



**Bererly Crusoe** is UD's all-time steal leader, racking up over 200 more than any other Flyer in just three seasons. She owns the top three single-

83

<u>Season</u>		<u>Season</u>	<u>G</u>	<u>BIKS</u>	<u>Avg</u>
1	ele Kruty	Sr '87-88	25	85	3.40
1	ele Kruty	Jr '86-87	28	78	2.78
1 ,	O'Brien	Sr '86-97	28	44	1.57
1	ele Kruty	So '85-86	28	42	1.50
	O'Brien	Jr '85-86	28	40	1.43
	Smith	Jr '94-95	26	29	1.12
7 Steph	Smith	So '93-94	27	28	1.04
1	sa Yingling	Jr '84-85	28	29	1.04
1	non Potee	Sr '91-92	28	28	1.00
Steph	Smith	Sr '95-96	23	23	1.00
Freshmen		<u>Season</u>	<u>G</u>	<u>Blks</u>	<u>Avg</u>
	sa Yingling	'82-83	29	22	0.76
1	Oakland	'04-05	28	21	0.75
1	ele Kruty	'84-85	26	15	0.58
	O'Brien	'83-84	28	13	0.46
5 Sarah	n Schloss	'98-99	28	11	0.39
Yearly Lea	<u>iders</u>	<u>Class</u>	<u>G</u>	<u>Blks</u>	<u>Av</u> g
1980-81	Yvonne Anderson	Senior	32	21	0.66
1981-82		Senior	27	14	0.52
1	Theresa Yingling	Frosh	29	22	0.75
1983-84	0 0	Soph	31	28	0.90
1984-85	0 0	Junior	28	29	1.04
1985-86		Soph	28	42	1.50
1986-87		Junior	28	78	2.78
1987-88		Senior	25	85	3.40
1988-89		Senior	27	19	0.70
1989-90		Junior	28	17	0.61
1990-91		Senior	24	16	0.67
	Julie Arnold	Soph	29	16	0.55
1991-92		Senior	28	28	1.00
1992-93		Senior	27	14	0.52
1993-94		Soph	27	28	1.04
1994-95		Junior	26	29	1.12
1995-96		Senior	23	23	1.00
1996-97	Jenelle Ristau	Frosh	27	10	0.37
	Janette Jaques	Frosh	27	10	0.37
1997-98	Keeoma Wardford	Senior	26	17	0.65
1998-99		Junior	28	21	0.75
1999-00		Senior	30	12	0.40
2000-01			29	15	0.52
2001-02		Junior	21	10	0.48
0000	Kristy Hineline	Senior	28	10	0.36
2002-03		Senior	28	10	0.36
2003-04	0	Soph	28	12	0.43
2004-05	Cara Wright	Junior	28	24	0.86
Most Stea	als				

Ca	<u>reer</u>	
1	Beverly Crusoe	
2	Tammy Stritenberger	

-	Develly Gladee	11 00	100	100	1.10	
2	Tammy Stritenberger	'77-81	126	222	1.76	
3	Stefanie Miller	'99-04	119	189	1.59	
4	Carol Lammers	'77-81	139	177	1.27	
	Ann Meyers	'76-80	126	177	1.40	
6	Cindy Frericks	'86-90	111	156	1.41	
	Natalie Hill	'90-94	107	156	1.46	
8	Shari Sauder	'89-93	110	152	1.38	
9	Anette Melvin	'86-90	110	151	1.37	
10	Tobette Pleasant	'85-89	90	150	1.67	
Sea	<u>ason</u>	<u>Season</u>	<u>G</u>	<u>Stls</u>	<u>Avg</u>	
1	Beverly Crusoe	Jr '78-79	36	193	5.36	
2	Beverly Crusoe	Sr '79-80	38	179	4.71	
3	Beverly Crusoe	So '77-78	31	96	3.10	
4	Tammy Stritenberger	So '78-79	36	87	2.42	
5	Liz Hoffman	'78-79	31	76	2.45	
6	Tobette Pleasant	Sr '88-89	27	66	2.44	
7	Stefanie Miller	So '00-01	29	63	2.17	
8	Carol Lammers	So '78-79	36	62	1.72	
9	Christi Hester	Sr '99-00	29	60	2.07	
10	Julie Johnson	'78-79	31	59	1.90	

<u>Seasons</u>

'77-80 105

<u>G</u> <u>Stls</u>

468 4.46

<u>Avg</u>

Fre	shmen Only	nen Only <u>Season</u> <u>G</u> <u>Stls</u>		<u>Avg</u>	
1	Julie Johnson	'78-79	36	59	1.63
2	Tammy Stritenberge	r '77-78	31	48	1.55
3	Pat Hoffman	'77-78	31	42	1.35
4	Sharon Curd	'81-82	27	38	1.41
	Stefanie Miller	'99-00	29	38	1.31
Ga	<u>me</u>	<u>Opponent</u>		<u>Date</u>	Stls
1	Beverly Crusoe	Michigan	Jan 8	3, 1979	12

Hig	Highest Steal Average									
Ca	<u>reer</u>	<u>Seasons</u>	<u>G</u>	<u>Stls</u>	<u>Avg</u>					
1	Beverly Crusoe	'77-80	105	468	4.46					
2	Tammy Stritenberger	'77-81	126	222	1.76					
3	Stefanie Miller	'99-04	119	189	1.59					
4	Natalie Hill	'90-94	107	156	1.46					
5	Cindy Frericks	'86-90	111	156	1.41					
6	Ann Meyers	'76-80	126	177	1.40					
7	Shari Sauder	'89-93	110	152	1.38					
8	Anette Melvin	'86-90	110	151	1.37					

'81-85 110

146 1.33

10	Carol Lammers	'77-81	139	177	1.27
Se	ason_	Season	<u>G</u>	Stls	Avg
1	Beverly Crusoe	Jr '78-79	36	193	5.36
2	Beverly Crusoe	Sr '79-80	38	179	4.71
3	Beverly Crusoe	So '77-78	31	96	3.10
4	Liz Hoffman	'78-79	31	76	2.45
5	Tobette Pleasant	Sr '88-89	27	66	2.44
6	Tammy Stritenberger	So '78-79	36	87	2.42
7	Stefanie Miller	So '00-01	29	63	2.17
8	Christi Hester	Sr '99-00	30	60	2.00
9	Julie Johnson	'78-79	31	59	1.90
10	Carol Lammers	So '78-79	36	62	1.72
Fre	shmen Onlv	Season	G	Stls	Avg

r restrictionly		<u> </u>	<u>u</u>	003	/ws
1	Tammy Stritenberger	'77-78	31	48	1.55
2	Christi Hester	'96-97	27	37	1.37
3	Anette Melvin	'86-87	28	37	1.32
4	Stefanie Miller	'99-00	29	38	1.31
5 Cindy Frericks		'86-87	28	36	1.29
Yea	arly Leaders	<u>Class</u>	<u>G</u>	<u>StIs</u>	Ave
19	77-78 Beverly Crusoe	Soph	31	96	3.10
19	78-79 Beverly Crusoe	Junior	36	193	5.36
10	70_80 Reverly Crucos	Senior	3.8	170	4 71

1978-79	Beverly Crusoe	Junior	36	193	5.36
1979-80	Beverly Crusoe	Senior	38	179	4.71
1980-81	Tammy Stritenberger	Senior	34	50	1.47
1981-82	Debbie Wilson	Senior	27	46	1.70
1982-83	Sharon Curd	Soph	30	51	1.70
1983-84	Leah Abla	Junior	31	48	1.55
1984-85	Leah Abla	Senior	25	36	1.44
1985-86	Cheryl Dickerson	Senior	28	41	1.46
1986-87	Anette Melvin	Frosh	28	37	1.32
1987-88	Tobette Pleasant	Junior	28	53	1.89
1988-89	Tobette Pleasant	Senior	27	66	2.44
1989-90	Anette Melvin	Senior	28	48	1.71
1990-91	Shari Sauder	Soph	29	45	1.55
1991-92	Shari Sauder	Junior	25	44	1.76
1992-93	Natalie Hill	Junior	26	49	1.88
1993-94	Natalie Hill	Senior	27	44	1.63
1994-95	Renee Miller	Soph	27	33	1.22
1995-96	Renee Miller	Junior	27	26	0.96

1996-97 Renee Miller Senior 27 45 1.67 1997-98 Kizzy Dawson 27 32 1.19 Senior 1998-99 Sarah Schloss Frosh 28 35 1.25 1999-00 Christi Hester Senior 30 60 2.00 2000-01 Stefanie Miller Soph 63 2.17 2001-02 Marnina Sullivan Junior 27 41 1.52 2002-03 Sarah Schloss Senior 28 44 1.57 2003-04 Stefanie Miller Senior 28 44 1.57 2004-05 Emily Williams Senior 28 43 1.54

2005-06 Dayton Basketball





05-2107\_gut



# **INDIVIDUAL SERVICE LEADERS**



Most Games	Played	•			
<u>Career</u>		<u>Seasons</u>			4.0
1 Carol Lam		'77-81			13
2 Mary McD		'77-81			12
3 Ann Meye		'76-80			12
,	ritenberger	'77-81			12
5 Sue Youn		'79-83			12
6 Stefanie I	Miller	'99-04			1:
7 Sarah Scl	hloss	'98-03			1:
8 Theresa Y	ingling	'82-86			1
9 Pat Hoffm	an	'77-81			1:
10 Leah Abla		'81-85			1:
RaeLynn	McIntosh	'97-01			1:
<u>Season</u>		<u>Seasons</u>			
1 Beverly C	rusoe	'80-81			3
Carol Lan	nmers	'80-81			3
<u>Consecutive</u>		<u>Seasons</u>			
1 Carol Larr	nmers	'77-81			13
Most Minute	s Played (sind	ce 1981)			
<u>Career</u>		Seasons	<u>G</u>	<u>Min</u>	
<ol> <li>Stefanie I</li> </ol>		'99-04	119		31
2 Leah Abla		'81-85	112	3385	30
3 Cindy Fre	ricks	'86-90	111	3314	29
4 Natalie H	ill	'90-94	107	3096	28
5 Shari Sau	der	'89-93	110	2978	27
6 Pam Rase	ev	'86-90	111	2920	26
7 Renee Mi	•	'93-97	107		
8 Donna Bu		'80-84	107		
9 Michele K		'84-88		2760	
10 Tobette Pl	,	·85-89	110	2692	24
C		Canan	0	A dim	
<u>Season</u> 1 Leah Abla		<u>Season</u> Jr '83-84	<u>G</u> 31	<u>Min</u> 1077	<u>A</u> 34
2 Stefanie I		Sr '03-04	28	1049	37
3 Mary Byer		Sr '84-85	28	1012	36
4 Donna Bu		Jr '82-83	30	996	33
5 Debbie W		Sr '81-82	27	991	36
6 Pam Palm	er	Sr '83-84	31	973	31
7 Shari Sau	der	So '90-91	29	963	33
8 Donna Bu	ırks	Sr '83-84	31	951	30
9 Julie Arno	ld	Sr '92-93	27	924	34
Stefanie I	Miller	So '00-01	29	924	31
Freshmen Only	<u>/</u>	Season	<u>G</u>	<u>Min</u>	Α
1 Shannon	McFadden	'98-99	28	806	28
2 Pam Rase		'86-87	28	792	28
Jennifer S		'03-04	28	792	28
4 Cindy Fre	-	'86-87	28	767	27
5 Christi He		'96-97	27	762	
Most Minutes	Day Cama				
Most Minutes <u>Career</u>	rei Gaille	<u>Seasons</u>	<u>G</u>	<u>Min</u>	A
1 Stefanie I	Miller	'99-04	119	3724	31
2 Leah Abla		'81-85	112	3385	30
3 Cindy Fre		'86-90	111	3314	29
4 Natalie H		'90-94	107	3096	28
4 Natalle fi 5 Shari Sau					27
		'89-93 '06.00	110		
6 Christi He		'96-00 '02-07	98		26
7 Renee Mi		'93-97	107	2850	26
8 Donna Bu		'80-84	107	2839	26
9 Pam Rase	ey	'86-90	111	2920	26
10 Michele K	ruty	'84-88	107	2760	25
<u>Season</u>		<u>Season</u>	<u>G</u>	<u>Min</u>	A
1 Stefanie I	Miller	Sr '03-04	28	1049	37
2 Debbie W	ilson	Sr '81-82	27	991	36
3 Mary Byer		Sr '84-85	28	1012	36
4 Sue Youn		Jr '81-82	24	852	35
5 Leah Abla		Jr '83-84	31	1077	34
6 Julie Arno		Sr '92-93	27	924	34
7 Tobette Pl		Sr '88-89	27	917	33
8 Stefanie I		Jr '02-03	27	911	33
9 Shari Sau		So '90-91	29	963	33
Donna Bu		Jr '82-83	30	996	33

Fre	<u>Freshmen Only</u>		<u>Season</u>	<u>G</u>	<u>Min</u>	<u>Avg</u>
1	Shanr	on McFadden	'98-99	28	806	28.8
2	Jennif	er Strong	'03-04	28	792	28.3
	Pam F	Rasey	'86-87	28	792	28.3
4	Christ	i Hester	'96-97	27	762	28.2
5	Sharo	n Curd	'81-82	27	755	27.9
Yea	arly Lea	<u>ders</u>	<u>Class</u>	<u>G</u>	<u>Min</u>	<u>Avg</u>
19	81-82	Debbie Wilson	Senior	27	991	36.7
19	82-83	Donna Burks	Junior	30	996	33.2
19	83-84	Leah Abla	Junior	31	1077	34.7
19	84-85	Rhonda Klette	Senior	28	907	32.4
19	85-86	Mary Byers	Senior	28	1012	36.1
19	86-87	Michele Kruty	Junior	28	793	28.3
19	87-88	Tobette Pleasant	Junior	28	920	32.9
19	88-89	Tobette Pleasant	Senior	27	917	33.9
19	89-90	Cindy Frericks	Senior	28	820	29.3
19	90-91	Shari Sauder	Soph	29	963	33.2
19	91-92	Natalie Hill	Soph	26	790	30.4
19	92-93	Julie Amold	Senior	27	924	34.2
19	93-94	Natalie Hill	Senior	27	871	32.3
19	94-95	Renee Miller	Soph	27	850	31.5
19	95-96	Renee Miller	Junior	27	809	29.9
19	96-97	Renee Miller	Senior	27	841	31.1
19	97-98	Christi Hester	Soph	27	828	30.7
19	98-99	Shannon McFadden	Frosh	28	806	28.8
19	99-00	Christi Hester	Senior	30	831	27.7
20	00-01	Stefani Miller	Soph	29	924	31.9
20	01-02	Chrissy Donovan	Junior	28	912	32.6
20	02-03	Stefanie Miller	Junior	27	911	33.7
20	03-04	Stefanie Miller	Senior	28	1049	37.5
20	04-05	Jennifer Strong	Soph	28	789	28.2

Tallest         Seasons         Ht           1         Bonnie Quellhorst         1990-94         6:05           Theresa Yingling         1982-86         6:05           3         Kathy O'Brien         1983-87         6:04           Helena Safarikova         1998-99         6:04           5         Angela Cape         2002-05         6:03           RaeLynn McIntosh         1997-01         6:03           Shannon Potee         1990-92         6:03           Steph Smith         1992-96         6:03           9         Julie Amold         1989-93         6:02           Amber Kaiser         1993-96         6:02           Michele Kruty         1984-88         6:02           Pat Lockwood         1973-77         6:02           Michele Kruty         1984-88         6:02           Pat Lockwood         1973-77         6:02           Nikki Oakland         2004-05         6:02           Shortest         Seasons         Ht           1         Lawana Henderson         1973-74         5:00           2         Patti Palcic         1970-74         5:01           3         Victoria Jones         1999-01 <t< th=""><th>Siz</th><th>ing The Flyers</th><th></th><th></th></t<>	Siz	ing The Flyers		
Theresa Yingling 1982-86 6:05 3 Kathy O'Brien 1983-87 6:04 Helena Safarikova 1998-99 6:04 5 Angela Cape 2002-05 6:03 RaeLynn McIntosh 1997-01 6:03 Shannon Potee 1990-92 6:03 Steph Smith 1992-96 6:03 Janette Jacques 1996-00 6:02 Amber Kaiser 1993-96 6:02 Michele Kruty 1984-88 6:02 Pat Lockwood 1973-77 6:02 Michele Kruty 1984-88 6:02 Pat Lockwood 1973-77 6:02 Nikki Oakland 2004-05 6:02 Shortest Seasons Ht 1 Lawana Henderson 1973-74 5:00 Zhortest Seasons 1999-01 5:03 Jenny Munson 1976-77 5:03 Jenny Munson 1976-77 5:03 Sing Blackwell 1995-96 5:04 Tonya Davis 1980-81 5:04 Tonya Davis 1980-81 5:04 Tonya Davis 1980-81 5:05 Sandy Johnson 1973-77 5:05	<u>Tal</u>	<u>lest</u>	<u>Seasons</u>	<u>Ht</u>
3       Kathy O'Brien       1983-87       6:04         Helena Safarikova       1998-99       6:04         5       Angela Cape       2002-05       6:03         RaeLynn McIntosh       1997-01       6:03         Shannon Potee       1990-92       6:03         Shannon Potee       1990-92       6:03         9       Julie Amold       1988-93       6:02         Janette Jacques       1996-00       6:02         Amber Kaiser       1993-96       6:02         Michele Kruty       1984-88       6:02         Pat Lockwood       1973-77       6:02         Mikki Oakland       2004-05       6:02         Shortest       Seasons       Ht         1       Lawana Henderson       1973-74       5:00         2       Patti Palcic       1970-74       5:01         3       Victoria Jones       1999-01       5:03         Jenny Munson       1976-77       5:03         5       Lisa Blackwell       1995-96       5:04         7       Cindy DiGregory       1974-77       5:05         Sandy Johnson       1975-78       5:05         Sandy Johnson       1973-77       5:05 </td <td>1</td> <td>Bonnie Quellhorst</td> <td>1990-94</td> <td>6:05</td>	1	Bonnie Quellhorst	1990-94	6:05
Helena Safarikova   1998-99   6:04		Theresa Yingling	1982-86	6:05
5         Angela Cape         2002-05         6:03           RaeLynn McIntosh         1997-01         6:03           Shannon Potee         1990-92         6:03           Steph Smith         1992-96         6:03           9         Julie Amold         1988-93         6:02           Janette Jacques         1996-00         6:02           Amber Kaiser         1993-96         6:02           Michele Kruty         1984-88         6:02           Pat Lockwood         1973-77         6:02           Nikki Oakland         2000-02         6:02           Nikki Oakland         2004-05         6:02           Shortest         Seasons         Ht           1         Lawana Henderson         1973-74         5:00           2         Patti Palcic         1970-74         5:01           3         Victoria Jones         1999-01         5:03           3         Victoria Jones         1999-01         5:03           3         Victoria Jones         1999-01         5:03           4         Tonya Davis         1976-77         5:03           5         Lisa Blackwell         1995-96         5:04           Tonya Davis <td>3</td> <td>Kathy O'Brien</td> <td>1983-87</td> <td>6:04</td>	3	Kathy O'Brien	1983-87	6:04
RaeLynn McIntosh 1997-01 6:03 Shannon Potee 1990-92 6:03 Steph Smith 1992-96 6:03 9 Julie Arnold 1989-93 6:02 Janette Jacques 1996-00 6:02 Amber Kaiser 1993-96 6:02 Michele Kruty 1984-88 6:02 Pat Lockwood 1973-77 6:02 Mindy Winner 2000-02 6:02 Nikki Oakland 2004-05 6:02  Shortest Seasons Ht 1 Lawana Henderson 1973-74 5:00 2 Patti Palcic 1970-74 5:01 3 Victoria Jones 1999-01 5:03 Jenny Munson 1976-77 5:03 5 Lisa Blackwell 1995-96 5:04 Tonya Davis 1980-81 5:04 7 Cindy DiGregory 1974-77 5:05 Sandy Johnson 1975-78 5:05 Sandy Johnson 1973-77 5:05 Stefanie Miller 1993-97 5:05 Stefanie Miller 1999-02 5:05 Amanda Moore 2002-03 5:05 Pam Palmer 1980-84 5:05 Cindy Schaeffer 1976-79 5:05 Tammy Stritenberger 1977-81 5:05 Lisa Williams 1986-87 5:05		Helena Safarikova	1998-99	6:04
Shannon Potee         1990-92         6:03           Steph Smith         1992-96         6:03           9 Julie Arnold         1989-93         6:02           Janette Jacques         1996-00         6:02           Amber Kaiser         1993-96         6:02           Michele Kruty         1984-88         6:02           Pat Lockwood         1973-77         6:02           Mandy Winner         2000-02         6:02           Nikki Oakland         2004-05         6:02           Shortest         Seasons         Ht           1 Lawana Henderson         1973-74         5:00           2 Patti Palcic         1970-74         5:01           3 Victoria Jones         1999-01         5:03           Jenny Munson         1976-77         5:03           5 Lisa Blackwell         1995-96         5:04           Tonya Davis         1980-81         5:04           7 Cindy DiGregory         1974-77         5:05           Sandy Johnson         1975-78         5:05           Sandy Johnson         1973-77         5:05           Sandy Johnson         1973-77         5:05           Stefanie Miller         1993-97         5:05	5	Angela Cape	2002-05	6:03
Steph Smith         1992-96         6:03           9 Julie Amold         1989-93         6:02           Janette Jacques         1996-00         6:02           Amber Kaiser         1993-96         6:02           Michele Kruty         1984-88         6:02           Pat Lockwood         1973-77         6:02           Mandy Winner         2000-02         6:02           Nikki Oakland         2004-05         6:02           Shortest         Seasons         Ht           1 Lawana Henderson         1973-74         5:00           2 Patti Palcic         1970-74         5:01           3 Victoria Jones         1999-01         5:03           Jenny Munson         1976-77         5:03           5 Lisa Blackwell         1995-96         5:04           Tonya Davis         1980-81         5:04           7 Cindy DiGregory         1974-77         5:05           Sandy Johnson         1975-78         5:05           Sandy Johnson         1973-77         5:05           Sandy Johnson         1973-77         5:05           Sandy Johnson         1973-77         5:05           Sandy Johnson         1973-77         5:05		RaeLynn McIntosh	1997-01	6:03
9 Julie Arnold 1989-93 6:02 Janette Jacques 1996-00 6:02 Amber Kaiser 1993-96 6:02 Michele Kruty 1984-88 6:02 Pat Lockwood 1973-77 6:02 Mandy Winner 2000-02 6:02 Nikki Oakland 2004-05 6:02  Shortest Seasons Ht Lawana Henderson 1973-74 5:00 2 Patti Palcic 1970-74 5:01 3 Victoria Jones 1999-01 5:03 Jenny Munson 1976-77 5:03 5 Lisa Blackwell 1995-96 5:04 Tonya Davis 1980-81 5:04 7 Cindy DiGregory 1974-77 5:05 Sandy Johnson 1975-78 5:05 Sandy Johnson 1973-77 5:05		Shannon Potee	1990-92	6:03
Janette Jacques 1996-00 6:02 Amber Kaiser 1993-96 6:02 Michele Kruty 1984-88 6:02 Pat Lockwood 1973-77 6:02 Minki Oakland 2004-05 6:02  Shortest Seasons Ht Lawana Henderson 1973-74 5:00 2 Patti Palcic 1970-74 5:01 3 Victoria Jones 1999-01 5:03 Jenny Munson 1976-77 5:03 5 Lisa Blackwell 1995-96 5:04 Tonya Davis 1980-81 5:04 7 Cindy DiGregory 1974-77 5:05 Sandy Johnson 1975-78 5:05 Sandy Johnson 1973-77 5:05 Sandy Johnson 1973-77 5:05 Athy Janosco 1975-78 5:05 Sandy Johnson 1973-77 5:05 Sandy Johnson 1973-77 5:05 Amanda Moore 2002-03 5:05 Pam Palmer 1980-84 5:05 Cindy Strhenberger 1976-79 5:05 Tammy Stritenberger 1977-81 5:05 Lisa Williams 1986-87 5:05		Steph Smith	1992-96	6:03
Amber Kaiser 1993-96 6:02 Michele Kruty 1984-88 6:02 Pat Lockwood 1973-77 6:02 Mandy Winner 2000-02 6:02 Nikki Oakland 2004-05 6:02  Shortest Seasons Ht 1 Lawana Henderson 1973-74 5:00 2 Patti Palcic 1970-74 5:01 3 Victoria Jones 1999-01 5:03 Jenny Munson 1976-77 5:03 5 Lisa Blackwell 1995-96 5:04 Tonya Davis 1980-81 5:04 7 Cindy DiGregory 1974-77 5:05 Sandy Johnson 1975-78 5:05 Sandy Johnson 1973-77 5:05 Sandy Johnson 1973-77 5:05 Amenee Miller 1993-97 5:05 Stefanie Miller 1993-97 5:05 Amanda Moore 2002-03 5:05 Amanda Moore 1980-84 5:05 Cindy Schaeffer 1976-79 5:05 Tammy Stritenberger 1977-81 5:05 Lisa Williams 1986-87 5:05	9	Julie Arnold	1989-93	6:02
Michele Kruty         1984-88         6:02           Pat Lockwood         1973-77         6:02           Mandy Winner         2000-02         6:02           Nikki Oakland         2004-05         6:02           Shortest         Seasons         Ht           1 Lawana Henderson         1973-74         5:00           2 Patti Palcic         1970-74         5:01           3 Victoria Jones         1999-01         5:03           Jenny Munson         1976-77         5:03           5 Lisa Blackwell         1995-96         5:04           Tonya Davis         1980-81         5:04           7 Cindy DiGregory         1974-77         5:05           Sandy Johnson         1975-78         5:05           Sandy Johnson         1973-77         5:05           Sandy Johnson         1973-77         5:05           Stefanie Miller         1999-02         5:05           Amanda Moore         2002-03         5:05           Pam Palmer         1980-84         5:05           Cindy Schaeffer         1976-79         5:05           Tammy Stritenberger         1977-81         5:05           Lisa Williams         1986-87         5:05 <td></td> <td>Janette Jacques</td> <td>1996-00</td> <td>6:02</td>		Janette Jacques	1996-00	6:02
Pat Lockwood         1973-77         6:02           Mandy Winner         2000-02         6:02           Nikki Oakland         2004-05         6:02           Shortest         Seasons         Ht           1 Lawana Henderson         1973-74         5:00           2 Patti Palcic         1970-74         5:01           3 Victoria Jones         1999-01         5:03           Jenny Munson         1976-77         5:03           5 Lisa Blackwell         1995-96         5:04           Tonya Davis         1980-81         5:04           7 Cindy DiGregory         1974-77         5:05           Sandy Johnson         1975-78         5:05           Sandy Johnson         1973-77         5:05           Sandy Johnson         1973-77         5:05           Stefanie Miller         1999-02         5:05           Amanda Moore         2002-03         5:05           Pam Palmer         1980-84         5:05           Cindy Schaeffer         1976-79         5:05           Tammy Stritenberger         1977-81         5:05           Lisa Williams         1986-87         5:05		Amber Kaiser	1993-96	6:02
Mandy Winner         2000-02         6:02           Nikki Oakland         2004-05         6:02           Shortest         Seasons         Ht           1 Lawana Henderson         1973-74         5:00           2 Patti Palcic         1970-74         5:01           3 Victoria Jones         1999-01         5:03           Jenny Munson         1976-77         5:03           5 Lisa Blackwell         1995-96         5:04           Tonya Davis         1980-81         5:04           7 Cindy DiGregory         1974-77         5:05           Sandy Johnson         1975-78         5:05           Sandy Johnson         1973-77         5:05           Sefanie Miller         1993-97         5:05           Stefanie Miller         1999-02         5:05           Amanda Moore         2002-03         5:05           Pam Palmer         1980-84         5:05           Cindy Schaeffer         1976-79         5:05           Tammy Stritenberger         1977-81         5:05           Lisa Williams         1986-87         5:05		Michele Kruty	1984-88	6:02
Nikki Oakland         2004-05         6:02           Shortest         Seasons         Ht           1         Lawana Henderson         1973-74         5:00           2         Patti Palcic         1970-74         5:01           3         Victoria Jones         1999-01         5:03           5         Lisa Blackwell         1995-96         5:04           7         Cindy DiGregory         1974-77         5:05           Kathy Janosco         1975-78         5:05           Sandy Johnson         1973-77         5:05           Sandy Johnson         1973-77         5:05           Stefanie Miller         1999-02         5:05           Stefanie Miller         1999-02         5:05           Amanda Moore         2002-03         5:05           Pam Palmer         1980-84         5:05           Cindy Schaeffer         1976-79         5:05           Tammy Stritenberger         1977-81         5:05           Lisa Williams         1986-87         5:05		Pat Lockwood	1973-77	6:02
Shortest         Seasons         Ht           1         Lawana Henderson         1973-74         5:00           2         Patti Palcic         1970-74         5:01           3         Victoria Jones         1999-01         5:03           Jenny Munson         1976-77         5:03           5         Lisa Blackwell         1995-96         5:04           Tonya Davis         1980-81         5:04           7         Cindy DiGregory         1974-77         5:05           Kathy Janosco         1975-78         5:05           Sandy Johnson         1973-77         5:05           Renee Miller         1993-97         5:05           Stefanie Miller         1999-02         5:05           Amanda Moore         2002-03         5:05           Pam Palmer         1980-84         5:05           Cindy Schaeffer         1976-79         5:05           Tammy Stritenberger         1977-81         5:05           Lisa Williams         1986-87         5:05		Mandy Winner	2000-02	6:02
1         Lawana Henderson         1973-74         5:00           2         Patti Palcic         1970-74         5:01           3         Victoria Jones         1999-01         5:03           Jenny Munson         1976-77         5:03           5         Lisa Blackwell         1995-96         5:04           7         Cindy DiGregory         1980-81         5:04           7         Cindy DiGregory         1974-77         5:05           Kathy Janosco         1975-78         5:05           Sandy Johnson         1973-77         5:05           Renee Miller         1993-97         5:05           Stefanie Miller         1999-02         5:05           Amanda Moore         2002-03         5:05           Pam Palmer         1980-84         5:05           Cindy Schaeffer         1976-79         5:05           Tammy Stritenberger         1977-81         5:05           Lisa Williams         1986-87         5:05		Nikki Oakland	2004-05	6:02
1         Lawana Henderson         1973-74         5:00           2         Patti Palcic         1970-74         5:01           3         Victoria Jones         1999-01         5:03           Jenny Munson         1976-77         5:03           5         Lisa Blackwell         1995-96         5:04           7         Cindy DiGregory         1980-81         5:04           7         Cindy DiGregory         1974-77         5:05           Kathy Janosco         1975-78         5:05           Sandy Johnson         1973-77         5:05           Renee Miller         1993-97         5:05           Stefanie Miller         1999-02         5:05           Amanda Moore         2002-03         5:05           Pam Palmer         1980-84         5:05           Cindy Schaeffer         1976-79         5:05           Tammy Stritenberger         1977-81         5:05           Lisa Williams         1986-87         5:05				
2 Patti Palcic       1970-74       5:01         3 Victoria Jones       1999-01       5:03         Jenny Munson       1976-77       5:03         5 Lisa Blackwell       1995-96       5:04         Tonya Davis       1980-81       5:04         7 Cindy DiGregory       1974-77       5:05         Kathy Janosco       1975-78       5:05         Sandy Johnson       1973-77       5:05         Renee Miller       1993-97       5:05         Stefanie Miller       1999-02       5:05         Amanda Moore       2002-03       5:05         Pam Palmer       1980-84       5:05         Cindy Schaeffer       1976-79       5:05         Tammy Stritenberger       1977-81       5:05         Lisa Williams       1986-87       5:05	<u>Sh</u>	<u>ortest</u>	<u>Seasons</u>	<u>Ht</u>
3         Victoria Jones         1999-01         5:03           Jenny Munson         1976-77         5:03           5         Lisa Blackwell         1995-96         5:04           Tonya Davis         1980-81         5:04           7         Cindy DiGregory         1974-77         5:05           Kathy Janosco         1975-78         5:05           Sandy Johnson         1973-77         5:05           Renee Miller         1993-97         5:05           Stefanie Miller         1999-02         5:05           Amanda Moore         2002-03         5:05           Pam Palmer         1980-84         5:05           Cindy Schaeffer         1976-79         5:05           Tammy Stritenberger         1977-81         5:05           Lisa Williams         1986-87         5:05	1	Lawana Henderson	1973-74	5:00
Jenny Munson         1976-77         5:03           5 Lisa Blackwell         1995-96         5:04           Tonya Davis         1980-81         5:04           7 Cindy DiGregory         1974-77         5:05           Kathy Janosco         1975-78         5:05           Sandy Johnson         1973-77         5:05           Renee Miller         1993-97         5:05           Stefanie Miller         1999-02         5:05           Amanda Moore         2002-03         5:05           Pam Palmer         1980-84         5:05           Cindy Schaeffer         1976-79         5:05           Tammy Stritenberger         1977-81         5:05           Lisa Williams         1986-87         5:05	1	Patti Palcic	1970-74	5:01
5 Lisa Blackwell         1995-96         5:04           Tonya Davis         1980-81         5:04           7 Cindy DiGregory         1974-77         5:05           Kathy Janosco         1975-78         5:05           Sandy Johnson         1973-77         5:05           Renee Miller         1993-97         5:05           Stefanie Miller         1999-02         5:05           Amanda Moore         2002-03         5:05           Pam Palmer         1980-84         5:05           Cindy Schaeffer         1976-79         5:05           Tammy Stritenberger         1977-81         5:05           Lisa Williams         1986-87         5:05	3	Victoria Jones	1999-01	5:03
Tonya Davis 1980-81 5:04 7 Cindy DiGregory 1974-77 5:05 Kathy Janosco 1975-78 5:05 Sandy Johnson 1973-77 5:05 Renee Miller 1993-97 5:05 Stefanie Miller 1999-02 5:05 Amanda Moore 2002-03 5:05 Pam Palmer 1980-84 5:05 Cindy Schaeffer 1976-79 5:05 Tammy Stritenberger 1977-81 5:05 Lisa Williams 1986-87 5:05		Jenny Munson	1976-77	5:03
7 Cindy DiGregory 1974-77 5:05 Kathy Janosco 1975-78 5:05 Sandy Johnson 1973-77 5:05 Renee Miller 1993-97 5:05 Stefanie Miller 1999-02 5:05 Amanda Moore 2002-03 5:05 Pam Palmer 1980-84 5:05 Cindy Schaeffer 1976-79 5:05 Tammy Stritenberger 1977-81 5:05 Lisa Williams 1986-87 5:05	5	Lisa Blackwell	1995-96	5:04
Kathy Janosco     1975-78     5:05       Sandy Johnson     1973-77     5:05       Renee Miller     1993-97     5:05       Stefanie Miller     1999-02     5:05       Amanda Moore     2002-03     5:05       Pam Palmer     1980-84     5:05       Cindy Schaeffer     1976-79     5:05       Tammy Stritenberger     1977-81     5:05       Lisa Williams     1986-87     5:05		Tonya Davis	1980-81	5:04
Sandy Johnson     1973-77     5:05       Renee Miller     1993-97     5:05       Stefanie Miller     1999-02     5:05       Amanda Moore     2002-03     5:05       Pam Palmer     1980-84     5:05       Cindy Schaeffer     1976-79     5:05       Tammy Stritenberger     1977-81     5:05       Lisa Williams     1986-87     5:05	7	Cindy DiGregory	1974-77	5:05
Renee Miller     1993-97     5:05       Stefanie Miller     1999-02     5:05       Amanda Moore     2002-03     5:05       Pam Palmer     1980-84     5:05       Cindy Schaeffer     1976-79     5:05       Tammy Stritenberger     1977-81     5:05       Lisa Williams     1986-87     5:05		Kathy Janosco	1975-78	5:05
Stefanie Miller         1999-02         5:05           Amanda Moore         2002-03         5:05           Pam Palmer         1980-84         5:05           Cindy Schaeffer         1976-79         5:05           Tammy Stritenberger         1977-81         5:05           Lisa Williams         1986-87         5:05		Sandy Johnson	1973-77	5:05
Amanda Moore       2002-03       5:05         Pam Palmer       1980-84       5:05         Cindy Schaeffer       1976-79       5:05         Tammy Stritenberger       1977-81       5:05         Lisa Williams       1986-87       5:05		Renee Miller	1993-97	5:05
Pam Palmer       1980-84       5:05         Cindy Schaeffer       1976-79       5:05         Tammy Stritenberger       1977-81       5:05         Lisa Williams       1986-87       5:05		Stefanie Miller		
Cindy Schaeffer         1976-79         5:05           Tammy Stritenberger         1977-81         5:05           Lisa Williams         1986-87         5:05		Amanda Moore	2002-03	5:05
Tammy Stritenberger         1977-81         5:05           Lisa Williams         1986-87         5:05		Pam Palmer	1980-84	5:05
Lisa Williams 1986-87 5:05		Cindy Schaeffer	1976-79	5:05
		, ,	1977-81	5:05
Terri Ramsey 2004-05 5:05		Lisa Williams	1986-87	
		Terri Ramsey	2004-05	5:05



**Leah Alba**'s marks for most minutes played in a career was topped by Stefanie Miller in 2004-2005. She averaged 30.2 minutes per game in her four seasons with the Flyers.

84 2005-06 Dayton Basketball

Donna Burks

Jr '82-83

996 33.2



P	2	г	g		
А		п	L	e	8
		ľ	Ų	г	
ĸ	a	g	ı	1	
-8	=	5	а	ш	g

	•								
	Games	0	14/	,	Points	0	Dto	Aues	Three-I
Overal 1	<u>1</u> 1979-80	<u>G</u> 38	<u>W</u> 36	<u>L</u> 2	Most Overall 1 1979-	<u>G</u> 80 38	<u>Pts</u> 3182	<u>Avg</u> 83.7	Most M
2	1978-79	36	33	3	2 1978-		2868	79.6	2
3	1980-81	34	27	7	3 1980-		2714	79.8	3
4	1983-84	31	27	4	4 1983-	84 31	2597	83.8	4
5	1977-78	30	24	6	5 1990-	91 29	2142	73.9	
	1982-83	30	20	10					
	1999-00	30	15	15	Highest Avera		<u>Pts</u>	<u>Avg</u>	Most Tr
A411am		0	147	,	1 1983- 2 1979-		2597	83.8	1
At Hon	<u>ne</u> 1979-80	<u>G</u> 18	<u>W</u> 18	<u>L</u> 0	2 1979- 3 1980-		3182 2714	83.7 79.8	2 3
1	1980-81	18	15	3	4 1978-		2868	79.6	3
3	1983-84	16	14	2	5 1990-		2142	73.9	5
On Ro	<u>ad</u>	<u>G</u>	<u>W</u>	<u>L</u>	Fewest Points	<u>G</u>	<u>Pts</u>	<u>Avg</u>	Best Ac
1	1978-79	23	20	3	1 2003-		1604	57.3	1
2	1979-80	20	18	2	2 2004-		1626	58.1	2
	1976-77	18	12	6	3 1988- 4 1986-		1643	60.9	3 4
	1977-78	18	12	6	4 1986- 5 1995-		1695 1744	60.5 64.6	5
Overtin	me	G	W	L	3 1995-	90 21	1144	04.0	3
1	2001-02	3	1	2	Lowest Averag	<u>se G</u>	<u>Pts</u>	<u>Avg</u>	Worst A
2	2004-05	2	1	1	1 2003-		1604	57.3	1
					2 2004-	05 28	1626	58.1	2
Most \	Wins				3 1986-	87 28	1695	60.5	3
<u>Overal</u>		<u>G</u>	<u>W</u>	<u>L</u>	4 1988-		1643	60.9	4
1	1979-80	38	36	2	5 1975-	76 22	1361	61.8	
2	1978-79	36	33	3			.,		Free Th
3	1980-81	34 31	27 27	7 4	Widest Advant 1 1978-		<u>Vs</u> 53.1	<u>Marg</u> 26.5	Most M
5	1983-84 1977-78	30	24	6	2 1979-		58.7	25.0	1
5	1311-10	30	24	O	3 1983-		66.2	17.6	3
At Hon	ne	G	W	L	4 1980-		69.8	10.0	4
1	1979-80	18	18	0	5 1985-		64.8	6.3	5
2	1979-80	18	15	3					
3	1983-84	16	14	2	Widest Deficit		<u>Vs</u>	<u>Marg</u>	Most Tr
					1 1994-		76.6	11.7	1
On Ro		G	W	L	2 2003-		68.5	11.2	2
1	1978-79 1979-80	23 20	20 18	3 2	3 1995- 4 1993-		71.7 71.7	7.1 6.3	3 4
3	1983-84	15	13	2	5 1988-		67.0	6.1	5
0	1000 0 1	10	10	-	0 1000	00.0	01.0	0.1	
Doot V									
Dest v	Vinning Perce	entage			Field Goals				Best Ac
<u>Overal</u>	<u>I</u>	<u>W</u>	L	<u>Pct</u>	Most Made	<u>G</u>	<u>FGM</u>	<u>Per</u>	1
Overal 1	<u>I</u> 1979-80	<u>₩</u> 36	2	.947	Most Made 1 1979-	80 38	1352	35.6	1 2
Overal 1 2	<u> </u> 1979-80 1978-79	<u>W</u> 36 33	2	.947 .917	Most Made 1 1979- 2 1978-	80 38 79 36	1352 1234	35.6 34.3	1 2 3
Overal 1 2 3	1979-80 1978-79 1983-84	<u>W</u> 36 33 27	2 3 4	.947 .917 .871	Most Made 1 1979- 2 1978- 3 1983-	80 38 79 36 84 31	1352 1234 1118	35.6 34.3 36.1	1 2
Overal 1 2 3 4	1979-80 1978-79 1983-84 1977-78	<u>W</u> 36 33 27 24	2 3 4 6	.947 .917 .871 .800	Most Made 1 1979- 2 1978- 3 1983- 1980-	80 38 79 36 84 31 81 34	1352 1234 1118 1118	35.6 34.3 36.1 32.9	1 2 3
Overal 1 2 3	1979-80 1978-79 1983-84	<u>W</u> 36 33 27	2 3 4	.947 .917 .871	Most Made 1 1979- 2 1978- 3 1983-	80 38 79 36 84 31 81 34	1352 1234 1118	35.6 34.3 36.1	1 2 3 4
Overal 1 2 3 4	1979-80 1978-79 1983-84 1977-78 1980-81	<u>W</u> 36 33 27 24	2 3 4 6	.947 .917 .871 .800	Most Made 1 1979- 2 1978- 3 1983- 1980-	80 38 79 36 84 31 81 34	1352 1234 1118 1118	35.6 34.3 36.1 32.9	1 2 3
Overal 1 2 3 4 5 5 At Hon 1	1979-80 1978-79 1983-84 1977-78 1980-81	W 36 33 27 24 27	2 3 4 6 7	.947 .917 .871 .800 .794 <u>Pct</u> 1.000	Most Made 1 1979- 2 1978- 3 1983- 1980- 5 1982-	80 38 79 36 84 31 81 34 83 30	1352 1234 1118 1118 888	35.6 34.3 36.1 32.9 29.6	1 2 3 4 Worst A 1 2
Overal 1 2 3 4 5 5 At Hon 1 2	1979-80 1978-79 1983-84 1977-78 1980-81 1979-80 1978-79	<u>W</u> 36 33 27 24 27 <u>W</u> 18 13	2 3 4 6 7 <u>L</u> 0	.947 .917 .871 .800 .794 <u>Pct</u> 1.000 1.000	Most Made 1 1979- 2 1978- 3 1983- 1980- 5 1982-  Most Tried 1 1979- 2 1978-	80 38 79 36 84 31 81 34 83 30 <u>G</u> 80 38 79 36	1352 1234 1118 1118 888 <u>FGA</u> 2762 2714	35.6 34.3 36.1 32.9 29.6 <u>Per</u> 72.7 75.4	1 2 3 4 4 Worst A 1 2 3
Overal 1 2 3 4 5 5 At Hon 1	1979-80 1978-79 1983-84 1977-78 1980-81 ne 1979-80	<u>W</u> 36 33 27 24 27 <u>W</u> 18	2 3 4 6 7 <u>L</u> 0	.947 .917 .871 .800 .794 <u>Pct</u> 1.000	Most Made 1 1979- 2 1978- 3 1980- 5 1982-  Most Tried 1 1979- 2 1978- 3 1980-	80 38 79 36 84 31 81 34 83 30 <u>G</u> 80 38 79 36 81 34	1352 1234 1118 1118 888 <u>FGA</u> 2762 2714 2325	35.6 34.3 36.1 32.9 29.6 <u>Per</u> 72.7 75.4 68.4	1 2 3 4 Worst A 1 2
Overal 1 2 3 4 5 5 At Hom 1 2 3	1979-80 1978-79 1983-84 1977-78 1980-81 1979-80 1978-79 1973-74	<u>W</u> 36 33 27 24 27 <u>W</u> 18 13 8	2 3 4 6 7 <u>L</u> 0 0	.947 .917 .871 .800 .794 <u>Pct</u> 1.000 1.000	Most Made   1   1979-2   1978-3   1980-5   1980-5   1979-2   1978-3   1980-4   1983-4   1983-4   1983-4   1983-4   1983-6	80 38 79 36 84 31 81 34 83 30 <u>G</u> 80 38 79 36 81 34 84 31	1352 1234 1118 1118 888 <u>FGA</u> 2762 2714 2325 2209	35.6 34.3 36.1 32.9 29.6 Per 72.7 75.4 68.4 71.3	1 2 3 4 4 Worst A 1 2 3 4 4
Overal 1 2 3 4 5 5 At Hon 1 2 3 9 On Ros	1 1979-80 1978-79 1983-84 1977-78 1980-81 1979-80 1978-79 1973-74 add	<u>W</u> 36 33 27 24 27 <u>W</u> 18 13 8	2 3 4 6 7 <u>L</u> 0 0	.947 .917 .871 .800 .794 <u>Pct</u> 1.000 1.000 .888	Most Made 1 1979- 2 1978- 3 1980- 5 1982-  Most Tried 1 1979- 2 1978- 3 1980-	80 38 79 36 84 31 81 34 83 30 <u>G</u> 80 38 79 36 81 34 84 31	1352 1234 1118 1118 888 <u>FGA</u> 2762 2714 2325	35.6 34.3 36.1 32.9 29.6 <u>Per</u> 72.7 75.4 68.4	1 2 3 4 Worst A 1 2 3 4 Reboul
Overal 1 2 3 4 5 At Hon 1 2 3 On Ros	1 1979-80 1978-79 1983-84 1977-78 1980-81 1979-80 1978-79 1973-74 add 1979-80	<u>W</u> 36 33 27 24 27 <u>W</u> 18 13 8	2 3 4 6 7 <u>L</u> 0 0 1	.947 .917 .871 .800 .794 <u>Pct</u> 1.000 1.000 .888 <u>Pct</u> .900	Most Made 1 1979- 2 1978- 3 1983- 1980- 5 1982-  Most Tried 1 1979- 2 1978- 3 1980- 4 1983- 5 1990-	80 38 79 36 84 31 81 34 83 30 <u>G</u> 80 38 79 36 81 34 84 31 91 29	1352 1234 1118 1118 888 FGA 2762 2714 2325 2209 1927	35.6 34.3 36.1 32.9 29.6 Per 72.7 75.4 68.4 71.3 66.4	1 2 3 4 Worst A 1 2 3 4 Rebou
Overal 1 2 3 4 5 5 At Hon 1 2 3 9 On Ros	1 1979-80 1978-79 1983-84 1977-78 1980-81 1979-80 1978-79 1973-74 add	<u>W</u> 36 33 27 24 27 <u>W</u> 18 13 8	2 3 4 6 7 <u>L</u> 0 0	.947 .917 .871 .800 .794 <u>Pct</u> 1.000 1.000 .888	Most Made   1   1979-2   1978-3   1980-5   1980-5   1979-2   1978-3   1980-4   1983-4   1983-4   1983-4   1983-4   1983-6	80 38 79 36 84 31 81 34 83 30 <u>G</u> 80 38 79 36 81 34 84 31 91 29	1352 1234 1118 1118 888 <u>FGA</u> 2762 2714 2325 2209	35.6 34.3 36.1 32.9 29.6 Per 72.7 75.4 68.4 71.3	1 2 3 4 Worst A 1 2 3 4 Reboul
Overal 1 2 3 4 5 At Hon 1 2 3 On Ros 1 2	1 1979-80 1978-79 1983-84 1977-78 1980-81 1979-80 1978-79 1973-74 add 1978-79 1978-79	W 36 33 27 24 27 W 18 13 8	2 3 4 6 7 <u>L</u> 0 0 1 <u>L</u> 2 3	.947 .917 .871 .800 .794 <u>Pct</u> 1.000 1.000 .888 <u>Pct</u> .900	Most Made	80 38 79 36 84 31 81 34 88 30 6 80 38 79 36 81 34 84 31 91 29 2 <u>EGM</u> 84 1118	1352 1234 1118 1118 888 <u>FGA</u> 2762 2714 2325 2209 1927	35.6 34.3 36.1 32.9 29.6 Per 72.7 75.4 68.4 71.3 66.4	1
Overall 1 2 3 4 5 5 At Hon 1 2 3 Con Ros 1 2 3 Most 1	1 1979-80 1978-79 1983-84 1977-78 1980-81 1979-80 1978-79 1973-74 2d 1979-80 1978-79 1983-84 Losses	<u>W</u> 36 33 27 24 27 <u>W</u> 18 13 8 <u>W</u> 18 20 13	2 3 4 6 7 <u>L</u> 0 0 1 <u>L</u> 2 3 2	.947 .917 .871 .800 .794 <u>Pct</u> 1.000 1.000 .888 <u>Pct</u> .900 .870	Most Made	80 38 79 36 84 31 81 34 83 30 <u>G</u> 80 38 79 36 81 34 84 31 91 29 29 <u>FGM</u> 84 1118 80 1352 81 1118	1352 1234 1118 1118 888 <u>FGA</u> 2762 2714 2325 2209 1927 <u>FGA</u> 2209 2762 2325	35.6 34.3 36.1 32.9 29.6 Per 72.7 75.4 68.4 71.3 66.4 Pct .506 .490 .481	1
Overall 1 2 3 4 5 5 At Hon 1 2 3 Con Ros 1 2 3 Coverall 2 9 3 Coverall 2 9 1 Coverall 2 1 Covera	1 1979-80 1978-79 1983-84 1977-78 1980-81 1979-80 1978-79 1973-74 2d 1978-79 1983-84 Losses	W 36 33 27 24 27 W 18 13 8 W 18 20 13	2 3 4 6 7 <u>L</u> 0 0 1 <u>L</u> 2 3 2	.947 .917 .871 .800 .794 .794 .1.000 .888 .888 .900 .870 .867	Most Made	80 38 79 36 84 31 81 34 83 30  6 80 38 79 36 81 34 84 31 91 29 6 FGM 84 1118 80 1352 81 1118 83 888	1352 1234 1118 1118 888 FGA 2762 2714 2325 2209 1927 FGA 2209 2762 2325 1869	35.6 34.3 36.1 32.9 29.6 Per 72.7 75.4 68.4 71.3 66.4 Pct .506 .490 .481 .475	1
Overal 1 2 3 4 5 5 At Hom 1 2 3 3 On Ros 1 2 3 3 Overal 1 Overal 1	1 1979-80 1978-79 1983-84 1977-78 1979-80 1978-79 1973-74 add 1978-79 1983-84 Losses 1 2003-04	W 36 33 27 24 27 W 18 13 8 W 18 20 13	2 3 4 6 7 <u>L</u> 0 0 1 <u>L</u> 2 3 2	.947 .917 .871 .800 .794 .794 .000 1.000 .888 .900 .870 .867	Most Made	80 38 79 36 84 31 81 34 83 30 6 80 38 79 36 81 34 84 31 91 29 7 FGM 84 1118 80 1352 81 1118 80 1352 81 1118 87 1234	1352 1234 1118 888 1118 888 <u>FGA</u> 2762 2714 2325 2209 1927 <u>FGA</u> 2209 2762 2325 1869 2714	35.6 34.3 36.1 32.9 29.6 Per 72.7 75.4 68.4 71.3 66.4 Pct .506 .490 .481 .475 .455	1
Overal 1 2 3 4 5 5 At Hom 1 2 2 3 3 4 5 5 Most 1 2 2 3 3 Most 1 2 2 3 1 2 0 0 0 0 0 0 0 0 0 0 0 0 0 0 0 0 0 0	1 1979-80 1978-79 1983-84 1977-78 1979-80 1978-79 1973-74 ad 1978-79 1983-84 Losses 1 2003-04 1994-95	W 36 33 27 24 27 W 18 13 8 W 18 20 13	2 3 4 6 7 <u>L</u> 0 0 1 <u>L</u> 2 3 2	.947 .917 .871 .800 .794 <u>Pct</u> 1.000 1.000 .888 <u>Pct</u> .900 .870 .867	Most Made	80 38 79 36 84 31 81 34 83 30 6 80 38 79 36 81 34 84 31 91 29 7 FGM 84 1118 80 1352 81 1118 80 1352 81 1118 87 1234	1352 1234 1118 1118 888 FGA 2762 2714 2325 2209 1927 FGA 2209 2762 2325 1869	35.6 34.3 36.1 32.9 29.6 Per 72.7 75.4 68.4 71.3 66.4 Pct .506 .490 .481 .475	1
Overal 1 2 3 4 5 5 At Hom 1 2 3 3 On Ros 1 2 3 3 Overal 1 Overal 1	1 1979-80 1978-79 1983-84 1977-78 1980-81 1979-80 1978-79 1973-74 20 1978-79 1983-84 Losses 1 2003-04 1994-95 1988-89	<u>W</u> 36 33 27 24 27 <u>W</u> 18 13 8 <u>W</u> 18 20 13	2 3 4 6 7 4 0 0 1 1 2 3 2	.947 .917 .871 .800 .794 <u>Pct</u> 1.000 1.000 .888 <u>Pct</u> .900 .870 .867	Most Made	80 38 79 36 84 31 81 34 83 30  6 80 38 79 36 81 34 84 31 91 29 6 7 7 84 1118 80 1352 81 1118 83 888 879 1234 86 827	1352 1234 1118 888 1118 888 <u>FGA</u> 2762 2714 2325 2209 1927 <u>FGA</u> 2209 2762 2325 1869 2714 1817	35.6 34.3 36.1 32.9 29.6 Per 72.7 75.4 68.4 71.3 66.4 Pct .506 .490 .481 .475 .455	1
Overal 1 2 3 4 5 5 At Hon 1 2 3 3 On Ros 1 2 3 3 Most 1 1 2 3 3	1 1979-80 1978-79 1983-84 1977-78 1979-80 1978-79 1973-74 ad 1979-80 1978-79 1983-84 10sses 1 2003-04 1994-95 1988-89 1993-94	W 36 33 27 24 27 28 18 13 8 W 18 20 13	2 3 4 6 7 2 0 0 1 1 2 2 3 2 2 W 3 5 8 8 8 8 8 8 8 8 8 8 8 8 8 8 8 8 8 8	.947 .917 .871 .800 .794 .794 .000 .888 .800 .900 .870 .867	Most Made	80 38 79 36 84 31 81 34 83 30  80 38 79 36 81 34 84 31 91 29 6 FGM 84 1118 80 1352 81 1118 83 888 79 1234 86 827	1352 1234 1118 888 2762 2714 2325 2209 1927 EGA 2209 2762 2325 1869 2714 1817	35.6 34.3 36.1 32.9 29.6 Per 72.7 75.4 68.4 71.3 66.4 Pct .506 .490 .481 .475 .455 .455	1
Overal 1 2 3 4 5 5 At Hom 1 2 2 3 3 4 5 5 Most 1 2 2 3 3 Most 1 2 2 3 1 2 0 0 0 0 0 0 0 0 0 0 0 0 0 0 0 0 0 0	1 1979-80 1978-79 1983-84 1977-78 1980-81 1979-80 1978-79 1973-74 20 1978-79 1983-84 Losses 1 2003-04 1994-95 1988-89	<u>W</u> 36 33 27 24 27 <u>W</u> 18 13 8 <u>W</u> 18 20 13	2 3 4 6 7 4 0 0 1 1 2 3 2	.947 .917 .871 .800 .794 <u>Pct</u> 1.000 1.000 .888 <u>Pct</u> .900 .870 .867	Most Made	80 38 79 36 84 31 81 34 83 30  6 38 79 36 81 34 84 31 91 29 7 FGM 84 1118 80 1352 81 1118 81 388 79 1234 86 827 87 FGM 04 598	1352 1234 1118 888 1118 888 <u>FGA</u> 2762 2714 2325 2209 1927 <u>FGA</u> 2209 2762 2325 1869 2714 1817	35.6 34.3 36.1 32.9 29.6 Per 72.7 75.4 68.4 71.3 66.4 Pct .506 .490 .481 .475 .455	1
Overal 1 2 3 4 5 5 At Hon 1 2 3 3 On Ros 1 2 3 3 Most 1 1 2 3 3	1 1979-80 1978-79 1983-84 1977-78 1979-80 1978-79 1973-74 2d 1979-80 1978-79 1983-84 1991-92	W 36 33 27 24 27 W 18 13 8 W 18 20 13	2 3 4 6 7 2 0 0 1 1 2 3 2 2 W 3 5 8 8 8 8 8 8 8 8 8 8 8 8 8 8 8 8 8 8	.947 .917 .871 .800 .794 .794 .1.000 1.000 .888 .888 .900 .870 .867 .25 .22 .19 .19	Most Made	80 38 79 36 84 31 81 34 83 30  6 80 38 79 36 81 34 84 31 91 29 6 7 84 1118 80 1352 81 1118 80 1352 81 1118 80 436 827 84 85 827	1352 1234 1118 888 2762 2714 2325 2209 1927 <u>FGA</u> 2209 2762 2325 1869 2714 1817 <u>FGA</u>	35.6 34.3 36.1 32.9 29.6 Per 72.7 75.4 68.4 71.3 66.4 Pct .506 .490 .481 .475 .455 .455	1
Overal 1 2 3 3 4 5 5 At Hon 1 2 3 3 On Ro. 1 2 3 3 Most 1 Overal 1 2 3 5 5 At Hon 1 2 3 5 5 At Hon 1 2 3 3 5 5 At Hon 1 2 3 5 At Hon 1 2 5 At	1 1979-80 1978-79 1983-84 1977-78 1979-80 1978-79 1973-74 ad 1979-80 1978-79 1983-84 Losses 1 2003-04 1994-95 1988-89 1993-94 1991-92 1995-96	W 36 33 27 24 27 28 28 27 27 28 27 27 28 27	2 3 4 6 7 1 0 0 0 1 1 2 3 3 2 W 3 8 8 8 8 9 9 9 9 9 9 9 9 9 9 9 9 9 9 9	.947 .917 .871 .800 .794 .794 .000 .888 .900 .870 .867 .25 .21 .29 .29 .29 .29 .29 .29 .29 .29 .29 .29	Most Made	80 38 79 36 84 31 81 34 83 30  80 38 79 36 81 34 84 31 91 29 6 FGM 84 1118 80 1352 81 1118 83 888 79 1234 86 827  6 FGM 04 598 90 709 05 619 95 620	1352 1234 1118 888 2762 2714 2325 2209 1927 FGA 2209 2762 2325 1869 2714 1817 FGA 1596 1827 1591 1588	35.6 34.3 36.1 32.9 29.6 Per 72.7 75.4 68.4 71.3 66.4 Pct .506 .490 .481 .475 .455 .455 .455 .455	1
Overal 1 2 3 3 4 5 5 At Hon 1 2 3 3	1 1979-80 1978-79 1983-84 1977-74 2d 1978-79 1983-84 1991-92 1995-96 19203-04	<u>W</u> 36 33 27 24 27 <u>W</u> 18 13 8 <u>W</u> 18 20 13 <u>G</u> 28 27 27 27 28 27 27 28 27	2 3 4 6 7 7 <u>L</u> 0 0 0 1 1 <u>L</u> 2 3 3 2 2 <u>W</u> 3 5 5 8 8 8 10 9 9 <u>W</u> 2 2	.947 .917 .871 .800 .794 .794 .1000 .888 .888 .900 .870 .867 .867	Most Made	80 38 79 36 84 31 81 34 83 30  80 38 79 36 81 34 84 31 91 29 6 FGM 84 1118 80 1352 81 1118 83 888 79 1234 86 827  6 FGM 04 598 90 709 05 619 95 620	1352 1234 1118 888 2762 2714 2325 2209 1927 <u>FGA</u> 2209 2762 2325 1869 2714 1817 <u>FGA</u> 1596 1827 1591	35.6 34.3 36.1 32.9 29.6 Per 72.7 75.4 68.4 71.3 66.4 Pct .506 .490 .481 .475 .455 .455 .455	1
Overal 1 2 3 3 4 5 5 At Hon 1 2 3 3 On Ros 1 2 3 3 Most 1 2 2 3 5 5 At Hon 1 2 2 3 5 5 Most 1 2 2 5 6 Most 1 2 2 6 Most 1 2 7 Most	1 1979-80 1978-79 1983-84 1977-78 1979-80 1978-79 1973-74 2d 1979-80 1978-79 1983-84 Losses [2003-04 1994-95 1988-89 1993-94 1991-92 1995-96	W 36 33 27 24 27 28 13 8 W 18 20 13 28 27 27 27 28 27 27 28 27	2 3 4 6 7 7 L 0 0 1 1 L 2 3 2 2 W 3 5 5 8 8 8 10 9 W 2 4	.947 .917 .871 .800 .794 .794 .7000 .888 .900 .870 .867 .867 .867	Most Made	80 38 79 36 84 31 81 34 83 30  80 38 79 36 81 34 84 31 91 29 6 FGM 84 1118 80 1352 81 1118 83 888 79 1234 86 827  6 FGM 04 598 90 709 05 619 95 620	1352 1234 1118 888 2762 2714 2325 2209 1927 FGA 2209 2762 2325 1869 2714 1817 FGA 1596 1827 1591 1588	35.6 34.3 36.1 32.9 29.6 Per 72.7 75.4 68.4 71.3 66.4 Pct .506 .490 .481 .475 .455 .455 .455 .455	1
Overal 1 2 3 3 4 5 5 At Hon 1 2 3 3	1 1979-80 1978-79 1983-84 1977-78 1979-80 1978-79 1973-74 add 1979-80 1978-79 1983-84 Losses 1 2003-04 1994-95 1988-89 1993-94 1991-92 1995-96 are 2003-04 1994-95 1989-90	<u>W</u> 36 33 27 24 27 <u>W</u> 18 13 8 <u>W</u> 18 20 13 <u>G</u> 28 27 27 27 27 28 27 27 27 28 27 4	2 3 4 6 7 L 0 0 0 1 L 2 3 2 2 W 3 5 5 8 8 8 10 9 W 2 4 6	.947 .917 .871 .800 .794 .000 1.000 1.000 .888 .900 .870 .867 .25 .22 .19 .18 .18 .18	Most Made	80 38 79 36 84 31 81 34 83 30  80 38 79 36 81 34 84 31 91 29 6 FGM 84 1118 80 1352 81 1118 83 888 79 1234 86 827  6 FGM 04 598 90 709 05 619 95 620	1352 1234 1118 888 2762 2714 2325 2209 1927 FGA 2209 2762 2325 1869 2714 1817 FGA 1596 1827 1591 1588	35.6 34.3 36.1 32.9 29.6 Per 72.7 75.4 68.4 71.3 66.4 Pct .506 .490 .481 .475 .455 .455 .455 .455	1
Overal 1 2 3 3 4 5 5 At Hon 1 2 3 3 On Ros 1 2 3 3 Most 1 2 2 3 5 5 At Hon 1 2 2 3 5 5 Most 1 2 2 5 6 Most 1 2 2 6 Most 1 2 7 Most	1 1979-80 1978-79 1983-84 1977-78 1979-80 1978-79 1973-74 2d 1979-80 1978-79 1983-84 Losses [2003-04 1994-95 1988-89 1993-94 1991-92 1995-96	W 36 33 27 24 27 28 13 8 W 18 20 13 28 27 27 27 28 27 27 28 27	2 3 4 6 7 7 L 0 0 1 1 L 2 3 2 2 W 3 5 5 8 8 8 10 9 W 2 4	.947 .917 .871 .800 .794 .794 .7000 .888 .900 .870 .867 .867 .867	Most Made	80 38 79 36 84 31 81 34 83 30  80 38 79 36 81 34 84 31 91 29 6 FGM 84 1118 80 1352 81 1118 83 888 79 1234 86 827  6 FGM 04 598 90 709 05 619 95 620	1352 1234 1118 888 2762 2714 2325 2209 1927 FGA 2209 2762 2325 1869 2714 1817 FGA 1596 1827 1591 1588	35.6 34.3 36.1 32.9 29.6 Per 72.7 75.4 68.4 71.3 66.4 Pct .506 .490 .481 .475 .455 .455 .455 .455	1
Overal 1 2 3 3 4 5 5 At Hon 1 2 3 3 On Ro. 1 2 3 3 Most 1 0 Overal 1 2 3 3 5 5 At Hon 1 2 3 3 5 5	1 1979-80 1978-79 1983-84 1977-74 2d 1978-79 1978-79 1978-79 1978-79 1978-79 1983-84 1994-95 1988-89 1993-94 1991-92 1995-96 1988-99 1998-99	<u>W</u> 36 33 27 24 27 <u>W</u> 18 13 8 <u>W</u> 18 20 13 <u>G</u> 28 27 27 27 28 27 27 28 27 13 13 14 15	2 3 4 6 7 7 £ 0 0 1 1 £ 2 3 3 2 2	.947 .917 .871 .800 .794 .794 .1000 .888 .900 .870 .867 .25 .22 .19 .18 .18 .11 .9 .8 .8 .8	Most Made	80 38 79 36 84 31 81 34 83 30  80 38 79 36 81 34 84 31 91 29 6 FGM 84 1118 80 1352 81 1118 83 888 79 1234 86 827  6 FGM 04 598 90 709 05 619 95 620	1352 1234 1118 888 2762 2714 2325 2209 1927 FGA 2209 2762 2325 1869 2714 1817 FGA 1596 1827 1591 1588	35.6 34.3 36.1 32.9 29.6 Per 72.7 75.4 68.4 71.3 66.4 Pct .506 .490 .481 .475 .455 .455 .455 .455	1
Overal 1 2 3 3 4 5 5 At Hon 1 2 3 3 On Ro. 1 2 3 3 Most 1 0 Overal 1 2 3 3 5 5 At Hon 1 2 3 3 5 5	1 1979-80 1978-79 1983-84 1977-78 1979-80 1978-79 1973-74 add 1979-80 1978-79 1983-84 Losses 1 2003-04 1994-95 1988-89 1993-94 1991-92 1995-96 are 2003-04 1994-95 1989-90	<u>W</u> 36 33 27 24 27 <u>W</u> 18 13 8 <u>W</u> 18 20 13 <u>G</u> 28 27 27 27 27 28 27 27 27 28 27 4	2 3 4 6 7 L 0 0 0 1 L 2 3 2 2 W 3 5 5 8 8 8 10 9 W 2 4 6	.947 .917 .871 .800 .794 .000 1.000 1.000 .888 .900 .870 .867 .25 .22 .19 .18 .18 .18	Most Made	80 38 79 36 84 31 81 34 83 30  80 38 79 36 81 34 84 31 91 29 6 FGM 84 1118 80 1352 81 1118 83 888 79 1234 86 827  6 FGM 04 598 90 709 05 619 95 620	1352 1234 1118 888 2762 2714 2325 2209 1927 FGA 2209 2762 2325 1869 2714 1817 FGA 1596 1827 1591 1588	35.6 34.3 36.1 32.9 29.6 Per 72.7 75.4 68.4 71.3 66.4 Pct .506 .490 .481 .475 .455 .455 .455 .455	1
Overal 1 2 3 3 4 5 5 At Hon 1 2 3 3	1 1979-80 1978-79 1983-84 1977-78 1978-79 1973-74 2d 1978-79 1978-79 1983-84 1994-95 1989-90 1998-99 2dd/Neutal	<u>W</u> 36 33 27 24 27 <u>W</u> 18 13 8 <u>W</u> 18 20 13  G 28 27 27 27 28 27 27 28 27 27 28 27 27 28 27 27 28 27 27 28 27 27 28 27 27 28 27	2 3 4 6 7 L 0 0 0 1 1 L 2 3 2 2 W 2 4 6 7 7 9 9 9 9 9 9 9 9 9 9 9 9 9 9 9 9 9	.947 .917 .871 .800 .794 .794 .1.000 1.000 .888 .900 .870 .867 .867 .25 .22 .19 .18 .18 .11 .9 .8 .8 .8 .8 .8 .8 .8 .8 .8 .8 .8 .8 .8	Most Made	80 38 79 36 84 31 81 34 83 30  80 38 79 36 81 34 84 31 91 29 6 FGM 84 1118 80 1352 81 1118 83 888 79 1234 86 827  6 FGM 04 598 90 709 05 619 95 620	1352 1234 1118 888 2762 2714 2325 2209 1927 FGA 2209 2762 2325 1869 2714 1817 FGA 1596 1827 1591 1588	35.6 34.3 36.1 32.9 29.6 Per 72.7 75.4 68.4 71.3 66.4 Pct .506 .490 .481 .475 .455 .455 .455 .455	1
Overal 1 2 3 3 4 5 5 At Hon 1 2 3 3 On Ros 1 2 3 3 5 5 At Hon 1 2 3 3 5 5 On Ros 1 2 3 3 5 5 6 On Ros 1 2 3 3 6 On Ros 1 2 3 6 On Ros 1	1 1979-80 1978-79 1983-84 1977-78 1979-80 1978-79 1973-74 2d 1979-80 1978-79 1983-84 Losses 1 2003-04 1994-95 1988-89 1993-94 1991-92 1995-96 1988-99 1998-99 2dd/Neutal 2003-04	W 36 33 27 24 27 W 18 13 8 W 18 20 13  G 28 27 27 27 28 27 28 27 27 28 28 27 28 28 27 28 28 27 28 28 27 28 28 28 27 28 28 28 28 28 28 28 28 28 28 28 28 28	2 3 4 6 7 L 0 0 0 1 L 2 3 2 2 W 3 5 8 8 8 10 9 W 2 4 6 6 7 W 1	.947 .917 .871 .800 .794 .794 .1000 .888 .900 .870 .867 .867 .867	Most Made	80 38 79 36 84 31 81 34 83 30  80 38 79 36 81 34 84 31 91 29 6 FGM 84 1118 80 1352 81 1118 83 888 79 1234 86 827  6 FGM 04 598 90 709 05 619 95 620	1352 1234 1118 888 2762 2714 2325 2209 1927 FGA 2209 2762 2325 1869 2714 1817 FGA 1596 1827 1591 1588	35.6 34.3 36.1 32.9 29.6 Per 72.7 75.4 68.4 71.3 66.4 Pct .506 .490 .481 .475 .455 .455 .455 .455	1
Overal 1 2 3 3 4 5 5 At Hon 1 2 3 3 On Ros 1 2 3 3 5 5 At Hon 1 2 3 3 5 5 On Ros 1 2 3 3 5 5 6 On Ros 1 2 3 3 6 On Ros 1 2 3 6 On Ros 1	1979-80 1978-79 1983-84 1977-78 1980-81 1979-80 1978-79 1973-74 2003-04 1978-79 1983-84 Losses 1 2003-04 1994-95 1998-89 1993-94 1991-92 1995-96	<u>W</u> 36 33 27 24 27 <u>W</u> 18 13 8 <u>W</u> 18 20 13 <u>G</u> 28 27 27 27 28 27 27 27 28 27 27 28 13 13 14 15 <u>G</u> 15 14	2 3 4 6 7 L 0 0 0 1 1 L 2 3 2 2 W 2 4 6 7 7 9 9 9 9 9 9 9 9 9 9 9 9 9 9 9 9 9	.947 .917 .871 .800 .794 .794 .900 .888 .900 .870 .867 .867 .867	Most Made	80 38 79 36 84 31 81 34 83 30  80 38 79 36 81 34 84 31 91 29 6 FGM 84 1118 80 1352 81 1118 83 888 79 1234 86 827  6 FGM 04 598 90 709 05 619 95 620	1352 1234 1118 888 2762 2714 2325 2209 1927 FGA 2209 2762 2325 1869 2714 1817 FGA 1596 1827 1591 1588	35.6 34.3 36.1 32.9 29.6 Per 72.7 75.4 68.4 71.3 66.4 Pct .506 .490 .481 .475 .455 .455 .455 .455	1

Three-Pointers			
Most Made	<u>G</u>	ЗРМ	<u>Per</u>
1 2002-03	28	181	6.46
2 2003-04	28	171	6.11
3 2001-02 4 1996-97	28 27	147 126	5.25 4.67
2000-01	29	126	4.34
<u>Most Tried</u> 1 2003-04	<u>G</u> 28	<u>3PA</u> 564	<u>Per</u> 20.1
2 2003-04	28	517	18.5
3 1996-97	27	426	15.8
2001-02	28	426	15.3
5 2004-05	28	382	13.6
Best Accuracy	<u>3PM</u>	<u>3PA</u>	<u>Pct</u>
1 1997-98	107	291	.368
2 1999-00 3 2002-03	111 181	304 517	.365 .350
4 2000-01	126	361	.349
5 2001-02	147	426	.345
Mamt Aggurgay	2DM	3PA	Dot
Worst Accuracy 1 1989-90	<u>ЗРМ</u> 26	101	<u>Pct</u> .257
2 2004-05	104	382	.272
3 1993-94	89	315	.283
4 1992-93	75	264	.284
Free Throws			
Most Made	<u>G</u>	<u>FTM</u>	<u>Per</u>
1 1980-81 1979-80	34 38	478 478	14.0 12.6
3 1999-00	30	462	15.4
4 1990-91	29	456	15.7
5 1996-97	27	425	15.7
Most Tried	G	FTA	Per
1 1990-91	29	690	23.8
2 1999-00	30	683	22.8
3 1980-81 4 1979-80	34 38	678 672	19.9 17.7
5 1996-97	27	649	24.0
<u>Best Accuracy</u>	FTM	FTA	<u>Pct</u>
1 2001-02 2 1978-79	398 400	541 553	.736 .723
1 2001-02 2 1978-79 3 1979-80	398 400 478	541 553 672	.736 .723 .711
1 2001-02 2 1978-79 3 1979-80 4 1980-81	398 400 478 478	541 553 672 678	.736 .723 .711 .705
1 2001-02 2 1978-79 3 1979-80	398 400 478	541 553 672	.736 .723 .711
1 2001-02 2 1978-79 3 1979-80 4 1980-81 1994-95 Worst Accuracy	398 400 478 478 401	541 553 672 678 569	.736 .723 .711 .705 .705
1 2001-02 2 1978-79 3 1979-80 4 1980-81 1994-95 <i>Worst Accuracy</i> 1 1975-76	398 400 478 478 401 <i>FIM</i> 211	541 553 672 678 569 <i>FTA</i> 406	.736 .723 .711 .705 .705 .705
1 2001-02 2 1978-79 3 1979-80 4 1980-81 1994-95 Worst Accuracy 1 1975-76 2 1986-87	398 400 478 478 401 <i>FIM</i> 211 291	541 553 672 678 569 <i>FTA</i> 406 488	.736 .723 .711 .705 .705 .705 .705
1 2001-02 2 1978-79 3 1979-80 4 1980-81 1994-95 <i>Worst Accuracy</i> 1 1975-76	398 400 478 478 401 <i>FIM</i> 211	541 553 672 678 569 <i>FTA</i> 406	.736 .723 .711 .705 .705 .705
1 2001-02 2 1978-79 3 1979-80 4 1980-81 1994-95 Worst Accuracy 1 1975-76 2 1986-87 3 2004-05 4 1981-82	398 400 478 478 401 <u>FTM</u> 211 291 284	541 553 672 678 569 <u>FTA</u> 406 488 460	.736 .723 .711 .705 .705 .705 .705
1 2001-02 2 1978-79 3 1979-80 4 1980-81 1994-95 Worst Accuracy 1 1975-76 2 1986-87 3 2004-05 4 1981-82 Rebounds	398 400 478 478 401 <u>FIM</u> 211 291 284 286	541 553 672 678 569 <i>FIA</i> 406 488 460 457	.736 .723 .711 .705 .705 .705 .519 .596 .617 .626
1 2001-02 2 1978-79 3 1979-80 4 1980-81 1994-95 Worst Accuracy 1 1975-76 2 1986-87 3 2004-05 4 1981-82	398 400 478 478 401 <u>FTM</u> 211 291 284	541 553 672 678 569 <u>FTA</u> 406 488 460	.736 .723 .711 .705 .705 .705 .705
1 2001-02 2 1978-79 3 1979-80 4 1980-81 1994-95 Worst Accuracy 1 1975-76 2 1986-87 3 2004-05 4 1981-82 Rebounds Most Overall 1 1979-80 2 1980-81	398 400 478 478 401 <u>FTM</u> 211 291 284 286	541 553 672 678 569 <u>FIA</u> 406 488 460 457 <u>Reb</u> 1721 1498	.736 .723 .711 .705 .705 .705 .519 .596 .617 .626
1 2001-02 2 1978-79 3 1979-80 4 1980-81 1994-95 Worst Accuracy 1 1975-76 2 1986-87 3 2004-05 4 1981-82 Rebounds Most Overall 1 1979-80 2 1980-81 3 1978-79	398 400 478 478 401 <u>FIM</u> 211 291 284 286	541 553 672 678 569 <u>FFA</u> 406 488 460 457 <u>Reb</u> 1721 1498 1433	.736 .723 .711 .705 .705 .705 .519 .596 .617 .626
1 2001-02 2 1978-79 3 1979-80 4 1980-81 1994-95 Worst Accuracy 1 1975-76 2 1986-87 3 2004-05 4 1981-82 Rebounds Most Overall 1 1979-80 2 1980-81	398 400 478 478 401 <u>FTM</u> 211 291 284 286	541 553 672 678 569 <u>FIA</u> 406 488 460 457 <u>Reb</u> 1721 1498	.736 .723 .711 .705 .705 .705 .519 .596 .617 .626
1 2001-02 2 1978-79 3 1979-80 4 1980-81 1994-95 Worst Accuracy 1 1975-76 2 1986-87 3 2004-05 4 1981-82 Rebounds Most Overall 1 1979-80 2 1980-81 3 1978-79 4 1983-84 5 1982-83	398 400 478 478 401 <u>FTM</u> 211 291 284 286 <u>G</u> 38 34 36 31 30	541 553 672 678 569 FIA 406 488 460 457 Reb 1721 1498 1433 1399 1259	.736 .723 .711 .705 .705 .705 .705 .596 .617 .626 .617 .626
1 2001-02 2 1978-79 3 1979-80 4 1980-81 1994-95  Worst Accuracy 1 1975-76 2 1986-87 3 2004-05 4 1981-82  Rebounds Most Overall 1 1979-80 2 1980-81 3 1978-79 4 1983-84 5 1982-83  Most Offensive	398 400 478 478 401 <u>FIM</u> 211 291 284 286 38 34 36 31 30	541 553 672 678 569 FIA 406 488 460 457 Reb 1721 1498 1433 1399 1259 OReb	.736 .723 .711 .705 .705 .705 .519 .596 .617 .626 .626 .626 .626 .627 .628 .629 .629 .629 .629 .629 .629 .629 .629
1 2001-02 2 1978-79 3 1979-80 4 1980-81 1994-95 Worst Accuracy 1 1975-76 2 1986-87 3 2004-05 4 1981-82 Rebounds Most Overall 1 1979-80 2 1980-81 3 1978-79 4 1983-84 5 1982-83	398 400 478 478 401 211 291 284 286 38 34 36 31 30	541 553 672 678 569 FTA 406 488 460 457 Reb 1721 1498 1433 1399 1259	.736 .723 .711 .705 .705 .705 .519 .596 .617 .626 .626 .626 .626 .626 .626 .627 .628 .44.1 .41.9
1 2001-02 2 1978-79 3 1979-80 4 1980-81 1994-95  Worst Accuracy 1 1975-76 2 1986-87 3 2004-05 4 1981-82  Rebounds Most Overall 1 1979-80 2 1980-81 3 1978-79 4 1983-84 5 1982-83  Most Offensive	398 400 478 478 401 <u>FIM</u> 211 291 284 286 38 34 36 31 30	541 553 672 678 569 FIA 406 488 460 457 Reb 1721 1498 1433 1399 1259 OReb	.736 .723 .711 .705 .705 .705 .519 .596 .617 .626 .626 .626 .626 .627 .628 .629 .629 .629 .629 .629 .629 .629 .629
1 2001-02 2 1978-79 3 1979-80 4 1980-81 1994-95  Worst Accuracy 1 1975-76 2 1986-87 3 2004-05 4 1981-82  Rebounds Most Overall 1 1979-80 2 1980-81 3 1978-79 4 1983-84 5 1982-83  Most Offensive 1 1990-91 2 1989-90 3 1991-92 4 1999-00	398 400 478 478 401 211 291 284 286 38 34 36 31 30 6 29 28 28 28 30	541 553 672 678 569 FIA 406 488 460 457 Reb 1721 1498 1433 1399 1259 OReb 474 453 430 427	.736 .723 .711 .705 .705 .705 .596 .617 .626 .626 .626 .626 .63 .44.1 .39.8 .45.1 .41.9 .63 .63 .63 .63 .63 .63 .63 .63 .63 .63
1 2001-02 2 1978-79 3 1979-80 4 1980-81 1994-95  Worst Accuracy 1 1975-76 2 1986-87 3 2004-05 4 1981-82  Rebounds Most Overall 1 1979-80 2 1980-81 3 1978-79 4 1983-84 5 1982-83  Most Offensive 1 1990-91 2 1989-90 3 1991-92	398 400 478 478 401 ETM 211 291 284 286 38 34 36 31 30 <u>G</u> 29 28 28	541 553 672 678 569 FIA 406 488 460 457 Reb 1721 1498 1433 1399 1259 OReb 474 453 430	736 723 711 705 705 705 826 .519 .596 .617 .626 Per 45.3 44.1 39.8 45.1 41.9 Per 16.3 16.2 15.4
1 2001-02 2 1978-79 3 1979-80 4 1980-81 1994-95  Worst Accuracy 1 1975-76 2 1986-87 3 2004-05 4 1981-82  Rebounds  Most Overall 1 1979-80 2 1980-81 3 1978-79 4 1983-84 5 1982-83  Most Offensive 1 1990-91 2 1989-90 3 1991-92 4 1999-00	398 400 478 478 401 <u>FTM</u> 211 291 284 286 38 34 36 31 30 <u>G</u> 29 28 28 30 28	541 553 672 678 569 FIA 406 488 460 457 1721 1498 1433 1399 1259 OReb 474 453 430 427 420 Vs	.736 .723 .711 .705 .705 .705 .519 .596 .617 .626 .626 .626 .621 .621 .631 .631 .631 .642 .631 .642 .642 .643 .644 .644 .644 .644 .644 .644 .644
1 2001-02 2 1978-79 3 1979-80 4 1980-81 1994-95  Worst Accuracy 1 1975-76 2 1986-87 3 2004-05 4 1981-82  Rebounds Most Overall 1 1979-80 2 1980-81 3 1978-79 4 1983-84 5 1982-83  Most Offensive 1 1990-91 2 1989-90 3 1991-92 4 1999-00 5 1986-87  Widest Advantage 1 1983-84	398 400 478 478 401 ETM 211 291 284 286 38 34 36 31 30 29 28 28 30 28 45.1	541 553 672 678 569 FIA 406 488 460 457 ***********************************	736 723 711 705 705 705 Pct 519 596 617 626 Per 45.3 44.1 39.8 45.1 41.9 Per 16.3 16.2 15.4 14.2 15.0 Marg 7.8
1 2001-02 2 1978-79 3 1979-80 4 1980-81 1994-95  Worst Accuracy 1 1975-76 2 1986-87 3 2004-05 4 1981-82  Rebounds  Most Overall 1 1979-80 2 1980-81 3 1978-79 4 1983-84 5 1982-83  Most Offensive 1 1990-91 2 1989-90 3 1991-92 4 1999-00 5 1986-87  Widest Advantage 1 1983-84 2 1985-86	398 400 478 478 401 211 291 284 286 38 34 36 31 30 <u>G</u> 29 28 28 30 28 28 45.1 43.7	541 553 672 678 569 FIA 406 488 460 457 Reb 1721 1498 1433 1399 1259 OReb 474 453 430 427 420 Vs 37.3 36.7	.736 .723 .711 .705 .705 .705 .519 .596 .617 .626 .617 .626 .626 .617 .626 .617 .626 .617 .626 .617 .626 .617 .626 .617 .626 .617 .626 .617 .626 .617 .627 .627 .627 .627 .627 .627 .627 .62
1 2001-02 2 1978-79 3 1979-80 4 1980-81 1994-95  Worst Accuracy 1 1975-76 2 1986-87 3 2004-05 4 1981-82  Rebounds Most Overall 1 1979-80 2 1980-81 3 1978-79 4 1983-84 5 1982-83  Most Offensive 1 1990-91 2 1989-90 3 1991-92 4 1999-00 5 1986-87  Widest Advantage 1 1983-84	398 400 478 478 401 ETM 211 291 284 286 38 34 36 31 30 29 28 28 30 28 45.1	541 553 672 678 569 FIA 406 488 460 457 ***********************************	736 723 711 705 705 705 Pct 519 596 617 626 Per 45.3 44.1 39.8 45.1 41.9 Per 16.3 16.2 15.4 14.2 15.0 Marg 7.8
1 2001-02 2 1978-79 3 1979-80 4 1980-81 1994-95  Worst Accuracy 1 1975-76 2 1986-87 3 2004-05 4 1981-82  Rebounds  Most Overall 1 1979-80 2 1980-81 3 1978-79 4 1983-84 5 1982-83  Most Offensive 1 1990-91 2 1989-90 3 1991-92 4 1999-00 5 1986-87  Widest Advantage 1 1983-84 2 1985-86 3 1980-81	398 400 478 478 401 211 291 284 286 33 34 36 31 30 29 28 28 28 30 28 45.1 43.7 44.1	541 553 672 678 569 FIA 406 488 460 457 Reb 1721 1498 1433 1399 1259 OReb 474 453 430 427 420 Vs 37.3 36.7 38.7	.736 .723 .711 .705 .705 .519 .596 .617 .626 .626 .626 .621 .63 .16.2 .15.4 .14.9 
1 2001-02 2 1978-79 3 1979-80 4 1980-81 1994-95  Worst Accuracy 1 1975-76 2 1986-87 3 2004-05 4 1981-82  Rebounds Most Overall 1 1979-80 2 1980-81 3 1978-79 4 1983-84 5 1982-83  Most Offensive 1 1990-01 2 1989-90 3 1991-92 4 1999-00 5 1986-87  Widest Advantage 1 1983-84 2 1985-86 3 1980-81 4 1981-82 5 1984-85	398 400 478 478 401 211 291 284 286 38 34 36 31 30 28 29 28 28 30 28 45.1 43.7 44.1 44.6 42.2	541 553 672 678 569 FIA 406 488 460 457 1721 1498 1433 1399 1259 OReb 474 453 430 427 420 Vs 37.3 36.7 38.7 39.8 37.6	736 723 711 705 705 705 Pct 519 596 .617 .626  Per 45.3 44.1 39.8 45.1 41.9  Per 16.3 16.2 15.4 14.2 15.0  Marg 7.8 7.0 5.4 4.8
1 2001-02 2 1978-79 3 1979-80 4 1980-81 1994-95  Worst Accuracy 1 1975-76 2 1986-87 3 2004-05 4 1981-82  Rebounds  Most Overall 1 1979-80 2 1980-81 3 1978-79 4 1983-84 5 1982-83  Most Offensive 1 1990-91 2 1989-90 3 1991-92 4 1999-00 5 1986-87  Widest Advantage 1 1983-84 2 1985-86 3 1980-81 4 1981-82 5 1984-85	398 400 478 478 401 211 291 284 286 31 30 6 29 28 28 30 28 45.1 44.6 42.2 For	541 553 672 678 569 FTA 406 488 460 457 Reb 1721 1498 1433 1399 1259 OReb 474 453 430 427 420 Vs 37.3 36.7 38.7 39.8 37.6 Vs	736 723 711 705 705 705 519 596 617 626  Per 45.3 44.1 41.9  Per 16.3 16.2 15.4 14.2 15.0  Marg 7.8 4.8 4.6
1 2001-02 2 1978-79 3 1979-80 4 1980-81 1994-95  Worst Accuracy 1 1975-76 2 1986-87 3 2004-05 4 1981-82  Rebounds Most Overall 1 1979-80 2 1980-81 3 1978-79 4 1983-84 5 1982-83  Most Offensive 1 1990-91 2 1989-90 3 1991-92 4 1999-00 5 1986-87  Widest Advantage 1 1983-84 2 1985-86 3 1980-81 4 1981-82 5 1984-85  Widest Deficit 1 2003-04 2 1994-95	398 400 478 478 401 211 291 284 286 38 34 36 31 30 29 28 28 30 28 28 45.1 43.7 44.6 42.2 Eor 35.9 38.7	541 553 672 678 569 FIA 406 488 460 457 1721 1498 1433 1399 1259 OReb 474 453 430 427 420 Vs 37.3 36.7 38.7 39.8 37.6	736 723 711 705 705 705 824 519 596 617 626  845.3 44.1 39.8 45.1 41.9  827 16.3 16.2 15.4 14.2 15.0  848 4.6  848 4.6  848 84.6
1 2001-02 2 1978-79 3 1979-80 4 1980-81 1994-95  Worst Accuracy 1 1975-76 2 1986-87 3 2004-05 4 1981-82  Rebounds Most Overall 1 1979-80 2 1980-81 3 1978-79 4 1983-84 5 1982-83  Most Offensive 1 1990-91 2 1989-90 3 1991-92 4 1999-00 5 1986-87  Widest Advantage 1 1983-84 2 1985-86 3 1980-81 4 1981-82 5 1984-85  Widest Deficit 1 2003-04 2 1994-95 3 1987-88	398 400 478 478 478 401 291 284 286 38 34 36 31 30 29 28 28 30 28 45.1 43.7 44.6 42.2 For 35.9 38.7 37.6	541 553 672 678 569 FIA 406 488 460 457 1721 1498 1433 1399 1259 OReb 474 453 430 427 420 Vs 37.3 36.7 39.8 37.6 Vs 39.6 42.3 40.5	736 723 711 705 705 705 705 705 824 519 596 617 626 845.3 44.1 39.8 45.1 41.9 88 7.0 16.2 15.4 14.2 15.0 88 7.0 5.4 4.8 4.6 88 69 607 7.8 7.0 5.4 608 7.8 7.0 608 7.8 7.8 7.0 608 7.8 7.8 7.0 7.8 7.8 7.0 7.8 7.8 7.8 7.0 7.8 7.8 7.8 7.8 7.8 7.8 7.8 7.8 7.8 7.8
1 2001-02 2 1978-79 3 1979-80 4 1980-81 1994-95  Worst Accuracy 1 1975-76 2 1986-87 3 2004-05 4 1981-82  Rebounds  Most Overall 1 1979-80 2 1980-81 3 1978-79 4 1983-84 5 1982-83  Most Offensive 1 1990-91 2 1989-90 3 1991-92 4 1999-00 5 1986-87  Widest Advantage 1 1983-84 2 1985-86 3 1980-81 4 1981-82 5 1984-85  Widest Deficit 1 2003-04 2 1994-95 3 1987-88 4 1996-97	398 400 478 478 401 211 291 284 286 31 30 6 29 28 28 30 28 28 30 28 45.1 44.6 42.2 For 35.9 38.6 37.6	541 553 672 678 569 FTA 406 488 460 457 Reb 1721 1498 1433 1399 1259 OReb 474 453 430 427 420 Vs 37.3 36.7 38.7 39.8 37.6 Vs 39.6 42.5 40.5 39.9	.736 .723 .711 .705 .705 .705 .519 .596 .617 .626 .626 .621 .63 .64.1 .41.9 .78 .70 .5.4 .4.8 .4.6 .70 .78 .70 .70 .78 .70 .70 .70 .70 .70 .70 .70 .70 .70 .70
1 2001-02 2 1978-79 3 1979-80 4 1980-81 1994-95  Worst Accuracy 1 1975-76 2 1986-87 3 2004-05 4 1981-82  Rebounds Most Overall 1 1979-80 2 1980-81 3 1978-79 4 1983-84 5 1982-83  Most Offensive 1 1990-91 2 1989-90 3 1991-92 4 1999-00 5 1986-87  Widest Advantage 1 1983-84 2 1985-86 3 1980-81 4 1981-82 5 1984-85  Widest Deficit 1 2003-04 2 1994-95 3 1987-88	398 400 478 478 478 401 291 284 286 38 34 36 31 30 29 28 28 30 28 45.1 43.7 44.6 42.2 For 35.9 38.7 37.6	541 553 672 678 569 FIA 406 488 460 457 1721 1498 1433 1399 1259 OReb 474 453 430 427 420 Vs 37.3 36.7 39.8 37.6 Vs 39.6 42.3 40.5	736 723 711 705 705 705 705 705 824 519 596 617 626 845.3 44.1 39.8 45.1 41.9 88 7.0 16.2 15.4 14.2 15.0 88 7.0 5.4 4.8 4.6 88 69 607 7.8 7.0 5.4 608 7.8 7.0 608 7.8 7.8 7.0 608 7.8 7.8 7.0 7.8 7.8 7.0 7.8 7.8 7.8 7.0 7.8 7.8 7.8 7.8 7.8 7.8 7.8 7.8 7.8 7.8

	G	Δete	Per
1980-81			17.4
1979-80	38	592	15.6
1983-84	31	566	18.3
1987-88	28	519	18.5
1982-83	30	510	17.0
S			
	_		<u>Per</u>
			18.1
			11.3 14.3
			12.6
2002-03	28	288	10.3
ed Shots			
	_		<u>Per</u>
			5.43
			4.54 4.21
			3.07
			2.41
1900-01	34	02	2.41
vers	G	TOs	Per
1979-80	38	746	19.6
1980-81	34	727	21.4
1978-79	36	716	19.9
1981-82	27	671	24.9
1982-83	30	652	21.7
<u>st</u>	<u>G</u>	<u>TOs</u>	<u>Per</u>
			18.3
			18.4 19.4
			19.4
1984-85	28	531	18.9
Forced	G	TOs	Per
1980-81	34	803	23.6
1999-00	30	633	21.1
1983-84	31	633	20.4
1990-91	29	626	21.6
1992-93	28	596	21.3
nal Fouls		25	
1000.04			<u>Per</u>
			18.7
			21.5
			20.9 19.4
1990-91	29 28	561	20.0
	1983-84 1987-88 1987-88 1978-79 1979-80 1992-93 1995-96 2002-03 <b>ed Shots</b> 1986-87 1987-88 1991-92 1980-81 1979-80 1980-81 1979-80 1980-81 1979-80 1981-82 1982-83 1991-92 1981-83 1981-84 1991-93 1981-81 1992-93 <b>nal Fouls</b> 1980-81 1991-95 1990-91	1979-80 38 1983-84 31 1987-88 28 1982-83 30  S  1978-79 36 1979-80 38 1992-93 28 1995-96 27 2002-03 28  ed Shots  1986-87 28 1987-88 28 1987-88 28 1987-88 28 1991-92 28 1980-81 34 1978-79 36 1981-82 27 1982-83 30  S  Ed G G G G G G G G G G G G G G G G G G G	1980-81 34 592 1979-80 38 592 1983-84 31 566 1987-88 28 519 1982-83 30 510  S  GG Stis 1978-79 36 651 1979-80 38 429 1992-93 28 401 1995-96 27 340 2002-03 28 288  ed Shots  1986-87 28 152 1987-88 28 127 1985-86 28 118 1991-92 28 86 1980-81 34 82  vers  GG TOS 1979-80 38 746 1981-82 7 671 1982-83 30 652  stig GG TOS 1998-97 27 495 2002-03 28 515 1988-89 27 525 1998-96 27 525 1998-96 27 525 1998-81 34 803 1999-91 29 626 1999-93 28 596  nal Fouls  GG PFS 1990-91 29 564

85 2005-06 Dayton Basketball



85

# **SINGLE-GAME MARKS**



Most Points By U	JD	Onnonet			ш	0	14/7
<u>Date</u>		<u>Opponent</u>		DAIOW.	<u>UD</u>	<u>Opp</u>	<u>W/L</u>
Mar 6, 1981		Mount St. Joseph's	(	DAISW	111	73	W
Jan 23, 1978	at	Capital			112	30	W
Mar 6, 1981		Xavier			111	73	W
Jan 12, 1979		Akron			110	26	W
Jan 19, 1977		Earlham			109	30	W
Jan 31, 1978		Ohio Dominican			109	55	W
Jan 16, 1978		Wittenberg			107	28	W
Jan 14, 1984		Charleston			107	84	W
Feb 15, 1978	at	Ohio			106	63	W
Mar 15, 1980	VS	California State (Pa.)			105	88	W
Mar 23, 1978	VS	Seton Hall		AIAW	105	97	W
Most Points Aga	inst UD						
<u>Date</u>		<u>Opponent</u>			<u>UD</u>	<u> Opp</u>	<u>W/L</u>
Nov 25, 1989	VS	North Carolina State		SC	66	105	L
Jan 10, 1986	at	Western Kentucky			75	104	L
Jan 18, 1997		Virginia Tech		2 ot	98	103	L
Dec 4, 1991	at	Bowling Green			82	103	L
Mar 5, 1994	at	Marquette			62	103	L
Jan 17, 1984		Cleveland State		ot	103	100	W
Mar 24, 1978	VS	Southeast Louisiana		AIAW	96	100	L
Nov 30, 1990	at	East Carolina		ECC	80	100	L
Jan 16, 1993	at	La Salle			67	100	L
,							
Most Points by E	Both Tea	ms					
Date		<u>Opponent</u>		UD	<u>Opp</u>	<u>Total</u>	W/L
Jan 17, 1984		Cleveland State	ot	103	100	203	W
Mar 23, 1978	VS	Seton Hall	AIAW	105	97	202	W
Jan 18, 1997	••	Virginia Tech	2 ot	98	103	201	Ĺ
Mar 24, 1978	VS	Southeast Louisiana	AIAW	96	100	196	Ĺ
Mar 15, 1980	VS	California State (Pa.)	/U/VV	105	88	193	W
Jan 14, 1984	VS	Charleston		107	84	191	W
		Florida	WINIT				
Mar 15, 2000	-4		WNIT	93	97	190	L
Dec 4, 1991	at	Bowling Green, OH	OAICW	82	103	185	L
Mar 6, 1981		Xavier	OAISW	111	73	184	W
Fewest Points Al	lowed						
Date		Opponent			UD	Орр	W/L
Feb 23, 1972		Xavier			53	14	W
Mar 1, 1973	VS	Ohio Wesleyan			41	19	W
Feb 4, 1971	VS				45	19	W
		Wilmington Wilmington			32	21	W
Feb 8, 1969		o .					
Jan 25, 1973		Earlham			49	21	W
Jan 19, 1976		Wilmington			73	21	W
Feb 7, 1972	at	Wilmington			42	22	W
Feb 11, 1974	VS	Wright State			53	22	W
Mar 2, 1974	VS	Ohio Northern			56	22	W
Jan 25, 1975	VS	Ohio Northern			56	22	W
Fewest Points B	y UD					•	147.0
<u>Date</u>		<u>Opponent</u>			<u>UD</u>	<u>Opp</u>	<u>W/L</u>
Mar 2, 1972	at	Cedarville			26	47	L
Mar 2, 1973		Akron			26	35	L
Feb 5, 1972		Ohio State			27	35	L
Mar 26, 1971		Bowling Green		ST	30	52	L
Feb 15, 1969	at	Eastern Kentucky			30	42	L
Feb 11, 2005		Massachusetts			30	52	L
Mar 20, 1969	VS	Iowa Wesleyan			31	54	L
Feb 21, 1972	at	Cedarville			31	51	L
Feb 8, 1973	at	Ohio Northern			31	37	L
Feb 20, 1973	at	Mount St. Joseph			31	48	L
Fewest Points by	/ Both Te	eams					
<u>Date</u>		<u>Opponent</u>		<u>UD</u>	<u> Opp</u>	<u>Total</u>	W/L
Feb 8, 1969		Wilmington		32	21	53	W
Mar 1, 1973	VS	Ohio Wesleyan		41	19	60	W
Mar 2, 1973		Akron		26	35	61	L
Feb 5, 1972		Ohio State		27	35	62	L
Feb 10, 1970	at	Mount St. Joseph		36	26	62	W
Mar 27, 1971		Akron		35	29	64	W
Feb 7, 1972	at	Wilmington		42	22	64	W
Feb 4, 1971	-	Wilmington		45	19	64	W
Jan 20, 1970	at	Hanover		40	25	65	W
Jun 20, 1310	al	Harrovoi		+0	20	00	**

Widest Margin of \	Victory						
<u>Date</u>		<u>Opponent</u>		<u>UD</u>	<u> Opp</u>	Marg.	W/L
Jan 12, 1979		Akron		110	26	84	W
Jan 23, 1978	at	Capital		112	30	82	W
Jan 19, 1977		Earlham		109	30	79	W
Jan 16, 1978		Wittenberg		107	28	79	W
Mar 1, 1979		Mount St. Joseph		121	53	68	W
Mar 3, 1977	VS	Marietta		95	30	65	W
Feb 28, 1985		Xavier		90	33	57	W
Dec 18, 2001		Wright State		89	34	55	W
Dec 12, 1979		Xavier		101	46	55	W
Widest Margin of I	Defeat						
<u>Date</u>		<u>Opponent</u>		<u>UD</u>	<u> Opp</u>	Marg.	W/L
Jan 20, 1995	at	Memphis		43	89	46	L
Dec 18, 1994	at	Toledo, OH		49	91	42	L
Jan 31, 1976	at	Eastern Kentucky		38	79	41	L
Dec 17, 1988	at	Eastern Illinois		48	89	41	L
Mar 22, 1977	VS	Southeastern Louisiana	AIAW	50	91	41	L
Mar 5, 1994	at	Marquette		62	103	41	L
Feb 3, 1973	at	Ohio State		42	82	40	L
Dec 30, 1999	at	Vanderbilt		46	86	40	Ĺ
Nov 25, 1989	VS	North Carolina State	SC	66	105	39	L
Feb 2, 1985	13	Western Kentucky	50	47	86	39	L
, <del>-</del>		<b>,</b>		•			
Field Goals Made							
<u>Date</u>		Opponent Mayor St. Jacobia				<u>F</u>	<u>G Mad</u>
Jan 24, 1980		Mount St. Joseph's					57
Field Goals Attem	pted						
<u>Date</u>	-	<u>Opponent</u>				1	FG Att
Feb 15, 1984	at	Butler					103
Field Cool Doves	200						
Field Goal Percent <u>Date</u>	uSC	<u>Opponent</u>		<u>FG</u>	FG Att		FG %
Mar 11, 1993		Butler		29	44		.659
,							
Free Throws Made							
<u>Date</u>		<u>Opponent</u>				E	TMade
Dec 29, 1984		St. John's					33
Free Throws Atten	not						
<u>Date</u>		<u>Opponent</u>					FT Att
Dec 29, 1984		St. John's					43
Mar 5, 1994		Marquette					43
Free Throws Perce	ntage	Opponent			FT ^++		CT 0/
<u>Date</u>		<u>Opponent</u>		<u>FT</u>	FT Att		FT %
Feb 10, 1979		Ashland		12	12		1.000
Jan 7, 2003		Xavier		10	10	1	1.000
Three Pointers Ma	de						
<u>Date</u>		Opponent				3	Made
Nov 27, 1994		Duquesne				_	12
Jan 7, 2003		Xavier					12
Three Pointers Att	empt						٠.
<u>Date</u>		<u>Opponent</u>					3 Att
Jan 10, 2003		La Salle					29
Three Point Percen	itage						
<u>Date</u>	- 3-	<u>Opponent</u>		<u>3 pt</u>	3pt Att		3Pt %
Feb 16, 1989		Saint Louis		2	2		1.00
Dohour de							
Rebounds		<u>Opponent</u>		<u>Off</u>	<u>Def</u>		Total
Date				<u>011</u> 27	<u>ber</u> 52		<u>Total</u> *79
							. / 4
<u>Date</u> Dec 18, 2004		Detroit		21	32		

2005-06 Dayton Basketball 86

10/25/05, 11:09 AM



05-2107\_gut





# **TEAM STREAKS**

Long	gest Wii	nning Streaks	
•		Began	<u>Ended</u>
<u>Over</u>	<u>all</u>		
1	18	Feb 2, 1980 win over Ohio State	Nov 29, 1980 loss to Indiana
2	16	Dec 8, 1979 win over West Virginia	Jan 26, 1980 loss to Northwestern
3	15	Dec 19, 1978 win over Eastern Michigan	Feb 19, 1979 loss to Ohio State
4	13	Feb 7, 1978 win over Mount St. Joseph	Mar 4, 1978 loss to Ashland
	13	Feb 22, 1979 win over Mount St. Joseph	Mar 23, 1979 loss to South Carolina St
	13	Jan 19, 1986 win over Depaul	Mar 5, 1986 loss to Detroit
7	12	Nov 26, 1983 win over Purdue	Jan 11, 1984 loss to Cincinnati
8	11	Jan 25, 1984 win over Western Kentucky	Mar 3, 1984 loss to Notre Dame
Start	t of Sea		
1	12	Nov 26, 1983 win over Purdue	Jan 11, 1984 loss to Cincinnati
2	6	Jan 22, 1974 win over Earlham	Feb 8, 1974 loss to Eastern Kentucky
3	5	Dec 2, 1978 win over Indiana	Dec 18, 1978 loss to Detroit
4	4	Jan 14, 1976 win over Miami-Ohio	Jan 24, 1976 loss to Ohio
<u>Hom</u>	e Game	<u>s</u>	
1	38	Feb 7, 1978 win over Mount St. Joseph	Nov 29, 1979 loss to Indiana
2	13	Dec 13, 1980 win over Ohio	Nov 28, 1981 loss to Charleston
3	10	Jan 14, 1984 win over Charleston	Nov 24, 1984 loss to Michigan
	10	Nov 30, 1985 win over Cincinnati	Mar 8, 1986 loss to Notre Dame
5	8	Nov 30, 1987 win over Bradley	Feb 20, 1988 loss to Cincinnati
6	7	Jan 26, 1974 win over Ohio Northern	Jan 18, 1975 loss to Kentucky
	7	Jan 22, 1977 win over Ohio	Feb 19, 1978 loss to Eastern Kentucky
	7	Feb 10, 1982 win over Illinois State	Jan 24, 1983 loss to Western Kentucky
	d Game	s	
1	15	Feb 8, 1980 win over Ball State	Jan 19, 1981 loss to Illinois State
2	11	Feb 22, 1979 win over Mount St. Joseph	Mar 23, 1979 loss to South Carolina St
3	10	Jan 21, 1975 win over Wilmington	Feb 28, 1975 loss to Ohio State
4	8	Jan 23, 1978 win over Capital	Mar 4, 1978 loss to Ashland
	8	Dec 8, 1979 win over West Virginia	Jan 26, 1980 loss to Northwestern
	8	Dec 3, 1983 win over Ball State	Jan 20, 1984 loss to Kentucky
_		sing Streaks	
<u>Over</u>			
1	12	Jan 18, 2004 loss to Saint Joseph's	Nov 19, 2004 win over Akron
2	9	Dec 19, 1997 loss to Marquette	Jan 22, 1998 win over Fordham
3	8	Dec 17, 1988 loss to Eastern Illinois	Jan 19, 1989 win over Saint Louis

_		
2	9	Dec 19, 1997 loss to Marquette
3	8	Dec 17, 1988 loss to Eastern Illinois
	8	Feb 10, 1992 loss to Virginia Tech

8 Dec 13, 2003 loss to Notre Dame

#### **Home Games** 8 Jan 18, 2004 loss to Saint Joseph's

2	6	Feb 11, 1987 loss to Northern Illinioi
3	5	Dec 19, 1997 loss to Marquette
4	4	Feb 14, 1973 loss to Kentucky
	4	Jan 4, 1994 loss to Notre Dame
	4	Feb 9, 1999 loss to St. Bonaventure

Nov 26, 2003 loss to Northwestern

#### Road Games 14 Nov 22, 2003 loss to Texas Pan-American

2	13	Feb 29, 1988 loss to Northern Illinois
3	11	Jan 29, 1997 loss to Saint Joseph's
4	10	Jan 9, 1982 loss to DePaul
5	9	Jan 20, 1995 loss to Memphis

Dec 1, 1992 win over Bradley

Jan 16, 2004 win over Fordham

Dec 18, 2004 win over Detroit Nov 30, 1987 win over Bradley Jan 22, 1998 win over Rhode Island Jan 26, 1974 win over Ohio Northern Feb 5, 1994 win over Louisville Nov 20, 1999 win over Wright State Dec 9, 2003 win over Wright State

Nov 19, 2004 win over Akron Feb 18, 1989 win over Evansville Jan 29, 1998 win over Rhode Island Dec 8, 1982 win over Miami-Ohio Dec 16, 1995 win over Georgia Southern

#### Flyer Scoring Streaks

#### Pts First Game Most Points, Two Straight Games

11100	er omico,	TWO Ottaignt dames
1	221	Jan 23, 1978 at Capital (112)
2	219	Jan 16, 1978 vs. Wittenberg (107)
3	210	Jan 14, 1984 vs. Charleston (107)
4	206	Jan 22, 1980 at Louisville (85)
5	201	Mar 23, 1978 vs. Seton Hall (105)
6	200	Jan 8, 1979 at Michigan (90)

Mar 6, 1981 vs. Xavier (111) 198 8 194 Jan 3, 1981 vs. Duke (99)

Feb 4, 1980 vs. Marshall (91) Mar 15, 1980 vs. California (PA) (105)

#### Most Points, Three Straight Games

	328	Jan 16 vs. Wittenberg (107)
)	289	Jan 14 at Morehead State (70)
	289	Jan 23 at Capital (112)
	289	Jan 19, 1980 at Ohio (83)
5	287	Mar 22, 1978 vs. Midland Luthe
	286	Dec 30, 1080 at Cincinnati (03

286 Mar 6, 1981 vs. Xavier (111)

#### Most Points, Four Straight Games

T	390	Jan 14, 1976 at Moreneau State (7
2	396	Jan 16, 1978 vs. Wittenberg (107)
3	375	Jan 11, 1978 vs. Miami (OH) (86)
4	374	Jan 17, 1980 vs. Purdue (85)
5	372	Feb 4, 1984 vs. Wright State (95)
6	369	Jan 23, 1978 at Capital (112)

369 Jan 28, 1984 vs. So. Illinois-Edwardsville (98)

#### **Last Game**

Jan 31, 1978 vs. Ohio Dominican (109)
Jan 23, 1978 at Capital (112)
Jan 17, 1984 vs. Cleveland St (103)
Jan 24, 1980 vs. Mt. St. Joseph (121)
Mar 24, 1978 vs. SE Louisiana (96)
Jan 12, 1979 vs. Akron (110)
Mar 7, 1981 vs. Wright State (87)
Jan 5, 1981 vs. Charleston (95)
Feb 8, 1980 at Ball State (102)
Mar 18, 1980 vs. Cal Poly-Pomona (88)

Jan 31, 1978 vs. Ohio Dominican (109) Jan 23, 1978 at Capital (112) Feb 2, 1978 at Ashland (68) Jan 24, 1980 vs. Mt. St. Joseph (121) Mar 24, 1978 vs. SE Louisiana (96) Jan 5, 1981 vs. Charleston (95) Mar 12, 1981 at Franklin (88)

Jan 31, 1978 vs. Ohio Dominican (109) Feb 2, 1978 at Ashland (68) Jan 23, 1978 at Capital (112) Jan 24, 1980 vs. Mt. St. Joseph (121) Feb 15, 1984 at Butler (103) Feb 4, 1978 vs. Louisville (80)

Feb 8, 1984 vs. Detroit (91)


Mos	st Points,	Five Straight Games	
1	484	Jan 11, 1978 vs. Miami (OH) (86)	J
2	476	Jan 16, 1978 vs. Wittenberg (107)	- 1
3	467	Jan 24, 1980 vs. Mt. St. Joseph (121)	F


Jan 14, 1978 at Morehead State (70) Jan 7, 1978 at Eastern Kentucky (85) Jan 15, 1980 vs. Illinois State (86)

Jan 31, 1978 vs. Ohio Dominican (109) Feb 4, 1978 vs. Louisville (80)

Feb 8, 1980 at Ball State (102) Feb 2, 1978 at Ashland (68) Jan 23, 1978 at Capital (112) Jan 24, 1980 vs. Mt. St. Joseph (121)

 $\textbf{\textit{Julie Johnson}} \ played \ just \ two \ years \ for \ the \ Flyers, \ but \ won \ 69 \ games \ including \ 18 \ in \ a \ row \ from \ Feb \ 2, \ 1980$ through the end of the season, which culminated in a AIAW National Championship.







# -

One-Point Games

# **UD IN ONE-POINT & OVERTIME GAMES**



Overtime Games						
<u>One Overtime</u>		•				
<u>Date</u>		<u>Opponent</u>		<u>UD</u>	<u>Op</u>	<u>Location</u>
Feb 27. 2005		Richmond	L	77	78	UD Arena
Dec 7, 2004	at	Wright State	W	65	55	Fairborn, OH
Jan 16, 2004		Fordham	W	70	67	UD Arena
Dec 17, 2002	at	Northwestern	W	56	49	Evanston, IL
Feb 24, 2002		Duquesne	W	71	69	UD Arena
Feb 17, 2002		La Salle	L	76	77	Philadelphia, PA
Jan 31, 2002	at	Massachusetts	L	58	65	Amherst, MA
Feb 7, 2001	at	Duquesne	L	67	71	Pittsburgh, PA
Jan 5, 2001	at	La Salle	W	75	72	Philadelphia, PA
Dec 4, 1999		Marquette	L	60	67	Milwaukee, WI
Feb 19, 1999	at	Saint Joseph's	L	53	62	Philadelphia, PA
Feb 21, 1998		Temple	W	88	81	UD Arena
Dec 10, 1994		Xavier	L	77	87	UD Arena
Feb 22, 1990	at	Butler	W	67	65	Indianapolis, IN
Jan 13, 1990		Loyola-Chicago	W	73	68	UD Arena
Jan 7, 1987	at	Eastern Kentucky	L	75	78	Richmond, KY
Dec 30, 1986		Michigan State	W	63	59	UD Arena
Mar 5, 1986	at	Detroit	L	75	78	Detroit, MI
Dec 14, 1984	at	Miami/Ohio	W	75	73	Oxford, OH
Jan 17, 1984		Cleveland State	W	103	100	UD Arena
Mar 1, 1982	at	Bowling Green	L	71	77	Bowling Green, OH
Feb 20, 1982	at	Michigan	L	79	82	Ann Arbor, MI
Feb 24, 1975		Mount St. Joseph	L	62	64	Dayton, OH
Feb 13, 1972		Eastern Kentucky	L	45	54	Dayton, OH
Two Overtimes						
<u>Date</u>		<u>Opponent</u>		<u>UD</u>	<u><b>Q</b></u> p	<u>Location</u>
Jan 18, 1997		Virginia Tech	L	98	103	UD Arena
Dec 5, 1992	VS	Radford (Carrier Classic)	W	92	90	Syracuse, NY
Jan 9, 1992	at	Notre Dame	L	70	76	Notre Dame, IN
Jan 26, 1976	at	Capitol	L	58	65	Columbus, OH
Three Overtimes						
<u>Date</u>		<u>Opponent</u>		<u>UD</u>	<u><b>Q</b></u> p	<u>Location</u>
Feb 27, 1999	VS	Virginia Tech (A-10)	L	72	73	Philadelphia, PA

Flyer Victories						
<u>Date</u>		<u>Opponent</u>		<u>UD</u>	<u>Op</u>	<u>Location</u>
Jan 30, 2005		Duquesne		55	54	UD Arena
Dec 21, 1999		Xavier		78	77	UD Arena
Dec 20, 1993		Wright State		62	61	UD Arena
Feb 8, 1992		Notre Dame		63	62	UD Arena
Mar 5, 1988		DePaul		69	68	UD Arena
Jan 28, 1987	at	Notre Dame		55	54	Notre Dame, IN
Dec 30, 1985	at	Toledo		72	71	Toledo, OH
Mar 12, 1983	at	Oakland NCAA		73	72	Oakland, MI
Feb 16, 1982		Eastern Kentucky		68	67	Dayton, OH
Mar 9, 1978	at	Morris Harvey MAIAW		69	68	Charleston, WV
Feb 1, 1969	at	Kent State		40	39	Kent, OH
Flyer Losses						
<u>Date</u>		<u>Opponent</u>		<u>UD</u>	<u>Op</u>	<u>Location</u>
Feb 27. 2005		Richmond	ot	77	78	UD Arena
Nov 21, 2004		Chicago State		55	56	UD Arena
Feb 17, 2002	at	La Salle	ot	76	77	Philadelphia, PA
Jan 30, 2000	at	Duquesne		65	66	Pittsburgh, PA
Feb 27, 1999	at	Virginia Tech	3ot	72	73	Philadelphia, PA
Feb 7, 1999	at	Duquesne		60	61	Pittsburgh, PA
Jan 23, 1992		Loyola-Chicago		60	61	UD Arena
Jan 15, 1985	at	Cincinnati		66	67	Cincinnati, OH
Dec 28, 1984	VS	Jackson State		74	75	Miami, FL
Dec 18, 1982		Toledo		69	69	UD Arena
Mar 22, 1978		Midland Lutheran		86	87	Dayton, OH
Jan 29, 1975		Miami/Ohio		51	52	Dayton, OH
Feb 20, 1971	at	Kent State		51	52	Kent, OH
Jan 17, 2003	at	Saint Joseph's		60	61	Philadelphia, PA
Feb 13, 2003	at	La Salle		69	70	Philadelphia, PA



**Cheryl Dickerson** hit the game-winning shot from the top of the key with two seasons left to give UD a 72-71 win over Toledo in 1985.









# **COACHING RECORDS**

#### **Coaching Summaries**

tu Ro	vman (1	0-10)						
<u> AII</u>	<u>Home</u>	<u>Away</u>	<u>Conf</u>		Post-Season			
W-L	<u>W-L</u>	<u>W-L</u>	W-L		<u>W-L</u>	<u>Tournament</u>		
4-7	3-1	1-6	-	Division II	0-2	NIT		
6-3	2-2	4-1	-	Division II	0-0	-		
	<u>All</u> <u>W-L</u> 4-7	All Home W-L W-L 4-7 3-1	W-L         W-L         W-L           4-7         3-1         1-6	All         Home         Away         Conf           W-L         W-L         W-L         W-L           4-7         3-1         1-6         -	All         Home         Away         Conf           W-L         W-L         W-L           4-7         3-1         1-6         — Division II	All         Home         Away         Conf         Post-Season           W-L         W-L         W-L         W-L         W-L           4-7         3-1         1-6         -         Division II         0-2		

Coach R. Elaine Dreitaine (106-65, 1 State Champ., 1 Regional Champ.)							
	<u>All</u>	<u>Home</u>	<u>Away</u>	<u>Conf</u>		Post-Season	
<u>Year</u>	<u>W-L</u>	<u>W-L</u>	W-L	W-L		<u>W-L</u>	<u>Tournament</u>
1970-71	11-5	7-2	4-3	_	Division II	3-1	State Tournament
1971-72	8-8	3-3	5-5	_	Division II	1-1	State Tournament
4070 70	- 40	0.4	0.0		B		O: . T

1971-72	8-8	3-3	5-5	_	Division II	1-1	State Tournament
1972-73	5-10	2-4	3-6	_	Division II	1-1	State Tournament
1973-74	15-5	6-0	9-5	_	Division II	3-0	State Tournament
1974-75	15-8	5-6	10-2	_	Division II	2-2	OAISW Tournament
1975-76	9-13	6-4	3-9	_	Division II	1-1	OAISW Tournament
1976-77	21-8	9-2	12-6	_	Division II	7-3	OAISW State Champions
1977-78	24-6	10-1	14-5	_	Division II	5-3	MAIAW Regional Champs

#### **Coach Maryalyce Jeremiah** (69-5, 1 AIAW Division II National Champ.)

	<u>Post-Season</u>		Conf	<u>Away</u>	<u>Home</u>	<u> AII</u>	
<u>Tournament</u>	<u>W-L</u>		<u>W-L</u>	W-L	<u>W-L</u>	W-L	<u>Year</u>
AIAW National Runner-Up	9-1	Division II	_	20-3	13-0	33-3	1978-79
AIAW National Champions	9-0	Division II	_	18-2	18-0	36-2	1979-80

#### Coach Linda Makowski (119-59, 2 Division II NCAA's)

	<u> AII</u>	<u>Home</u>	<u>Away</u>	<u>Conf</u>		Post-Season	
<u>Year</u>	<u>W-L</u>	<u>W-L</u>	<u>W-L</u>	<u>W-L</u>		<u>W-L</u>	<u>Tournament</u>
1980-81	27-7	14-3	13-4	-	Division II	5-1 MAIA	W Regional Champions
1981-82	10-17	6-6	4-11	_	Division II	0-0	_
1982-83	20-10	10-3	10-7	_	Division II	2-1	NCAA Quarterfinalists
1983-84	27-4	14-2	13-2	_	Division II	2-1	NCAA Semifinalists
1984-85	17-11	9-4	8-7	11-3	North Star	0-0	_
1985-86	18-10	11-4	7-6	12-3	North Star	0-0	_

#### Coach Sue Ramsey (95-128)

	<u>AII</u>	<u>Home</u>	<u>Away</u>	<u>Conf</u>	Post-S	<u>eason</u>	
<u>Year</u>	<u>W-L</u>	<u>W-L</u>	W-L	<u>W-L</u>		<u>W-L</u>	<u>Tournament</u>
1986-87	11-17	6-7	5-10	4-4	North Star	0-0	_
1987-88	15-13	10-3	5-10	7-4	North Star	0-0	_
1988-89	8-19	7-6	1-13	7-8	Midwestern Coll.	0-0	_
1989-90	12-16	6-8	6-8	8-8	Midwestern Coll. (0-1)	0-0	_
1990-91	16-13	9-5	7-8	10-6	MIdwestern Coll. (1-1)	0-0	_
1991-92	10-18	8-7	2-11	4-8	Midwestern Coll. (0-1)	0-0	_
1992-93	15-13	8-6	7-7	7-9	Midwestern Coll. (1-1)	0-0	-
1993-94	8-19	6-6	2-13	4-8	Great Midwest (0-1)	0-0	_

# Coach Clemette Haskins (35-73) All Home Away Conf

	<u>-Season</u>	<u>Po</u>	Cont	<u>Away</u>	<u>Home</u>	<u> AII</u>	
<u>Tournament</u>	<u>W-L</u>		<u>W-L</u>	<u>W-L</u>	<u>W-L</u>	W-L	<u>Year</u>
_	0-0	Great Midwest (0-1)	3-10	1-13	4-9	5-22	1994-95
_	0-0	Atlantic 10 (0-1)	4-12	3-11	6-7	9-18	1995-96
-	0-0	Atlantic 10 (0-1)	6-9	4-10	7-6	11-16	1996-97
	0-0	Atlantic 10 (0-1)	6-10	2-12	8-5	10-17	1997-98

#### Coach Jaci Clark (67-76, 1 WNIT) All Home Away Conf

	<u> Post-Season</u>		Cont	<u>AWay</u>	<u> Home</u>	<u> AII</u>	
<u>Tournament</u>	<u>W-L</u>		<u>W-L</u>	<u>W-L</u>	W-L	<u>W-L</u>	<u>Year</u>
_	0-0	Atlantic 10 (1-1)	6-10	6-9	5-8	11-17	1998-99
WNIT 1st Round	0-1	Atlantic 10 (0-1)	9-7	7-9	8-6	15-15	1999-00
_	0-0	Atlantic 10 (1-1)	9-7	8-7	8-6	16-13	2000-01
_	0-0	Atlantic 10 (0-1)	8-8	4-12	7-5	11-17	2001-02
_	0-0	Atlantic 10 (0-1)	7-9	6-10	8-4	14-14	2002-03

#### Coach Jim Jabir (15-41)

	<u> AII</u>	<u>Home</u>	<u>Away</u>	<u>Conf</u>	<u>!</u>	Post-Season	
<u>Year</u>	W-L	<u>W-L</u>	<u>W-L</u>	W-L		<u>W-L</u>	<u>Tournament</u>
2003-04	3-25	2-10	1-14	1-15	Atlantic 10 (0-1)	0-0	_
2004-05	12-16	5-7	6-8	6-10	Atlantic 10 (0-1)	0-0	_

#### **Coaching leaders**

#### Single-Season Wins

<u>Year</u>	<u> AII</u>	<u>Home</u>	<u>Away</u>	<u>Coach</u>	<u>Post</u>	<u>Season</u>
1979-80	36-2	18-0	18-2	Maryalyce Jeremiah	9-0	AIAW National Champions
1978-79	33-3	13-0	20-3	Maryalyce Jeremiah	9-1	AIAW National Runner-Up
1980-81	27-7	14-3	13-4	Linda Makowski	5-1	MAIAW Regional Champions
1977-78	24-6	10-1	14-5	R. Elaine Dreidame	5-3	MAIAW Regional Champs
1976-77	21-8	9-2	12-6	R. Elaine Dreidame	7-3	OAISW State Champions

#### **Career Wins**

119	Linda Makowski	1980-1986	119-59 (.669)
108	R. Elaine Dreidame	1970-1978	108-65 (.642)
95	Sue Ramsey	1986-1994	95-128 (.426)
67	Jaci Clark	1998-2003	67-76 (.469)
35	Clemette Haskins	1994-1998	35-73 (.324)

#### Single-Season Win Percentage

<u>Year</u>	<u>Coach</u>	<u>W</u>	<u>L</u>	<u>GP</u>	<u>Pct</u>
1979-80	Maryalyce Jeremiah	36	2	38	.947
1978-79	Maryalyce Jeremiah	33	3	36	.917
1983-84	Linda Makowski	27	4	31	.871
1977-78	R. Elaine Dreidame	24	6	30	.800
1980-81	Linda Makowski	27	7	34	.794
1973-74	R. Elaine Dreidame	15	5	20	.750
1976-77	R. Elaine Dreidame	21	8	29	.724
1970-71	R. Elaine Dreidame	11	5	16	.688
1969-70	Judith Bowman	6	3	9	.667
1982-83	Linda Makowski	20	10	30	.667

#### Career Win Percentage

<u>Years</u>	<u>Coach</u>	<u>W</u>	<u>L</u>	<u>GP</u>	<u>Pct</u>
1978-1980	Maryalyce Jeremiah	69	5	74	.932
1980-1986	Linda Makowski	119	59	178	.669
1970-1978	R. Elaine Dreidame	108	63	171	.632



**R. Elaine Dreidame** led UD to a 108-63 record in eight seasons as head coach, including a state championship in 1977 and regional championship in 1978.



# **-**

# **UD TOURNAMENT HISTORY**



LASI 90a		II I L	Juli	naments				
		umey						
<u>Date</u>		UD	<u>Op</u>	<u>Opponent</u>		<u>UD</u>	<u>Op</u>	<u>Ci</u>
Women's Natio	nal Inv	vitatio	n Tou	rnament				
Mar 15, 2000		-	-	Florida	L	93	97	Dayton, O
Atlantic 10 Con	ıforon	ce Ch	amni	nehin				
Mar 1, 1996	F	W6	E3	Saint Joseph's	L	73	84	Blacksburg, V
eb 27, 1997	F	W4	E5	Fordham	L	65	68	Dayton, C
eb 24, 1998	F	W6	E3	St. Bonaventure	Ĺ	69	82	Dayton, O
eb 24, 1999 Feb 26, 1999	F	W5	E4	Temple	W	67	40	Philadelphia, F
eb 20, 1999 eb 27, 1999	0	W5	W1	Virginia Tech 3ot	Ľ	72	73	Philadelphia, F
Mar 3, 2000	F	W4	E5	Fordham	W	89	51	Philadelphia, F
Mar 4, 2000	0	W4	E1	Saint Joseph's	L	61	66	Philadelphia, F
Mar 3, 2001	0	4	5	Saint Joseph's	W	71	56	Philadelphia, F
Mar 4, 2001	S	4	1	Xavier	Ľ	71	80	Philadelphia, F
Mar 1, 2001	F	W3	E6	Fordham	Ĺ	49	66	Philadelphia, F
Mar 6, 2003	F	W4	E5	Rhode Island	L	57	62	Kingston,
Mar 5, 2004	F	W4	E3	Rhode Island	L	49	69	Philadelphia, F
Mar 4, 2005	F	W5	E4	Fordham	L	45	49	Washington, D
viai 4, 2005	'	WJ	L4	Tolullalli	L	43	43	wasnington, L
Great Midwest	Confe	rence	Chan	npionship				
Mar 4, 1994	F	_	_	Memphis	L	57	91	Cincinnati, O
Mar 9, 1995	F	-	-	Marquette	L	66	77	Milwaukee, V
				•				
Vlidwestern Col	llegiat	te Con	feren	ce Championship				
Mar 9, 1990	F	-	-	Notre Dame	L	59	67	Dayton, C
Mar 3, 1991	F	-	-	Detroit	W	70	63	Dayton, C
Mar 8, 1991	Q	-	-	Notre Dame	L	61	81	Dayton, C
Mar 12, 1992	F	-	-	Notre Dame	L	55	74	Cincinnati, O
Mar 8, 1993	F	-	-	Notre Dame	W	78	74	Notre Dame, I
Mar 9, 1993	Q	_	_	Xavier	L	57	67	Notre Dame, I
<u>Date</u>		<u>UD</u>	<u>Op</u>	<u>Opponent</u>		<u>UD</u>	<u>Op</u>	<u>Ci</u>
-	ntuck	cy Invi	tation	al Tournament		7.5	<b>5</b> 4	
Dec 16, 1975 Dec 17, 1975		-						Lovington
		_	_	Auburn Kentucky	W	75 72	54 65	•
University of Pi		-	-	Kentucky	W	72	65	
	ttsbur	- rgh In	- vitatio	Kentucky				-
Dec 7, 1979	ttsbur	- rgh Inv -	- vitatio	Kentucky				Lexington, I
	ttsbur	- rgh Inv - -	- vitatio - -	Kentucky	W	72	65	Lexington, F
Dec 8, 1979	ttsbur	- rgh Im - - -	- vitatio - - -	Kentucky  onal  Edinboro State	W	72 68	65 70	Lexington, P Pittsburgh, P Pittsburgh, P
Dec 8, 1979 Dec 9, 1979		- - -	-	Kentucky onal Edinboro State West Virginia	W L W	72 68 72	70 39	Lexington, I Pittsburgh, F Pittsburgh, F
Dec 8, 1979 Dec 9, 1979 Hurricane Chris		- - -	-	kentucky onal Edinboro State West Virginia Saint Joseph's	W L W W	72 68 72 68	65 70 39 58	Lexington, I Pittsburgh, F Pittsburgh, F Pittsburgh, F
Dec 8, 1979 Dec 9, 1979 Hurricane Chris Dec 28, 1981		- - -	- - sic -	onal Edinboro State West Virginia Saint Joseph's Mississippi State	W L W W	72 68 72 68	65 70 39 58	Lexington, I Pittsburgh, F Pittsburgh, F Pittsburgh, F Miami,
Dec 8, 1979 Dec 9, 1979 Hurricane Chris Dec 28, 1981 Dec 29, 1981		- - -	-	Kentucky  onal  Edinboro State  West Virginia  Saint Joseph's  Mississippi State  Northeast Louisiana	W L W W	72 68 72 68 66 70	65 70 39 58 64 63	Lexington, I Pittsburgh, F Pittsburgh, F Pittsburgh, F Miami, I Miami,
Dec 8, 1979 Dec 9, 1979 Hurricane Chris Dec 28, 1981 Dec 29, 1981		- - -	- - sic -	onal Edinboro State West Virginia Saint Joseph's Mississippi State	W L W W	72 68 72 68	65 70 39 58	Lexington, I Pittsburgh, F Pittsburgh, F Pittsburgh, F Miami, Miami,
Dec 8, 1979 Dec 9, 1979 Hurricane Chris Dec 28, 1981 Dec 29, 1981 Dec 30, 1981		- - -	- - sic -	Kentucky  onal  Edinboro State  West Virginia  Saint Joseph's  Mississippi State  Northeast Louisiana	W L W W	72 68 72 68 66 70	65 70 39 58 64 63	Lexington, I Pittsburgh, F Pittsburgh, F Pittsburgh, F Miami, Miami,
Dec 8, 1979 Dec 9, 1979 Hurricane Chris Dec 28, 1981 Dec 29, 1981 Dec 30, 1981		- - -	- - sic -	Kentucky  onal  Edinboro State  West Virginia  Saint Joseph's  Mississippi State  Northeast Louisiana	W L W W	72 68 72 68 66 70	65 70 39 58 64 63	Pittsburgh, F Pittsburgh, F Pittsburgh, F Miami, Miami, Miami,
Dec 8, 1979 Dec 9, 1979 Hurricane Chris Dec 28, 1981 Dec 29, 1981 Dec 30, 1981 Dial Classic Dec 28, 1982		- - -	- - sic - - -	kentucky  bnal  Edinboro State  West Virginia  Saint Joseph's  Mississisppi State  Northeast Louisiana  Slippery Rock	W W W W	68 72 68 66 70 66	65 70 39 58 64 63 49	Pittsburgh, F Pittsburgh, F Pittsburgh, F Miami, I Miami, I Miami, I
Dec 8, 1979 Dec 9, 1979  Hurricane Chris Dec 28, 1981 Dec 29, 1981 Dial Classic Dec 28, 1982 Dec 29, 1982		- - -	- - sic - - -	Kentucky  Inal Edinboro State West Virginia Saint Joseph's  Mississippi State Northeast Louisiana Slippery Rock	W W W W	72 68 72 68 66 70 66	65 70 39 58 64 63 49	Pittsburgh, F Pittsburgh, F Pittsburgh, F Miami, Miami, Miami, Miami, Miami, Miami, Miami,
Dec 8, 1979 Dec 9, 1979  Hurricane Chris Dec 28, 1981 Dec 29, 1981 Dec 30, 1981  Dial Classic Dec 28, 1982 Dec 29, 1982 Dec 30, 1982		- - - - - - -	- - sic - - -	kentucky  bnal  Edinboro State  West Virginia  Saint Joseph's  Mississippi State  Northeast Louisiana  Slippery Rock  Monmouth  Cleveland State  Pittsburgh	W W W W W	72 68 72 68 66 70 66 65 60 71	65 70 39 58 64 63 49 76 73	Lexington, I Pittsburgh, F Pittsburgh, F Pittsburgh, F Miami, I Miami, I Miami, I Miami, Miami, Miami, Miami,
Dec 8, 1979 Dec 9, 1979  Hurricane Chris Dec 28, 1981 Dec 29, 1981 Dec 30, 1981 Dial Classic Dec 28, 1982 Dec 29, 1982 Dec 30, 1982 Dec 30, 1982 Dec 31, 1983		- - - - - - -	- - sic - - -	kentucky  bnal  Edinboro State  West Virginia  Saint Joseph's  Mississippi State  Northeast Louisiana  Slippery Rock  Monmouth  Cleveland State	W W W W W L L	72 68 72 68 66 70 66 65 60	65 70 39 58 64 63 49 76 73 61	Pittsburgh, F Pittsburgh, F Pittsburgh, F Miami, Miami, Miami, Miami, Miami, Miami, Tallahassee,
Dec 8, 1979 Dec 9, 1979  Hurricane Chris Dec 28, 1981 Dec 29, 1981 Dec 30, 1981 Dial Classic Dec 28, 1982 Dec 29, 1982 Dec 30, 1982 Dec 30, 1982 Dec 31, 1983		- - - - - - -	- - sic - - - -	Kentucky  Inal Edinboro State West Virginia Saint Joseph's  Mississippi State Northeast Louisiana Slippery Rock  Monmouth Cleveland State Pittsburgh Miami/Fla	W W W W L L W L	72 68 72 68 66 70 66 65 60 71 53	65 70 39 58 64 63 49 76 73 61 67	Pittsburgh, F Pittsburgh, F Pittsburgh, F Miami, Miami, Miami, Miami, Miami, Miami, Tallahassee,
Dec 8, 1979 Dec 9, 1979  Hurricane Chris Dec 28, 1981 Dec 30, 1981  Dial Classic Dec 28, 1982 Dec 30, 1982 Dec 30, 1982 Dec 3, 1993 Dec 4, 1993  Massonic Class	stmas	- - - - - - -	- - sic - - - -	kentucky  Inal Edinboro State West Virginia Saint Joseph's  Mississippi State Northeast Louisiana Slippery Rock  Monmouth Cleveland State Pittsburgh Miami/Fla Florida State	W W W W L L	72 68 72 68 66 70 66 65 60 71 53 65	65 70 39 58 64 63 49 76 73 61 67 78	Pittsburgh, F Pittsburgh, F Pittsburgh, F Pittsburgh, F Miami, Miami, Miami, Miami, Tallahassee, I
Dec 8, 1979 Dec 9, 1979  Hurricane Chris Dec 28, 1981 Dec 29, 1981 Dial Classic Dec 28, 1982 Dec 29, 1982 Dec 30, 1982 Dec 3, 1993 Dec 4, 1993  Massonic Class Dec 25, 1983	stmas		- - sic - - - - -	kentucky  bnal  Edinboro State  West Virginia  Saint Joseph's  Mississippi State  Northeast Louisiana  Slippery Rock  Monmouth  Cleveland State  Pittsburgh  Miami/Fla  Florida State  Augustana	W W W W L L W W L L W W	72 68 72 68 66 70 66 65 60 71 53 65	65 70 39 58 64 63 49 76 73 61 67 78	Pittsburgh, F Pittsburgh, F Pittsburgh, F Pittsburgh, F Miami, Miami, Miami, Miami, Tallahassee, I Tallahassee, I
Dec 8, 1979 Dec 9, 1979  Hurricane Chris Dec 28, 1981 Dec 29, 1981 Dial Classic Dec 28, 1982 Dec 30, 1982 Dec 30, 1982 Dec 30, 1983 Dec 4, 1993  Wassonic Class Dec 25, 1983 Dec 29, 1983	stmas	- - - - - - -	- - sic - - - -	Kentucky  I Conal  Edinboro State West Virginia Saint Joseph's  Mississippi State Northeast Louisiana Slippery Rock  Monmouth Cleveland State Pittsburgh Miami/Fla Florida State  Augustana North Dakota State	W W W W L L W L L W W W	72 68 72 68 66 70 66 65 60 71 53 65	65 70 39 58 64 63 49 76 73 61 67 78 59 61	Pittsburgh, F Pittsburgh, F Pittsburgh, F Pittsburgh, F Miami, Miami, Miami, Tallahassee, I Tallahassee, I Miami, Miami,
Dec 8, 1979 Dec 9, 1979  Hurricane Chris Dec 28, 1981 Dec 29, 1981 Dial Classic Dec 28, 1982 Dec 30, 1982 Dec 30, 1982 Dec 30, 1983 Dec 4, 1993  Wassonic Class Dec 25, 1983 Dec 29, 1983	stmas		- - sic - - - - -	kentucky  bnal  Edinboro State  West Virginia  Saint Joseph's  Mississippi State  Northeast Louisiana  Slippery Rock  Monmouth  Cleveland State  Pittsburgh  Miami/Fla  Florida State  Augustana	W W W W L L W W L L W W	72 68 72 68 66 70 66 65 60 71 53 65	65 70 39 58 64 63 49 76 73 61 67 78	Pittsburgh, F Pittsburgh, F Pittsburgh, F Pittsburgh, F Miami, Miami, Miami, Tallahassee, I Tallahassee, I Miami, Miami,
Dec 8, 1979 Dec 9, 1979 Hurricane Chris Dec 28, 1981 Dec 29, 1981 Dial Classic Dec 28, 1982 Dec 30, 1982 Dec 30, 1982 Dec 30, 1982 Dec 3, 1993 Dec 4, 1993 Massonic Class Dec 25, 1983 Dec 29, 1983 Dec 29, 1983 Dec 31, 1983	stmas		- - sic - - - - -	Kentucky  I Conal  Edinboro State West Virginia Saint Joseph's  Mississippi State Northeast Louisiana Slippery Rock  Monmouth Cleveland State Pittsburgh Miami/Fla Florida State  Augustana North Dakota State	W W W W L L W L L W W W	72 68 72 68 66 70 66 65 60 71 53 65	65 70 39 58 64 63 49 76 73 61 67 78 59 61	Pittsburgh, F Pittsburgh, F Pittsburgh, F Pittsburgh, F Miami, Miami, Miami, Tallahassee, I Tallahassee, I Miami, Miami,
Dec 8, 1979 Dec 9, 1979  Hurricane Chris Dec 28, 1981 Dec 29, 1981 Dial Classic Dec 28, 1982 Dec 30, 1982 Dec 30, 1982 Dec 30, 1982 Dec 3, 1993 Dec 4, 1993  Massonic Class Dec 25, 1983 Dec 29, 1983 Dec 29, 1983 Nomen's Court	stmas		- - sic - - - - -	Kentucky  Inal Edinboro State West Virginia Saint Joseph's  Mississippi State Northeast Louisiana Slippery Rock  Monmouth Cleveland State Pittsburgh Miami/Fla Florida State  Augustana North Dakota State Florida International	W W W W L L W L L	72 68 72 68 66 70 66 65 60 71 53 65 92 89 75	70 39 58 64 63 49 76 73 61 67 78	Pittsburgh, F Pittsburgh, F Pittsburgh, F Pittsburgh, F Miami, Miami, Miami, I Miami, I Miami, Tallahassee, I Miami, Miami, Miami, Miami, Miami, Miami, I
Dec 8, 1979 Dec 9, 1979 Hurricane Chris Dec 28, 1981 Dec 29, 1981 Dec 30, 1981 Dial Classic Dec 28, 1982 Dec 30, 1982 Dec 30, 1982 Dec 30, 1982 Dec 3, 1993 Dec 4, 1993  Massonic Class Dec 25, 1983 Dec 25, 1983 Dec 27, 1983 Women's Court	stmas		-     	Kentucky  Inal Edinboro State West Virginia Saint Joseph's  Mississippi State Northeast Louisiana Slippery Rock  Monmouth Cleveland State Pittsburgh Miami/Fla Florida State  Augustana North Dakota State Florida International  Jackson State	W W W W W L L W W W W W	72 68 72 68 66 70 66 65 60 71 53 65 92 89 75	70 39 58 64 63 49 76 73 61 67 78 59 61 61	Lexington, P Pittsburgh, P Pittsburgh, P Pittsburgh, P Miami, I Miami, I Miami, I Miami, I Miami, I Miami, I Miami, I Miami, I Miami, I
Dec 8, 1979 Dec 9, 1979 Hurricane Chris Dec 28, 1981 Dec 30, 1981 Dec 30, 1981 Dec 30, 1982 Dec 29, 1982 Dec 30, 1982 Dec 31, 1983 Dec 4, 1993 Hassonic Class Dec 25, 1983 Dec 26, 1983 Dec 31, 1983 Women's Court Dec 28, 1984 Dec 29, 1984	stmas			Kentucky  Inal Edinboro State West Virginia Saint Joseph's  Mississippi State Northeast Louisiana Slippery Rock  Monmouth Cleveland State Pittsburgh Miami/Fla Florida State  Augustana North Dakota State Florida International  Jackson State St. John's	W W W W W L L W W W W	72 68 72 68 66 70 66 65 60 71 53 65 92 89 75	70 39 58 64 63 49 76 73 61 67 78	Lexington, P Pittsburgh, F Pittsburgh, F Pittsburgh, F Miami, I
Dec 8, 1979 Dec 9, 1979 Dec 9, 1979  Hurricane Chris Dec 28, 1981 Dec 30, 1981 Dec 30, 1981 Dec 28, 1982 Dec 29, 1982 Dec 30, 1982 Dec 31, 1993 Dec 4, 1993  Hassonic Class Dec 25, 1983 Dec 25, 1983 Dec 31, 1983  Women's Court Dec 28, 1984 Dec 28, 1984	stmas		-     	Kentucky  Inal Edinboro State West Virginia Saint Joseph's  Mississippi State Northeast Louisiana Slippery Rock  Monmouth Cleveland State Pittsburgh Miami/Fla Florida State  Augustana North Dakota State Florida International  Jackson State	W W W W W L L W W W W W	72 68 72 68 66 70 66 65 60 71 53 65 92 89 75	70 39 58 64 63 49 76 73 61 67 78 59 61 61	Pittsburgh, F Pittsburgh, F Pittsburgh, F Pittsburgh, F Miami, Miami, Mi
Dec 8, 1979 Dec 9, 1979 Dec 9, 1979  Hurricane Chris Dec 28, 1981 Dec 30, 1981 Dial Classic Dec 28, 1982 Dec 29, 1982 Dec 30, 1982 Dec 3, 1993 Dec 4, 1993  Massonic Class Dec 25, 1983 Dec 29, 1983 Dec 31, 1983  Nomen's Court Dec 28, 1984 Dec 30, 1984	stmas sic			Kentucky  Inal Edinboro State West Virginia Saint Joseph's  Mississippi State Northeast Louisiana Slippery Rock  Monmouth Cleveland State Pittsburgh Miami/Fla Florida State  Augustana North Dakota State Florida International  Jackson State St. John's	W W W W W L L W W W W	72 68 72 68 66 70 66 65 60 71 53 65 92 89 75	70 39 58 64 63 49 76 73 61 67 78	Pittsburgh, F Pittsburgh, F Pittsburgh, F Pittsburgh, F Miami, Miami, Mi
Dec 8, 1979 Dec 9, 1979 Dec 9, 1979  Hurricane Chris Dec 28, 1981 Dec 29, 1981 Dial Classic Dec 28, 1982 Dec 30, 1982 Dec 30, 1982 Dec 30, 1993 Dec 4, 1993  Wassonic Class Dec 25, 1983 Dec 25, 1983 Dec 29, 1984 Dec 31, 1983  Nomen's Court Dec 28, 1984 Dec 30, 1984  Burger King Clas  Burger King Clas  Burger King Clas	stmas sic			Kentucky  Inal Edinboro State West Virginia Saint Joseph's  Mississippi State Northeast Louisiana Slippery Rock  Monmouth Cleveland State Pittsburgh Miami/Fla Florida State  Augustana North Dakota State Florida International  Jackson State St. John's East Tennessee State	W W W W L L W W W L L W W W W L L W W W W L L W W W L L W W W L L W W W L L W W W W L W L W W W W L W W W W W L W	72 68 72 68 66 70 66 65 60 71 53 65 92 89 75 74 91 68	70 39 58 64 63 49 76 77 78 59 61 61 61 75 77 76	Lexington, I Pittsburgh, F Pittsburgh, F Pittsburgh, F Miami, Miami, Mia
Dec 8, 1979 Dec 9, 1979 Hurricane Chris Dec 28, 1981 Dec 29, 1981 Dial Classic Dec 28, 1982 Dec 30, 1982 Dec 30, 1982 Dec 3, 1993 Dec 4, 1993 Massonic Class Dec 25, 1983 Dec 29, 1984 Dec 29, 1983 Dec 29, 1984 Dec 29, 1984 Dec 20, 1984 Burger King Cla Jan 3, 1986	stmas sic			Kentucky  Inal Edinboro State West Virginia Saint Joseph's  Mississippi State Northeast Louisiana Slippery Rock  Monmouth Cleveland State Pittsburgh Miami/Fla Florida State  Augustana North Dakota State Florida International  Jackson State St. John's East Tennessee State  Oklahoma	W W W W W L L W W W W	72 68 72 68 66 70 66 65 60 71 53 65 92 89 75 74 91 68	70 39 58 64 63 49 76 73 61 67 78 59 61 61 77 76	Lexington, P Pittsburgh, P Pittsburgh, P Pittsburgh, P Pittsburgh, P Miami, I
Dec 7, 1979 Dec 8, 1979 Dec 8, 1979 Dec 9, 1979  Hurricane Chris Dec 28, 1981 Dec 29, 1981 Dec 30, 1981  Dial Classic Dec 28, 1982 Dec 29, 1982 Dec 29, 1982 Dec 30, 1982 Dec 31, 1983 Dec 4, 1993  Hassonic Class Dec 25, 1983 Dec 25, 1983 Dec 31, 1983 Dec 31, 1983  Women's Court Dec 28, 1984 Dec 29, 1984 Dec 30, 1984  Burger King Cla Jan 3, 1986 Jan 4, 1986 Jan 4, 1986 Jan 4, 1986	stmas sic			kentucky  bnal  Edinboro State West Virginia Saint Joseph's  Mississippi State Northeast Louisiana Slippery Rock  Monmouth Cleveland State Pittsburgh Miami/Fla Florida State  Augustana North Dakota State Florida International  Jackson State St. John's East Tennessee State	W W W W L L W W W L L L L L	72 68 72 68 66 70 66 65 60 71 53 65 92 89 75 74 91 68	70 39 58 64 63 49 76 73 61 67 78 59 61 61 77 76	Lexington, Marington, Marington, Marington, Marington, Marington, Perittsburgh, Perittsburgh, Perittsburgh, Perittsburgh, Perittsburgh, Marington, Maringt

Indiana University Cod	ca-Col	a Cla	ıssic				
Nov 28, 1986	_	_	Indiana State	W	62	57	Bloomington, IN
Nov 29, 1986	_	_	Indiana	L	42	68	Bloomington, IN
							,
Illini Classic							
Dec 4, 1987	-	_	Cal State-Fullerton	L	33	64	Champaign, IL
Dec 5, 1987	-	-	Ball State	L	49	70	Champaign, IL
Reebok Roundball Cla	assic						
Dec 29, 1987	_	-	Old Dominion	L	55	79	Norfolk, VA
Dec 30, 1987	_	-	East Carolina	L	54	64	Norfolk, VA
University of Colorado	Coor	s Cla	ssic				
Nov 25, 1988	_	-	Colorado	L	53	86	Boulder, CO
Nov 26, 1988	-	-	Michigan State	L	54	80	Boulder, CO
Sunshine Classic							
Nov 24, 1989	-	-	Mercer	W	75	66	Orlando, FL
Nov 25, 1989	-	-	NC State	L	66	105	Orlando, FL
<b>East Carolina Classic</b>							
Nov 30, 1990	-	-	East Carolina	L	80	100	Greenville, NC
Dec 1, 1990	-	-	South Carolina State	W	65	40	Greenville, NC
Syracuse Carrier Clas	sic						
Dec 5, 1992	-	-	Radford 2ot	W	92	90	Syracuse, NY
Dec 6, 1992	-	-	Manhattan	W	86	70	Syracuse, NY
San Antonio Tipoff Cla	ssic						
Nov 24, 2000	-	-	Idaho State	W	60	50	San Antonio, TX
Nov 25, 2000	-	-	Texas El-Paso	W	66	39	San Antonio, TX
University of Virgin Is	lands						
Nov 19, 2001	-	-	St. Mary's (CA)	L	65	73	St. Thomas, USVI
Nov 20, 2001	-	-	Florida State	L	60	63	St. Thomas, USVI
John Ascuaga's Nugge	et Clas		F	147	70	00	D 111/
Nov 30, 2002	-	-	Eastern Michigan	W	73	68	Reno, NV
Dec 1, 2002	-	-	Eastern Washington	W	67	63	Reno, NV
Air Force Classic							
Nov 21, 2003		_	Boise State	W	73	71	Colorada Enringo CO
,	-	-	Texas Pan-American	L VV	57	63	Colorado Springs, CO
Nov 22, 2003	_	-	rexas Pari-American	L	31	03	Colorado Springs, CO
Buckeye Classic							
Dec 20, 2003	_	_	Pennsylvania	L	69	90	Columbus, OH
Dec 21, 2003	_	_	St. John's	L	61	73	Columbus, OH
200 21, 2003	_	_	Ot. 301111 3	L	01	13	Columbus, Off
Florida International S	Sun &	Fijn 4	Classic				
Dec 28, 2004	_	-	Brown	W	63	51	Miami, FL
Dec 29, 2004	_	_	Florida International	L	44	68	Miami, FL
_ 55 _ 5, _ 50 1			oaaamadonal	-		-	midini, i L







#### The 29 Women's Basketball **Players in UD's Hall of Fame:**


Carol Miller Baughman '75	inducted 1982
Donna Burks '84	inducted 1993
Beverly Crusoe '80	inducted 1987
Jewelyn Middlebrook DiCello '63	inducted 1979
Sandy Johnson '77	inducted 1984
Betty Burke Kaufman '76	inducted 1985
Kathy Koogler '66	inducted 1984
Michele Kruty '88	inducted 2002
Carol Lammers LaFountain '81	inducted 1989
Ann Meyers '80	inducted 1986
Shirley Osswald '65	inducted 1983
Theresa Yingling Plunkett '85	inducted 1994
Susanne Finke Schiller '57	inducted 1978
Mary Lou Schmid '62	inducted 1982
Tammy Stritenberger '81	inducted 1990
Becky Strominger '55	inducted 1981
Gloria Taylor '53	inducted 1980
Virginia MacMillan Varga '51	inducted 1979

#### 1979-1980 AIAW National Champions

**Beverly Crusoe** Mary Carol Gleason Pat Hoffman Marlene Jarzynka Julie Johnson Carol Lammers Mary McDonald Ann Meyers Kim Ramsev Tammy Stritenberger

Sue Youngpeter







Not only should he be considered for the University's involvement in tournaments, but for his contributions to the NCAA Division I Men's Basketball Championship.

 $\frac{\cdot}{\text{Mr. Frericks was an innovator who helped guide UD Athletics from a time when collegiate athletic departments were low-budget}$ operations to the multi-million dollar budgets of today. Through all the changes, one thing remained constant, because of Frericks' dedication, UD became known for integrity and credibility.

Highlights of his tenure included UD's second-place finish in the 1967 NCAA Men's Basketball Championship, and the construction in 1969 of the \$4.5 million University of Dayton Arena, which has now hosted 65 NCAA Tournament Games (62 men, three women).

As a member of the Men's Basketball Committee, Frericks was an integral part of developing the tournament to the great American sporting event, "March Madness," it is today. He was on the five-member team from the Basketball Committee that negotiated the sevenyear, \$1 billion television contract with CBS Sports. Mr. Frericks was slated to be the Chair of the Basketball Committee starting in 1992, but he lost his battle with cancer on Jan. 31, 1992, before presiding over any championship.

Fifteen days prior to his passing, the University had rededicated the University of Dayton Fieldhouse as the Thomas J. Frericks Athletic

and Convocation Center. It serves as a constant reminder, fittingly, in a building where he attended classes, practiced and played as a young man and transformed UD athletic fortunes as athletic director.

91 2005-06 Dayton Basketball

91

# **-**

# **YEAR-BY-YEAR RESULTS**



L968-69 (4	1-7)			
<u>Date</u>		<u>Opponent</u>	<u>UD</u>	<u>Op W/L</u>
eb 1	at	Kent State	40 48	39 W
eb 4	at	Ohio State	48 32	54 L 21 W
eb 8 eb 15	at	Wilmington Eastern Kentucky	30	21 W 42 L
eb 13 eb 18		Miami-Ohio	36	47 L
eb 26	ac	Mount St. Joseph	43	45 L
Mar3		Ohio Dominican	48	38 W
Mar 4	at	Wittenberg	34	45 L
Mar 8		Bowling Green	50	38 W
National In	vitati	onal Tournament (West Chest	er, Pa.)	
Mar 20		Iowa Wesleyan	31	54 L
Mar 21	VS	Central Michigan	43	49 L
1969-70 (6	6-3)			0 11/1
<u>Date</u>	-	<u>Opponent</u>	<u>UD</u>	<u>Op W/L</u> 25 W
an 20 an 28	at	Hanover Wittenberg	40 38	25 W 34 W
eb 2	at	Cedarville	40	34 W
eb 2 eb 7	dl	Ohio State	50	62 L
eb 10	at	Mount St. Joseph	36	26 W
eb 10 eb 19	at	·	49	20 W
eb 13 eb 21	at	Kent State	32	57 L
eb 24		Miami-Ohio	44	26 W
eb 28	at	Bowling Green	39	45 L
1970-71 (1	1-5)			
<u>Date</u>	•	<u>Opponent</u>	<u>UD</u>	<u>Op W/L</u>
an 27	at	Miami-Ohio	51	26 W
eb 4 eb 6	~+	Wilmington Ohio State	45 46	19 W 40 W
eb 6 eb 15	at	Ohio State Eastern Kentucky	46 42	40 W 49 L
eb 15 eb 16		Cincinnati	53	49 L 31 W
eb 10 eb 20	at	Kent State	51	51 W
eb 20 eb 23	at		39	32 L 41 L
eb 25	ut	Cedarville	44	29 W
eb 27		Bowling Green	47	40 W
Mar 6	at	Cincinnati	42	36 W
√ar8	at	Cedarville	44	38 W
Mar 10	at	Kentucky	40	46 L
State Tourn	ame	nt (Dayton, Ohio)		
Mar 26		Bowling Green	30	52 L
Mar27		Ohio	44	36 W
Mar 27		Akron	35	29 W
Mar 28		Wooster	41	38 W
L971-72 (8	8-8)			
<u>Date</u>		<u>Opponent</u>	<u>UD</u>	<u>Op W/L</u>
eb 1		Miami	37	39 L
eb 3	at		44	29 W
eb 5		Ohio State	27	35 L
eb 7	at	Wilmington	42	22 W
eb 8		Mount St. Joseph	36	31 W
eb 12	-4	Kentucky	36	45 L
eb 13	at	Eastern Kentucky ot	45	54 L 32 W
eb 19 eb 21	ņt.	Kent State Cedarville	39 31	32 W 51 L
eb 21 eb 23	dL	Xavier	53	14 W
eb 23 eb 26	at		36	14 W 50 L
		ue Tournament (Cedarville, O		00 L
eb 29		Cincinnati	47	25 W
eb 29	at	Cedarville	41	33 W
		nt (Cedarville, Ohio)		
Mar 2	at	Cedarville	26	47 L
Mar2	VS		39 35	35 W
Mar 3	VS	Kent State	35	46 L
1972-73 (!	5-10)		IID	On 14//
Date an 22	~+	<u>Opponent</u> Cedanille	<u>UD</u>	<u>Op W/L</u> 51 I
an 22	at		39	51 L
an 25 an 31	ņt.	Earlham Miami-Ohio	49 43	21 W 51 L
an 31 eb 3	at	Miami-Ohio Ohio State	43 42	
EU 3	at	Ohio State Cincinnati	39	82 L 34 W
	at	Ohio Northern	39	34 W 37 L
eb 5	at at		37	
eb 5 eb 8	dl			
eb 5 eb 8 eb 10		Kentucky	33	59 L 43 W
eb 5 eb 8 eb 10 eb 14	~+	Kont Stato		40 W
eb 5 eb 8 eb 10 eb 14 eb 17	at	Kent State	50	
Feb 5 Feb 8 Feb 10 Feb 14 Feb 17 Feb 20	at at	Mount St. Joseph	31	48 L
Feb 5 Feb 8 Feb 10 Feb 14 Feb 17 Feb 20 Feb 22		Mount St. Joseph Cedarville	31 41	48 L 53 L
Feb 5 Feb 8 Feb 10 Feb 14 Feb 17 Feb 20 Feb 22 Feb 25		Mount St. Joseph Cedarville Bowling Green	31 41 35	48 L 53 L 38 L
Feb 5 Feb 8 Feb 10 Feb 14 Feb 17 Feb 20 Feb 22 Feb 25 Feb 26	at	Mount St. Joseph Cedarville Bowling Green Eastern Kentucky	31 41	48 L 53 L
Feb 5 Feb 8 Feb 10 Feb 14 Feb 17 Feb 20 Feb 22 Feb 25 Feb 26	at	Mount St. Joseph Cedarville Bowling Green	31 41 35	48 L 53 L 38 L

1973-74 (15	-5)				
Date	•	<u>Opponent</u>	UD	Оp	W/L
Jan 22	at	Earlham	57	36	W
Jan 26		Ohio Northern	50	40	W
Jan 30		Miami-Ohio	60	52	W
Feb 2		Ohio Dominican	38	32	W
Feb 4	at	Wright State	53	35	W
Feb 6		Wooster	43	33	W
Feb 8	VS	Eastern Kentucky	45	52	L
Feb 9	at	Kentucky	43	49	L
		ge Tournament (Cincinnati, Ohio)			
Feb 11		Wright State	53	22	W
Feb 11	VS		53	43	W
Feb 12	at	Cincinnati	43	56	L
Feb 16		Kent State	70	57	W
Feb 19	at	Cincinnati	45	41	W
Feb 21		Cedarville	64	50	W
Feb 23	at	Bowling Green	46	56	Ĺ
Feb 25	at	Mount St. Joseph	51	48	W
		nt (Wooster, Ohio)			
Feb 28		Cedarville	36	52	L
Mar 1	VS		71	35	W
Mar 1		Ohio Dominican	51	28	W
Mar 2	VS	Ohio Northern	56	22	W
1974-75 (15	-8)				
Date	٠,	<u>Opponent</u>	UD	Ωn	W/L
Jan 17		Ohio	58	41	W
Jan 18		Kentucky	46	52	Ľ
Jan 21	at	Wilmington	81	37	W
Jan 25	at	Ohio Northern	56	22	W
Jan 27	ac	Capital	59	38	W
Jan 29		Miami-Ohio	51	52	Ľ
Feb 1	at	Ohio Dominican	59	30	W
Feb 3	aı		79	43	W
Feb 4	at.	Wright State Wooster	70	35	W
	at		57		
Feb 8		Ashland	31	71	L
		e Tournament (Columbus, Ohio)	70	ΕO	14/
Feb 10		Cedarville	73	50	W
Feb 10	VS	•	71	66	W
Feb 11	at	Capital	59	35	W
Feb 13		Eastern Kentucky	53	59	L
Feb 15	at	Kent State	66	32	W
Feb 18		Cincinnati	57	41	W
Feb 20		Cedarville	62	43	W
Feb 22		Bowling Green	59	68	L
Feb 24		Mount St. Joseph ot	62	64	L
		<u>ırnament (Ada, Ohio)</u>			
Feb 27	at	Ohio Northern	67	48	W
Feb 28		Capital	61	49	W
Feb 28		Ohio State	36	70	L
Mar 1	VS	Ashland	54	65	L
1975-76 (9-	13)				
<u>Date</u>		<u>Opponent</u>	<u>UD</u>	<u>Qp</u>	W/L
Jan 14		Miami	77	67	W
Jan 17		Ohio Northern	68	44	W
Jan 19		Wilmington	73	21	W
Jan 21	at	Earlham	65	43	W
Jan 24	at	Ohio	63	66	L
Jan 26	at	Capital (2ot)	58	65	L
Jan 28		Ohio Dominican	51	42	W
Jan 30	at	Kentucky	49	63	L
Jan 31	at	Eastern Kentucky	38	79	L
Feb 2	at	Wright State	76	71	W
Feb 6	at	Ashland	36	62	L
Feb 7		Wooster	51	71	L
	agu	e Tournament (Dayton, Ohio)			
Feb 9		Wright State	72	50	W
Feb 10		Cincinnati	70	76	L
Feb 14	at	Bowling Green	49	69	L
Feb 16	-	Northern Kentucky	58	69	Ĺ
Feb 17	at	Cincinnati	64	85	Ĺ
Feb 25	-	Mount St. Joseph	69	54	W
Feb 28	at	Cedarville	68	71	ï
		rnament (Cedarville, Ohio)		_	_
Mar 4		Defiance	82	66	W
Mar 5		Miami	57	75	Ĺ
Mar 9		Cincinnati	67	71	Ĺ

	21-8)					
MAIAW Reg OAISW Sta		Runner Up ampion				
<u>Date</u>		<u>Opponent</u>		<u>UD</u>	<u>0</u> p	W/L
Jan 12	at	Cincinnati		77	74	W
Jan 15		Kentucky		66	69	L
Jan 19		Earlham (	FC)	109	30	W
Jan 22		Ohio		78	60	W
Jan 24		Capital		68	50	W
Jan 26		Wright State		88	54	W
Feb 1	at			93	51	W
Feb 3		Ashland		60	57	W
Feb 5			FC)	69	80	ï
	Ιροσι	ie Tournament (Dayton		00	00	_
Feb 7	Leagu		FC)	79	35	W
	Look		,		33	VV
	_	ue Tournament (Cincinr	iau, Oillo)		70	
Feb 8	at			72	79	L
Feb 12		Bowling Green		72	62	W
Feb 14	at			62	52	W
Feb 16	at	Miami-Ohio		73	61	W
Feb 19		Eastern Kentucky		60	85	L
Feb 21	at	Wooster		74	64	W
Feb 23	at	Mount St. Joseph		78	64	W
Feb 26		Cedarville		72	53	W
Feb 28	at	Northern Kentucky		59	68	Ľ
		ırnament (Cedarville,	Ohio)	00	00	_
Mar 3		Marietta	OIIIO)	94	30	W
Mar 4		Defiance		75	56	W
Mar 5		Mount St. Joseph		69	67	W
Mar 5	VS	Ashland		68	65	W
MAIAW Reg	gional	Tounament (Columbu	ıs, Ohio)			
Mar 10	VS	Morris Harvey		74	70	W
Mar 11	VS	Saginaw Valley		76	56	W
Mar 12		Ashland		62	66	L
AIAW Natio	nal To	ournament (Pomona, G	Calf.)			
Mar 22		SE Louisiana		50	91	L
Mar 23		Salisbury State		77	60	W
Mar 24		Francis Marion		53	75	Ľ
1977-78 (	24-61					
MAIAW Res						
OAISW Sta	_	•				
Date	to itu	Opponent		UD	On	W/L
Dec 16	at			97	63	W
Dec 10						
	at	,		64	98	L
Jan 7		Eastern Kentucky		85	82	W
	at					W
Jan 11	at	Miami		86	61	
Jan 11 Jan 14	at at			70	61 93	L
						L W
Jan 14		Morehead State Wittenberg		70	93	
Jan 14 Jan 16 Jan 23	at	Morehead State Wittenberg Capital		70 107	93 28	W
Jan 14 Jan 16 Jan 23 Jan 31	at	Morehead State Wittenberg Capital Ohio Dominican		70 107 112 109	93 28 30 55	W
Jan 14 Jan 16 Jan 23 Jan 31 Feb 2	at	Morehead State Wittenberg Capital Ohio Dominican Ashland		70 107 112 109 68	93 28 30 55 60	W W W
Jan 14 Jan 16 Jan 23 Jan 31 Feb 2 Feb 4	at at at	Morehead State Wittenberg Capital Ohio Dominican Ashland Louisville		70 107 112 109	93 28 30 55	W W W
Jan 14 Jan 16 Jan 23 Jan 31 Feb 2 Feb 4 Ohio Valley	at at at	Morehead State Wittenberg Capital Ohio Dominican Ashland Louisville ge Tournament (Dayton		70 107 112 109 68 80	93 28 30 55 60 84	W W W L
Jan 14 Jan 16 Jan 23 Jan 31 Feb 2 Feb 4 Ohio Valley Feb 7	at at at	Morehead State Wittenberg Capital Ohio Dominican Ashland Louisville ge Tournament (Dayton Mount St. Joseph		70 107 112 109 68 80	93 28 30 55 60 84	W W W L
Jan 14 Jan 16 Jan 23 Jan 31 Feb 2 Feb 4 Ohio Valley Feb 7 Feb 8	at at at	Morehead State Wittenberg Capital Ohio Dominican Ashland Louisville te Tournament (Dayton Mount St. Joseph Cedarville		70 107 112 109 68 80 90 94	93 28 30 55 60 84 76 61	W W W L
Jan 14 Jan 16 Jan 23 Jan 31 Feb 2 Feb 4 Ohio Valley Feb 7 Feb 8 Feb 11	at at at	Morehead State Wittenberg Capital Ohio Dominican Ashland Louisville te Tournament (Dayton Mount St. Joseph Cedarville Cincinnati		70 107 112 109 68 80 90 94 82	93 28 30 55 60 84 76 61 71	W W W L W
Jan 14 Jan 16 Jan 23 Jan 31 Feb 2 Feb 4 Ohio Valley Feb 7 Feb 8 Feb 11 Feb 13	at at at	Morehead State Wittenberg Capital Ohio Dominican Ashland Louisville te Tournament (Dayton Mount St. Joseph Cedarville	<u>, Ohio)</u>	70 107 112 109 68 80 90 94 82 82	93 28 30 55 60 84 76 61 71 63	W W W L W W
Jan 14 Jan 16 Jan 23 Jan 31 Feb 2 Feb 4 Ohio Valley Feb 7 Feb 8 Feb 11 Feb 13 Feb 15	at at at	Morehead State Wittenberg Capital Ohio Dominican Ashland Louisville te Tournament (Dayton Mount St. Joseph Cedarville Cincinnati Ohio Northem	<u>, Ohio)</u>	70 107 112 109 68 80 90 94 82	93 28 30 55 60 84 76 61 71	W W W L W
Jan 14 Jan 16 Jan 23 Jan 31 Feb 2 Feb 4 Ohio Valley Feb 7 Feb 8 Feb 11 Feb 13	at at at <u>Leau</u> g	Morehead State Wittenberg Capital Ohio Dominican Ashland Louisville ge Tournament (Dayton Mount St. Joseph Cedarville Cincinnati Ohio Northem Ohio	<u>, Ohio)</u>	70 107 112 109 68 80 90 94 82 82	93 28 30 55 60 84 76 61 71 63	W W W L W W
Jan 14 Jan 16 Jan 23 Jan 31 Feb 2 Feb 4 Ohio Valley Feb 7 Feb 8 Feb 11 Feb 13 Feb 15 Feb 18	at at at Leaug	Morehead State Wittenberg Capital Ohio Dominican Ashland Louisville ge Tournament (Dayton Mount St. Joseph Cedarville Cincinnati Ohio Northem Ohio	<u>, Ohio)</u>	70 107 112 109 68 80 90 94 82 82 106	93 28 30 55 60 84 76 61 71 63 63	W W W L W W W
Jan 14 Jan 16 Jan 23 Jan 31 Feb 2 Feb 4 Ohio Valley Feb 7 Feb 8 Feb 11 Feb 13 Feb 15 Feb 18 Feb 18 Feb 20	at at at Leaug	Morehead State Wittenberg Capital Ohio Dominican Ashland Louisville te Tournament (Dayton Mount St. Joseph Cedarville Cincinnati Ohio Northem Ohio Bowling Green Wooster	<u>, Ohio)</u>	70 107 112 109 68 80 90 94 82 82 106 80 85	93 28 30 55 60 84 76 61 71 63 63 57 68	W W W L W W W W
Jan 14 Jan 16 Jan 23 Jan 31 Feb 2 Feb 4 Ohio Valley Feb 7 Feb 8 Feb 11 Feb 13 Feb 15 Feb 18 Feb 18 Feb 20 Feb 22	at at at Leaug	Morehead State Wittenberg Capital Ohio Dominican Ashland Louisville te Tournament (Dayton Mount St. Joseph Cedarville Cincinnati Ohio Northem Ohio Bowling Green Wooster Mount St. Joseph	<u>, Ohio)</u>	70 107 112 109 68 80 90 94 82 82 106 80 85 92	93 28 30 55 60 84 76 61 71 63 63 57 68 73	W W W L W W W W W
Jan 14 Jan 16 Jan 23 Jan 31 Feb 2 Feb 4 <u>Ohio Valley</u> Feb 7 Feb 8 Feb 11 Feb 13 Feb 15 Feb 15 Feb 10 Feb 22 Feb 25	at at Leauş at at	Morehead State Wittenberg Capital Ohio Dominican Ashland Louisville ge Tournament (Dayton Mount St. Joseph Cedarville Cincinnati Ohio Northem Ohio Bowling Green Wooster Mount St. Joseph Northem Kentucky	<u>, Ohio)</u>	70 107 112 109 68 80 90 94 82 82 106 80 85 92 93	93 28 30 55 60 84 76 61 71 63 63 57 68 73 86	W W W W W W W W W W W
Jan 14 Jan 16 Jan 23 Jan 31 Feb 2 Feb 4 Ohio Valley Feb 7 Feb 11 Feb 13 Feb 15 Feb 18 Feb 22 Feb 25 Feb 25 Feb 28	at at at Leauş at at at at	Morehead State Wittenberg Capital Ohio Dominican Ashland Louisville ge Tournament (Dayton Mount St. Joseph Cedarville Cincinnati Ohio Northem Ohio Bowling Green Wooster Mount St. Joseph Northem Kentucky Wright State	<u>, Ohio)</u>	70 107 112 109 68 80 90 94 82 82 106 80 85 92	93 28 30 55 60 84 76 61 71 63 63 57 68 73	W W W L W W W W W
Jan 14 Jan 16 Jan 23 Jan 31 Feb 2 Feb 4 Ohio Valley Feb 7 Feb 8 Feb 11 Feb 13 Feb 18 Feb 18 Feb 20 Feb 20 Feb 22 Feb 25 Feb 25 Feb 25	at at at Leauş at at at at at	Morehead State Wittenberg Capital Ohio Dominican Ashland Louisville te Tournament (Dayton Mount St. Joseph Cedarville Cincinnati Ohio Northem Ohio Bowling Green Wooster Mount St. Joseph Northem Kentucky Wright State	<u>, Ohio)</u>	70 107 112 109 68 80 90 94 82 82 106 80 85 92 93 77	93 28 30 55 60 84 76 61 71 63 63 57 68 73 86 71	W W W W W W W W W W W W W
Jan 14 Jan 16 Jan 23 Jan 23 Jan 31 Feb 2 Feb 4 Ohio Valley Feb 7 Feb 8 Feb 11 Feb 13 Feb 15 Feb 18 Feb 20 Feb 22 Feb 22 Feb 25 Feb 25 Feb 28 OALSW Star Mar 2	at at at Leaug at at at at at ete Tou vs	Morehead State Wittenberg Capital Ohio Dominican Ashland Louisville te Tournament (Dayton Mount St. Joseph Cedarville Cincinnati Ohio Northem Ohio Bowling Green Wooster Mount St. Joseph Northem Kentucky Wright State urnament (Ashland, Ol Ohio Wesleyan	<u>, Ohio)</u>	70 107 112 109 68 80 90 94 82 82 106 85 92 93 77	93 28 30 55 60 84 76 61 71 63 63 57 68 71 56	W W W W W W W W W W W W W W W W W W W
Jan 14 Jan 16 Jan 23 Jan 31 Feb 2 Feb 4 Ohio Valley Feb 7 Feb 8 Feb 11 Feb 13 Feb 15 Feb 15 Feb 20 Feb 22 Feb 25 Feb 25 Feb 25 Feb 25 Feb 28 OALSW Star Mar 2 Mar 3	at at at Leaug at at at at at ete Tou vs vs	Morehead State Wittenberg Capital Ohio Dominican Ashland Louisville te Tournament (Dayton Mount St. Joseph Cedarville Cincinnati Ohio Northem Ohio Bowling Green Wooster Mount St. Joseph Northem Kentucky Wright State Unnament (Ashland, Ol Ohio Wesleyan Wooster	<u>, Ohio)</u>	70 107 112 109 68 80 90 94 82 82 106 80 85 92 93 77	93 28 30 55 60 84 76 61 71 63 57 68 73 86 71	W W W W W W W W W W W W W W W W W W W
Jan 14 Jan 16 Jan 23 Jan 31 Feb 2 Feb 4 Ohio Valley Feb 7 Feb 8 Feb 11 Feb 13 Feb 15 Feb 15 Feb 22 Feb 22 Feb 25 Feb 22 Feb 25 Feb 28 Mar 2 Mar 3 Mar 3	at at Leaus at at at at at te Tou vs vs vs vs	Morehead State Wittenberg Capital Ohio Dominican Ashland Louisville te Tournament (Dayton Mount St. Joseph Cedarville Cincinnati Ohio Northem Ohio Bowling Green Wooster Mount St. Joseph Northem Kentucky Wright State trnament (Ashland, Ol Ohio Wesleyan Wooster Cedarville	<u>, Ohio)</u>	70 107 112 109 68 80 90 94 82 82 106 80 85 92 93 77 85 83 82	93 28 30 55 60 84 76 61 71 63 57 68 73 86 71	W W W W W W W W W W W W W W W W W W W
Jan 14 Jan 16 Jan 23 Jan 31 Feb 2 Feb 4 Ohio Valley Feb 7 Feb 8 Feb 11 Feb 13 Feb 18 Feb 20 Feb 20 Feb 22 Feb 25 Feb 25 Feb 28 OAISW Star Mar 2 Mar 3 Mar 4	at at Leause at at at at at at at second at at at at second at second at	Morehead State Wittenberg Capital Ohio Dominican Ashland Louisville te Tournament (Dayton Mount St. Joseph Cedarville Cincinnati Ohio Northem Ohio Bowling Green Wooster Mount St. Joseph Northem Kentucky Wright State  Irmament (Ashland, Ol Ohio Wesleyan Wooster Cedarville Ashland	, Ohio)	70 107 112 109 68 80 90 94 82 82 106 80 85 92 93 77 85 83 82 66	93 28 30 55 60 84 76 61 71 63 57 68 73 86 71	W W W W W W W W W W W W W W W W W W W
Jan 14 Jan 16 Jan 23 Jan 31 Feb 2 Feb 4 Ohio Valley Feb 7 Feb 8 Feb 11 Feb 13 Feb 13 Feb 18 Feb 20 Feb 22 Feb 22 Feb 22 Mar 3 Mar 3 Mar 3 Mar 4 MAIAW Reg	at at Leause at at at at at at at second at at at at second at second at	Morehead State Wittenberg Capital Ohio Dominican Ashland Louisville te Tournament (Dayton Mount St. Joseph Cedarville Cincinnati Ohio Northem Ohio Bowling Green Wooster Mount St. Joseph Northem Kentucky Wright State Irmament (Ashland, Ol Ohio Wesleyan Wooster Cedarville Ashland Tournament (Charlesi	, Ohio)	70 107 112 109 68 80 90 94 82 82 106 80 85 92 93 77 85 83 82 66	93 28 30 55 60 84 76 61 71 63 57 68 73 86 71	W W W W W W W W W W W W W W W W W W W
Jan 14 Jan 16 Jan 23 Jan 31 Feb 2 Feb 4 Ohio Valley Feb 7 Feb 8 Feb 11 Feb 13 Feb 18 Feb 20 Feb 20 Feb 22 Feb 25 Feb 25 Feb 28 OAISW Star Mar 2 Mar 3 Mar 4	at at Leause at at at at at at at second at at at at second at second at	Morehead State Wittenberg Capital Ohio Dominican Ashland Louisville te Tournament (Dayton Mount St. Joseph Cedarville Cincinnati Ohio Northem Ohio Bowling Green Wooster Mount St. Joseph Northem Kentucky Wright State Irmament (Ashland, Ol Ohio Wesleyan Wooster Cedarville Ashland Tournament (Charlest	, Ohio)	70 107 112 109 68 80 90 94 82 82 106 80 85 92 93 77 85 83 82 66	93 28 30 55 60 84 76 61 71 63 57 68 73 86 71	W W W W W W W W W W W W W W W W W W W
Jan 14 Jan 16 Jan 23 Jan 31 Feb 2 Feb 4 Ohio Valley Feb 7 Feb 8 Feb 11 Feb 13 Feb 13 Feb 18 Feb 20 Feb 22 Feb 22 Feb 22 Mar 3 Mar 3 Mar 3 Mar 4 MAIAW Reg	at at Leaus at	Morehead State Wittenberg Capital Ohio Dominican Ashland Louisville te Tournament (Dayton Mount St. Joseph Cedarville Cincinnati Ohio Northem Ohio Bowling Green Wooster Mount St. Joseph Northem Kentucky Wright State Irmament (Ashland, Ol Ohio Wesleyan Wooster Cedarville Ashland Tournament (Charlesi	, Ohio)	70 107 112 109 68 80 90 94 82 82 106 80 85 92 93 77 85 83 82 66	93 28 30 55 60 84 76 61 71 63 63 73 86 71 56 79 77	W W W W W W W W W W W W W W W W W W W
Jan 14 Jan 16 Jan 23 Jan 31 Feb 2 Feb 4 Ohio Valley Feb 7 Feb 8 Feb 11 Feb 13 Feb 15 Feb 15 Feb 20 Feb 22 Feb 25 Feb 25 Feb 25 Feb 28 OALSW Star Mar 2 Mar 3 Mar 3 Mar 3 Mar 3 Mar 4 MAIAW Reg Mar 10	at at Leause at	Morehead State Wittenberg Capital Ohio Dominican Ashland Louisville te Tournament (Dayton Mount St. Joseph Cedaville Cincinnati Ohio Northem Ohio Bowling Green Wooster Mount St. Joseph Northem Kentucky Wright State Unament (Ashland, Ol Ohio Wesleyan Wooster Cedaville Ashland Tournament (Charlest Tournament (Charlest	, Ohio)	70 107 112 109 68 80 90 94 82 82 106 85 92 93 77 85 83 82 66 69	93 28 30 55 60 84 76 61 71 63 63 77 688 71 56 68	W W W W W W W W W W W W W W W W W W W
Jan 14 Jan 16 Jan 23 Jan 31 Feb 2 Feb 4 Ohio Valley Feb 7 Feb 8 Feb 11 Feb 13 Feb 15 Feb 18 Feb 22 Feb 25 Feb 28 OALSW Star Mar 2 Mar 3 Mar 4 MAIAW Reg Mar 10 Mar 11	at at Leaus at	Morehead State Wittenberg Capital Ohio Dominican Ashland Louisville te Tournament (Dayton Mount St. Joseph Cedarville Cincinnati Ohio Northem Ohio Bowling Green Wooster Mount St. Joseph Northem Kentucky Wright State Irnament (Ashland, Ol Ohio Wesleyan Wooster Cedarville Ashland Tournament (Charlest Morris Harvey Ashland Grand Valley State	, Ohio)	70 107 112 109 68 80 90 94 82 82 106 80 85 92 93 77 85 83 82 66 169 75	93 28 30 55 60 84 76 61 71 63 86 71 56 79 57 76 68 71	W W W W W W W W W W W W W W W W W W W
Jan 14 Jan 16 Jan 23 Jan 31 Feb 2 Feb 4 Ohio Valley Feb 7 Feb 8 Feb 11 Feb 13 Feb 13 Feb 18 Feb 20 Feb 22 Feb 25 Geb 22 Feb 25 War 3 Mar 4 MAIAW Reg Mar 9 Mar 10 Mar 11 AIAW Natio	at at Leaus at	Morehead State Wittenberg Capital Ohio Dominican Ashland Louisville te Tournament (Dayton Mount St. Joseph Cedarville Cincinnati Ohio Northem Ohio Bowling Green Wooster Mount St. Joseph Northem Kentucky Wright State urnament (Ashland, Ol Ohio Wesleyan Wooster Cedarville Ashland Tournament (Charlest Moris Harvey Ashland Grand Valley State urnament (Florence,	, Ohio)	70 107 112 109 68 80 90 94 82 82 106 85 92 93 77 85 83 82 66 69 75 73	93 28 30 55 60 84 76 61 71 63 63 57 76 68 71 60 68	W W W W W W W W W W W W W W W W W W W
Jan 14 Jan 16 Jan 23 Jan 23 Feb 2 Feb 4 Ohio Valley Feb 7 Feb 8 Feb 11 Feb 13 Feb 15 Feb 18 Feb 20 Feb 22 Feb 22 Feb 22 Feb 25 Feb 28 OAISW Star Mar 2 Mar 3 Mar 3 Mar 3 Mar 3 Mar 3 Mar 4 MAIAW Reg Mar 9 Mar 10 Mar 10 Mar 110 Mar 22	at at Leause at	Morehead State Wittenberg Capital Ohio Dominican Ashland Louisville te Tournament (Dayton Mount St. Joseph Cedarville Cincinnati Ohio Northem Ohio Bowling Green Wooster Mount St. Joseph Northem Kentucky Wright State urnament (Ashland, Ol Ohio Wesleyan Wooster Cedarville Ashland Tournament (Charlest Morris Harvey Ashland Grand Valley State purnament (Florence, Midland Lutheran	, Ohio) hio) ton, Mich	70 107 112 109 68 80 90 94 82 82 106 80 85 92 93 77 85 83 82 66 96 75 73	93 28 30 55 56 60 84 76 661 71 63 86 71 56 79 57 76 68 71 60 87	W W W W W W W W W W W W W W W W W W W
Jan 14 Jan 16 Jan 23 Jan 31 Feb 2 Feb 4 Ohio Valley Feb 7 Feb 8 Feb 11 Feb 13 Feb 15 Feb 20 Feb 22 Feb 25 Feb 25 Feb 25 Feb 25 Feb 28 Mar 2 Mar 3 Mar 3 Mar 4 Mar 4 Mal W Reg Mar 10 Mar 11 ALAW Natio Mar 22 Mar 23	at at Leause at	Morehead State Wittenberg Capital Ohio Dominican Ashland Louisville te Tournament (Dayton Mount St. Joseph Cedarville Cincinnati Ohio Northem Ohio Bowling Green Wooster Mount St. Joseph Northem Kentucky Wright State urnament (Ashland, Ol Ohio Wesleyan Wooster Cedarville Ashland Tournament (Charlest Morris Harvey Ashland Grand Valley State burnament (Florence, Midland Lutheran Seton Hall	, Ohio) hio) ton, Mich	70 107 112 109 68 80 90 94 82 82 82 106 85 92 93 77 85 83 82 66 105	93 28 30 55 56 60 84 76 63 73 86 71 56 68 71 60 87 97	W W W W W W W W W W W W W W W W W W W
Jan 14 Jan 16 Jan 23 Jan 23 Feb 2 Feb 4 Ohio Valley Feb 7 Feb 8 Feb 11 Feb 13 Feb 15 Feb 18 Feb 20 Feb 22 Feb 22 Feb 22 Feb 25 Feb 28 OAISW Star Mar 2 Mar 3 Mar 3 Mar 3 Mar 3 Mar 3 Mar 4 MAIAW Reg Mar 9 Mar 10 Mar 10 Mar 110 Mar 22	at at Leause at	Morehead State Wittenberg Capital Ohio Dominican Ashland Louisville te Tournament (Dayton Mount St. Joseph Cedarville Cincinnati Ohio Northem Ohio Bowling Green Wooster Mount St. Joseph Northem Kentucky Wright State urnament (Ashland, Ol Ohio Wesleyan Wooster Cedarville Ashland Tournament (Charlest Morris Harvey Ashland Grand Valley State purnament (Florence, Midland Lutheran	, Ohio) hio) ton, Mich	70 107 112 109 68 80 90 94 82 82 106 80 85 92 93 77 85 83 82 66 96 75 73	93 28 30 55 56 60 84 76 661 71 63 86 71 56 79 57 76 68 71 60 87	W W W W W W W W W W W W W W W W W W W
Jan 14 Jan 16 Jan 23 Jan 31 Feb 2 Feb 4 Ohio Valley Feb 7 Feb 8 Feb 11 Feb 13 Feb 15 Feb 20 Feb 22 Feb 25 Feb 25 Feb 25 Feb 25 Feb 28 Mar 2 Mar 3 Mar 3 Mar 4 Mar 4 Mal W Reg Mar 10 Mar 11 ALAW Natio Mar 22 Mar 23	at at Leause at	Morehead State Wittenberg Capital Ohio Dominican Ashland Louisville te Tournament (Dayton Mount St. Joseph Cedarville Cincinnati Ohio Northem Ohio Bowling Green Wooster Mount St. Joseph Northem Kentucky Wright State urnament (Ashland, Ol Ohio Wesleyan Wooster Cedarville Ashland Tournament (Charlest Morris Harvey Ashland Grand Valley State burnament (Florence, Midland Lutheran Seton Hall	, Ohio) hio) ton, Mich	70 107 112 109 68 80 90 94 82 82 82 106 85 92 93 77 85 83 82 66 105	93 28 30 55 56 60 84 76 63 73 86 71 56 68 71 60 87 97	W W W W W W W W W W W W W W W W W W W

92 2005-06 Dayton Basketball



92





# **YEAR-BY-YEAR RESULTS**

1978-79 (					
AIAW Natio MAIAW Reg OAISW Sta	gional	l Champion			
Date		<u>Opponent</u>	UD	<u>Op</u> 1	W/L
Dec 2		Indiana	74	62	W
Dec 11		Cincinnati	75	45	W
Dec 13	at	Miami	77	64	W
University o	f Kent	cucky Invitational (Lexington, Ky.)			
Dec 16	VS	Aubum	75	54	W
Dec 17	at	,	72	65	W
Dec 18	at		74	88	L
Dec 19	at	Ü	65	60	W
Dec 21	at		77	56	W
Jan 3 Jan 6	ot.	Wright State Cincinnati	76 63	25 48	W
Jan 8	at	Michigan	90	66	W
Jan 12	aL	Akron	110	26	W
Jan 16		Louisville	81	58	W
Jan 20		Ohio	76	63	W
Jan 24		Morehead State	67	61	W
Jan 27		Bowling Green	75	37	W
Jan 31		Miami	81	49	W
Feb 2	at	Purdue	67	56	W
Feb 6	at		82	42	W
Feb 10		Ashland	94	45	W
Feb 14		Eastern Kentucky	74	57	W
Feb 19		Ohio State	60	68	L
Feb 22	at	Mount St. Joseph	86	48 47	W
Feb 25 Feb 27		Ball State Northern Kentucky	95 74	52	W
	te Toi	urnament (Cleveland, Ohio)	14	32	vv
Mar 1		Mount Union	98	30	W
Mar 2		Cedarville	82	43	W
Mar 2		Defiance	85	37	W
Mar3	VS	Mount St. Joseph	83	54	W
MAIAW Reg	gional	Tournament (Adrian, Mich.)			
Mar 8	at	Adrian	86	46	W
Mar 9		Greenville	83	44	W
Mar 10		Morris Harvey	89	46	W
		ournament (Fargo, N.D.)	0.4	74	14/
Mar 20		Air Force	84 75	71 65	W
Mar 21 Mar 22		High Point	76	57	W
Mar 23		Niagara South Carolina State	68	73	L
Mai 23	VS	South Carolina State	00	13	_
1979-80 (	36-2)	1			
		l Champion			
OAISW Sta	te Ch	ampion			
AIAW Natio	nal C	hampion			
<u>Date</u>		<u>Opponent</u>	<u>UD</u>	<u>Op</u> !	
Nov 29	at	Indiana	67	48	W
Dec 1		Kent State	81	64	W
Dec 7		ional (Pittsburgh, Pa.) Edinboro State	68	70	L
Dec 8		West Virginia	72	39	W
Dec 9		Saint Joseph's	68	58	W
Dec 12	*0	•	101	46	W
Dec 15	at		69	64	W
Dec 18	at		81	63	W
Dec 19	at	Indian State	80	64	W
Dec 29		Illinois	98	64	W
Jan 2		Miami	76	56	W
Jan 9		Cincinnati	59	42	W
Jan 11	at	. 0	74	53	W
Jan 12		Lewis	102	51	W
Jan 15		Illinois State	86	64	W
Jan 17 Jan 19	ot.	Purdue Ohio	85 83	55 62	W
Jan 22	at at		85	55	W
Jan 24	at		121	53	W
Jan 24	at	-	64	67	Ľ
Feb 2	ac	Ohio State	89	53	W
Feb 4		Marshall	91	74	W
Feb 8	at	Ball State	102	60	W
Feb 9	at		77	71	W
Feb 13	at	Detroit	86	65	W
Feb 16	at	Eastern Kentucky	72	58	W
Feb 19		Eastern Michigan	96	52	W
Feb 22		Northern Kentucky	64	50	W
Feb 26	to T	Michigan	91	74	W
		Irnament (Cincinnati, Ohio)	0.0	EO	W
Feb 29 Mar 1		Akron Wright State	99 86	59 48	W
		Wilght State   Tournament (Green Bay, Wis.)		40	vV
Mar 6		Franklin	81	52	W

Mar 7	VS	Northern Michigan		83	45	W	Feb 24	at	Northern Kentucky	71	62	W
Mar 8	VS	Charleston		78	58	W	Feb 28	at	Ohio State	78	75	W
<b>AIAW Nati</b>	onal T	ournament (Dayton, Ohi	io)				OAISW Sta	te Tou	ırnament (Dayton, Ohio)			
Mar 15	VS	California State (PA)	105	88	W		Mar 6		Xavier	111	73	W
Mar 18	VS	Cal Poly Pomona		88	79	W	Mar 7		Wright State	87	58	W
Mar 21	VS	Louisiana		77	52	W	MAIAW Res	gional	Tournament (Franklin, Ind.)			
Mar 23	VS	Charleston (SC)		83	53	W	Mar 12	at	Franklin	88	67	W
							Mar 13	VS	Butler	74	70	W
1980-81	27-7	)					Mar 14	VS	Eastern Illinois	77	73	W
MAIAW Re	giona	l Champion					AIAW Natio	nal T	ournament (Dayton, Ohio)			
OAISW Sta	ate Ch	ampion					Mar 20		Tuskegee	69	83	L
<u>Date</u>		<u>Opponent</u>		<u>UD</u>	<u>q0</u>	W/L						
Nov 29		Indiana		50	67	L	1981-82 (	10-17	7)			
Dec 1		Eastern Illinois		71	68	W	<u>Date</u>		<u>Opponent</u>	UD	<u>Op</u> 1	W/L
Dec 4	at	Miami		76	64	W	Nov 28		Charleston	88	92	L
Dec 6	at	Eastern Kentucky		77	68	W	Dec 2	at	Indiana State	82	71	W
Dec 9		Western Kentucky		77	85	L	Dec 5	at	Toledo	57	66	L
Dec 13		Ohio		92	73	W	Dec 9	at	Indiana	52	73	L
Dec 27		Toledo		75	72	W	Dec 12		Xavier	79	68	W
Dec 30	at	Cincinnati		92	89	W	Dec 19	at	Eastern Illinois	54	69	L
Jan 3		Duke		99	78	W		hristi	mas Classic (Miami, Fla.)			
Jan 5		Charleston		95	49	W	Dec 28		Mississippi State	66	64	W
Jan 7		Purdue		65	62	W	Dec 29		NE Louisiana	70	63	W
Jan 10	at	Marshall		89	68	W	Dec 31	VS	Slippery Rock	66	49	W
Jan 14		Morehead State		86	74	W	Jan 2		Purdue	71	68	W
Jan 17		Illinois		81	74	W	Jan 6		Cincinnati	49	62	L
Jan 19	at	Illinois State		53	80	L	Jan 9	at	DePaul	63	84	L
Jan 24		Northwestern		74	71	W	Jan 12		Ohio State	61	68	L
Jan 28		Mount St. Joseph		96	52	W	Jan 16		Loyola	82	68	W
Jan 31		Detroit		60	77	L	Jan 19		Miami	57	76	L
Feb 4	at	Indiana State		65	57	W	Jan 23	at		59	75	L
Feb 7		Ball State		99	73	W	Jan 26	at	,	59	73	L
Feb 9		DePaul		85	78	W	Jan 30		Detroit	73	82	L
Feb 11		Wright State		75	77	L	Feb 2		Northern Kentucky	49	60	L
Feb 13	at			101	72	W	Feb 5	at	Ball State	53	56	L
Feb 15	at	Miami-Fla		58	62	L	Feb 10		Illinois State	55	53	W
Feb 20		Bowling Green		77	70	W	Feb 13		Marshall	88	41	W
Feb 22		Xavier		91	51	W	Feb 16		Eastern Kentucky	68	67	W

Led by **Journey Beard, Beverly Crusoe and Ann Meyers** (right to left), the Flyers won the 1980 AIAW National Championship.



10/25/05, 11:09 AM



# **YEAR-BY-YEAR RESULTS**



Feb 20	at	Michigan ot	79	82	L	Dec 14	at Miami	ot	75	73	W	Feb 24 at Kentucky	57	73	L
Feb 23	at	Morehead State	53	77	L	Dec 19	Toledo		86	67	W	Feb 28 DePaul*	57	69	L
Feb 27 Mar 1		Ohio Bowling Green ot	64 71	68 77	L L	Women's Dec 28	Court Classic (Miami, Fla.) vs Jackson State		74	75	L	Mar 3 Butler* Mar 7 Notre Dame*	53 48	69 59	L L
IVIGIT 1	uc	Downing diceri oc	11	' '	-	Dec 29	vs St. John's		91	77	W	Mai 7 Node Danie	40	55	-
1982-83	•	•				Dec 31	vs East Tennessee State		68	76	L	1987-88 (15-13, 7-4 North Star			
<u>Date</u>	SION II	Quarterfinals Opponent	<u>UD</u>	<u>Op</u>	W/L	Jan 5 Jan 9	Marquette at Kentucky		77 61	39 69	W L	<u>Date</u> <u>Opponent</u> Nov 28 Holy Cross	<u>UD</u> 69	<u>Op</u> <u>1</u> 82	<u>w/L</u> L
Nov 27	at	Purdue	69	71	L	Jan 15	at Cincinnati		66	67	L	Nov 30 Bradley	88	69	W
Dec 1		Ball State	74	67	W	Jan 17	Loyola*		66	56	W	Illini Classic (Champaign, III.)	22	0.4	
Dec 4 Dec 8		Ohio State Miami-Ohio	57 77	90 71	L W	Jan 19 Jan 22	DePaul* Butler*		72 70	51 51	W W	Dec 4 vs Cal State-Fullerto Dec 5 vs Ball State	on 33 70	64 49	L W
Dec 11		Bowling Green	72	66	W	Jan 26	at Evansville*		63	60	W	Dec 12 Cleveland State	77	72	W
Dec 18		Toledo Michigan	68 102	69 75	L W	Jan 31 Feb 2	at Xavier*		100 47	74 86	W	Dec 19 at Vanderbilt	67	82	L
Dec 21 Dial Classi		Michigan mi. Fla.)	102	15	VV	Feb 5	Western Kentucky Notre Dame*		66	81	L L	Reebok Roundball Classic (Norfoll Dec 29 at Old Dominion	<u>(, va.)</u> 55	79	L
Dec 28		Monmouth	65	76	L	Feb 9	at Detroit*		56	54	W	Dec 30 at East Carolina	54	64	L
Dec 29 Dec 30		Cleveland State Pittsburgh	60 71	73 61	L W	Feb 15 Feb 17	at Loyola* at DePaul*		63 67	70 61	L W	Jan 2 at Louisville Jan 6 Eastern Kentuck	59 y 72	77 62	L W
Jan 3		Ohio	81	76	W	Feb 17	at Butler*		79	70	W	Jan 9 Valparaiso*	y 72 79	59	W
Jan 8	at	Northern Kentucky	66	58	W	Feb 23	Evansville*		80	56	W	Jan 13 at Central Michiga	n 64	73	L
Jan 12 Jan 15		Cincinnati Marshall	50 61	70 53	L W	Feb 28 Mar 2	Xavier* at Cleveland State		90 76	33 67	W W	Jan 16 at DePaul* Jan 18 at Illinois-Chicago	60 75	91 50	L W
Jan 19		Eastern Kentucky	75	52	W	Mar 6	at Notre Dame*		57	72	L	Jan 23 Marquette*	63	58	W
Jan 24		Western Kentucky	53	60	L	Mar 9	Detroit*		65	57	W	Jan 27 at Detroit	71	60	W
Jan 28 Feb 1		Charleston Xavier	90 80	62 46	W W	1005 06	(18-10, 12-3 North Star)					Jan 30 Northern-Illinois Feb 3 Miami	* 78 79	75 63	W
Feb 5		Marquette	81	47	W	<u>Date</u>	Opponent		UD	<u>Op</u>	W/L	Feb 6 at Western Kentucl		73	L
Feb 10	at	Illinois-Chicago	77	64	W	Nov 23	Eastern Kentucky		72	76	L	Feb 10 Kentucky	68	58	W
Feb 12 Feb 16		Loyola Detroit	65 83	63 66	W W	Nov 26 Nov 30	at Indiana Cincinnati		58 80	67 64	L W	Feb 13 at Notre Dame* Feb 15 at Valparaiso*	58 57	60 55	L W
Feb 10		Indiana State	65	57	W	Dec 7	Michigan		73	69	W	Feb 20 Cincinnati	49	62	L
Feb 24		Wright State	72	57	W	Dec 11	Miami-Ohio		84	55	W	Feb 24 Xavier*	62	49	W
Feb 26 Mar 2		Eastern Illinois	65 78	72 67	L W	Dec 20 Dec 30	at Michigan State		67 72	79 71	L W	Feb 27 at Marquette Feb 29 at Northern Illinois	69 * 61	57 99	W L
Mar 6		Butler Notre Dame	64	68	L VV		at Toledo g Classic (Miami, Fla.)		12	/1	VV	Feb 29 at Northern Illinois Mar 5 DePaul*	69	68	W
	sion II	Tournament (Oakland, Mich.)				Jan 3	vs Oklahoma		46	64	L	Mar 12 Notre Dame*	64	77	L
Mar 11 Mar 12		Butler Oakland	71 73	69 72	W W	Jan 4 Jan 5	at Miami-Fla. vs Soutwest Texas State		62 70	76 62	L W	1988-89 (8-19, 7-8 MCC)			
		Quarterfinals (Pomona, Calif.)		12	**	Jan 10	at Western Kentucky		75	104	Ľ	<u>Date</u> <u>Opponent</u>	<u>UD</u>	<u>Op 1</u>	W/L
Mar 19	at	Cal Poly-Pomona	66	90	L	Jan 14	Kentucky		64	84	L	University of Colorado Coors Class		0.0	
1983-84 (	(27-4)					Jan 17 Jan 19	at Loyola* at DePaul*		71 68	83 61	L W	Nov 25 at Colorado Nov 26 vs Michigan State	53 54	86 80	L L
		Semifinals				Jan 23	Butler*		83	60	W	Dec 3 Morehead State	60	68	Ĺ
<u>Date</u>		<u>Opponent</u>	<u>UD</u>		W/L	Jan 25	Evansville*		78	51	W	Dec 6 at Kentucky	59	72	L
Nov 26 Nov 30		Purdue Miami	81 98	68 64	W W	Jan 29 Feb 1	Xavier* Cleveland State		82 96	53 51	W W	Dec 10 Louisville Dec 17 at Eastern Illinois	59 48	49 89	W L
Dec 3		Ball State	93	66	W	Feb 5	at Notre Dame*		61	58	W	Dec 19 at Miami	58	67	Ĺ
Dec 7		Ohio Danilla di One en	85	82	W	Feb 8	Detroit*		56	52	W	Dec 28 Purdue	53	90	L
Dec 10 Dec 17		Bowling Green Toledo	69 78	52 63	W W	Feb 14 Feb 16	Loyola* DePaul*		68 74	64 66	W W	Dec 30 at Bradley Jan 3 Vanderbilt	63 57	77 71	L L
Dec 19		Michigan	70	60	W	Feb 19	at Butler*		78	55	W	Jan 7 at Cincinnati	56	60	L
		(Miami, Fla.)	92	59	W	Feb 22	at Evansville*		72 65	50 53	W W	Jan 12 at Detroit*	60 76	69 78	L
Dec 25 Dec 29		Augustana North Dakota State	89	61	W	Feb 24 Feb 27	at Louisville* at Xavier*		78	42	W	Jan 14 at Loyola* Jan 19 Saint Louis*	65	57	L W
Dec 31	at	Florida International	75	61	W	Mar 5	at Detroit*	ot	75	78	L	Jan 21 Evansville*	62	63	L
Jan 5 Jan 7		Ohio Northern Eastern Kentucky	97 62	50 60	W W	Mar 8	Notre Dame*		62	88	L	Jan 26 at Butler* Jan 28 at Notre Dame*	58 57	61 72	L L
Jan 11		Cincinnati	63	68	L	1986-87	11-17, 5-4 North Star)					Feb 2 Western Kentucl		55	L
Jan 14		Charleston	107	84	W	<u>Date</u>	<u>Opponent</u>		<u>UD</u>	<u>0p</u>	W/L	Feb 4 Xavier*	66	54	W
Jan 17 Jan 20		Cleveland State ot Kentucky	103 59	100 77	W L	Coca-Cola Nov 28	Classic (Bloomington, Ind.) vs Indiana State		62	57	W	Feb 9 Detroit* Feb 11 Loyola*	69 69	59 73	W L
Jan 25		Western Kentucky	82	72	W	Nov 29	at Indiana		42	68	L	Feb 16 at Saint Louis*	53	58	Ĺ
Jan 28		So. Illinois-Edwardsville	98	54	W	Dec 2	Toledo		65	57	W	Feb 18 at Evansville*	54	52	W
Feb 2 Feb 4		Northern Kentucky Wright State	85 95	62 60	W W	Dec 4 Dec 10	at Tennessee Louisville		40 68	66 76	L L	Feb 23 Notre Dame* Feb 25 Butler*	67 54	55 47	W
Feb 8		Detroit	91	77	W	Dec 13	at Purdue		60	98	Ĺ	Mar 2 Marquette*	92	72	W
Feb 11		Illinois-Chicago	83	60	W		nvitational (Berkeley, Calif.)					Mar 4 at Xavier*	68	75	L
Feb 15 Feb 18		Butler Marquette	103 80	66 62	W W	Dec 20 Dec 21	vs Rice vs Boston College		63 59	72 61	L L	1989-90 (12-16, 8-8 MCC)			
Feb 20		Evansville	99	67	W	Dec 30	Michigan State	ot	63	59	W	Date Opponent	<u>UD</u>	<u>Op 1</u>	W/L
Feb 25		DePaul	75	66	W	Jan 3	Detroit*		76	73	W	Sunshine Classic (Orlando, Fla.)			
Feb 29 Mar 3		Xavier Notre Dame	92 57	70 63	W L	Jan 7 Jan 10	at Eastern Kentucky Illinois-Chicago	ot	75 86	78 63	L W	Nov 24 vs Mercer Nov 25 vs NC State	75 66	66 105	W L
		Tournament (UD Arena, Dayto			L	Jan 13	Western Kentucky		52	78	L	Dec 2 Miami	50	68	Ĺ
		NW Missouri State	97	69	W	Jan 17	at Cincinnati		53	63	L	Dec 6 at Louisville	54	60	L
NCAA Divis Mar 10						Jan 24	Marquette*		60	55	W	Dec 9 at Bowling Green	71	74 54	L
NCAA Divis Mar 10 Mar 15		St. Cloud State	80	56	W				55	5.1	\\/				
NCAA Divis Mar 10 Mar 15	sion II		80	56 71	W L	Jan 28 Jan 31	at Notre Dame* at Miami		55 50	54 67	W L	Dec 16 Cincinnati Dec 18 Eastern Illinois	67 74	82	W L
Mar 10 Mar 15 MCAA Divis Mar 22	sion II VS	St. Cloud State Semifinals (Springfield, Mass Virginia Union	.) 80			Jan 28 Jan 31 Feb 5	at Notre Dame* at Miami Wisconsin-Green Bay		50 56	67 49	L W	Dec 16 Cincinnati Dec 18 Eastern Illinois Dec 30 Kentucky	74 58	82 88	L L
Mar 10 Mar 15 NCAA Divis Mar 22	sion II : VS (17-11	St. Cloud State Semifinals (Springfield, Mass Virginia Union , 11-3 North Star)	80 .) 59	71	L	Jan 28 Jan 31 Feb 5 Feb 7	at Notre Dame* at Miami Wisconsin-Green Bay at Cleveland State		50 56 84	67 49 83	L W W	Dec 16 Cincinnati Dec 18 Eastern Illinois Dec 30 Kentucky Jan 4 Wright State	74 58 93	82 88 55	L L W
Mar 10 Mar 15 MCAA Divis Mar 22	sion II VS (17-11	St. Cloud State Semifinals (Springfield, Mass Virginia Union	.) 80	71		Jan 28 Jan 31 Feb 5	at Notre Dame* at Miami Wisconsin-Green Bay		50 56	67 49	L W	Dec 16 Cincinnati Dec 18 Eastern Illinois Dec 30 Kentucky	74 58	82 88	L L
McAA Divis Mar 10 Mar 15 NCAA Divis Mar 22 1984-85 ( Date Nov 24 Nov 26	sion II : VS (17-11	St. Cloud State Semifinals (Springfield, Mass Virginia Union , 11-3 North Star) Opponent Michigan Eastern Kentucky	.) 59 <u>UD</u> 71 59	71 <u>Op</u> 74 72	L <u>W/L</u> L L	Jan 28 Jan 31 Feb 5 Feb 7 Feb 11 Feb 14 Feb 16	at Notre Dame* at Miami Wisconsin-Green Bay at Cleveland State Northern Illinois at DePaul* at Marquette*		50 56 84 66 58 68	67 49 83 73 68 53	L W L L	Dec 16 Cincinnati Dec 18 Eastern Illinois Dec 30 Kentucky Jan 4 Wright State Jan 6 at Morehead State	74 58 93 75	82 88 55 70	L W W
MCAA Divis Mar 10 Mar 15 NCAA Divis Mar 22 1984-85 ( Date Nov 24	sion II : vs (17-11 at	St. Cloud State Semifinals (Springfield, Mass Virginia Union , 11-3 North Star) Opponent Michigan	.) 59 <u>UD</u> 71	71 <u>Op</u> 74	L <u>W/L</u> L	Jan 28 Jan 31 Feb 5 Feb 7 Feb 11 Feb 14	at Notre Dame* at Miami Wisconsin-Green Bay at Cleveland State Northern Illinois at DePaul*		50 56 84 66 58	67 49 83 73 68	L W W L	Dec 16 Cincinnati Dec 18 Eastern Illinois Dec 30 Kentucky Jan 4 Wright State Jan 6 at Morehead State	74 58 93 75	82 88 55 70	L W W

94 2005-06 Dayton Basketball







# **YEAR-BY-YEAR RESULTS**

Jan 13																				
Jan 13		l avala#	-4	72	0.0	14/	Dete		0		IID.	0-	14//	I Fab 10		Alabama Dimain dham*		7.4	E.C.	14/
	-	Loyola*	ot	73	68	W W	<u>Date</u>		<u>Opponent</u>		<u>UD</u> 75	<u>Op</u> ]	<u>W/L</u> W	Feb 12		Alabama-Birmingham*		74 44	56	W L
Jan 18 Jan 20		Saint Louis* Evansville*		66 51	54 60	L VV	Dec 1	ourior	Bradley Classic (Syracuse, N.Y.)		15	56	VV	Feb 15 Feb 19	at	Butler Saint Louis*		44	58 57	L
Jan 23	dl	Notre Dame*		60	85	L	Dec 5		Radford	e 2ot	92	90	W	Feb 22	dL	Detroit		73	90	L
Jan 25		Butler*		55	63	Ĺ	Dec 5		Manhattan	200	86	70	W	Feb 24	at	Marguette*		67	78	Ĺ
Jan 27		Detroit*		78	56	W	Dec 12	***	Bowling Green		68	94	W	Feb 26		DePaul*		69	99	Ĺ
Feb 1	at	Western Kentucky		46	81	L	Dec 17	at	Wright State		58	54	W	Mar 4		Cincinnati*		57	69	L
Feb 3		Xavier*		73	61	W	Dec 20		St. Francis (PA)		66	50	W	Great Mid	west C	onference Championship	(Milw	aukee.	Wis.)	
Feb 8	at	Marquette*		58	66	L	Dec 21	at	Miami		50	83	L	Mar 9		Marquette	•	66	77	L
Feb 10	at	Loyola*		58	67	L	Dec 31		Missouri		57	68	L							
Feb 15		Saint Louis*		75	62	W	Jan 2		Xavier*		61	76	L	1995-96	(9-18,	4-12 Atlantic 10)				
Feb 17		Evansville*		60	65	L	Jan 4		Ohio		61	45	W	<u>Date</u>		<u>Opponent</u>		<u>UD</u>	<u> Op W</u>	
Feb 22		Butler*	ot	67	65	W	Jan 7		Notre Dame*		60	72	L	Nov 25		Saint Louis		79	64	W
Feb 24				86	68	W	Jan 9		Cincinnati		68	66	W	Dec 2		Miami		77	69	W
Mar 1	at	Notre Dame*		47	76	L	Jan 14		Duquesne*		71	67	W	Dec 4	at	Morehead State		72	75	L
Mar 3		Xavier*		82	77	W	Jan 16	at	LaSalle*		67	100	L	Dec 7		Detroit		64	85	L
	npions	ship (UD Arena: Dayton	, Ohio)		0.7		Jan 21		Evansville*		65	67	L			(Atlanta, Ga.)			74	
Mar 9		Notre Dame		59	67	L	Jan 23	at	Butler*		65 84	72 80	L L	Dec 15 Dec 16		Georgia State		55 65	71 62	L W
1000 01 /	16 13	3, 10-6 MCC)					Jan 28 Jan 30	at	Loyola* Detroit*		64 57	43	W	Dec 16		Georgia Southern Detroit		66	79	L
<u>Date</u>	10-13	Opponent		UD	On	<u>W/L</u>	Feb 6		Xavier*		65	43 78	L VV	Dec 20	dL	Wright State		61	55	W
Nov 24		Bowling Green		77	85	L L	Feb 13		Notre Dame*		80	92	L	Jan 2	at	Arkansas		53	70	L
Nov 27	at	Miami-Ohio		73	67	W	Feb 18	at	LaSalle*		81	65	W	Jan 6	ac	George Washington*		69	75	Ĺ
		sic (Greenville, N.C.)		13	01	**	Feb 20		Duquesne*		69	45	W	Jan 10		Saint Joseph's*		64	73	Ĺ
Nov 30		East Carolina		80	100	L	Feb 25		Butler*		71	82	ï	Jan 13	at	Temple*		64	55	W
Dec 1		South Carolina State	65	40	W	_	Feb 27	at	Evansville*		55	59	Ĺ	Jan 15	at	Rhode Island*		72	87	Ľ
Dec 8		Cincinnati	00	72	62	W	Mar 4	a.c	Detroit*		67	64	W	Jan 18	ac	Fordham*		61	56	W
Dec 15		Kentucky		68	95	L	Mar 6		Loyola*		70	63	W	Jan 21	at	St. Bonaventure*		64	75	L
Dec 18		Toledo		71	83	L	MCC Cham	pions	hip (Notre Dame, Ind.)					Jan 24		Duquesne*		38	74	L
Dec 29		Robert Morris		87	35	W	Mar 8		Notre Dame		78	74	W	Jan 27		LaSalle*		66	71	L
Jan 2	at	Wright State		63	76	L	Mar 9	VS	Xavier		57	67	L	Feb 3	at	Xavier*		82	78	W
Jan 5		Eastern Kentucky		84	75	W								Feb 7	at	George Washington*		60	87	L
Jan 10	at	Marquette*		70	64	W	1993-94 (	8-19,	4-8 Great Midwest)					Feb 11		Duquesne*		58	63	L
Jan 12	at	Loyola*		66	61	W	<u>Date</u>		<u>Opponent</u>		<u>UD</u>	<u>Op</u>	W/L	Feb 13		Cincinnati		75	64	W
Jan 17		Saint Louis*		85	59	W	Nov 28	at	St. Francis-Pa.		69	52	W	Feb 15		Virginia Tech*		59	66	L
Jan 19		Evansville*		74	86	L			ahassee, Fla.)					Feb 17	at	LaSalle*		50	85	L
Jan 21		Notre Dame*		49	79	L	Dec 3		Miami-Fla.		53	67	L	Feb 21		Massachusetts*		53	65	L
Jan 24		Butler*		61	75	L	Dec 4	at	Florida State		65	78	L	Feb 24	at	Virginia Tech*		59	79	L
Jan 26	at	Detroit*		78	84	L	Dec 11		Miami		60	78	Ļ	Feb 27		Xavier*		85	70	W
Feb 2		Xavier*		75	64	W	Dec 18		Michigan State		62	70	L			hip (Blacksburg, Va.)		70	0.4	
Feb 7		Marquette*		89	69	W	Dec 20		Wright State		62	61	W	Mar 1	VS	Saint Joseph's		73	84	L
Feb 9		Loyola*		69	85 87	L	Dec 22		Ohio		61 82	72	L	1006 07	11 10	C 10 Atlantia 10)				
Feb 11 Feb 14	at	Western Kentucky		80 83	42	L W	Dec 30 Jan 4		UNC-Greensboro Notre Dame		55	65 63	W L	l	11-10	6, 6-10 Atlantic 10)		IID	<u>Ор</u> И	//
Feb 14		Saint Louis* Evansville*		80	89	L	Jan 7		Cincinnati*	GMW	58	61	L	<u>Date</u> Nov 23		<u>Opponent</u> Central Michigan		<u>UD</u> 73	<u>ор и</u> 68	W
Feb 21	at	Butler*		82	76	W	Jan 9		DePaul*	GMW	68	64	W	Nov 25	at	Miami-Ohio		51	57	L
Feb 23		Detroit*		81	64	W	Jan 12	at	Arkansas	CIVIVV	59	76	L	Nov 30	at	Kentucky		55	53	W
Feb 26	at	Xavier*		70	60	W	Jan 23		Marquette*	GMW	68	76	Ĺ	Dec 3	at	Detroit		70	85	Ľ
Feb 28	uc	Notre Dame*		79	76	W	Jan 25	at	Butler	amin	62	72	Ĺ	Dec 7	at	Oral Roberts		58	74	Ĺ
	npions	ship (UD Arena: Dayton	Ohio)				Jan 27	G.C	Memphis*	GMW	62	74	Ĺ	Dec 10		Wright State		68	54	W
Mar 4		Detroit	,,	70	63	W	Feb 2	at	Xavier		70	78	Ĺ	Dec 14		Cincinnati		55	69	Ĺ
Mar 8														Dec 21		Wisconsin-Milwaukee		79	70	W
		Notre Dame		61	81	L	Feb 5	ac	Louisville		69	54	W	DEC 21		Saint Louis		13		W
		Notre Dame				L	Feb 5 Feb 7	ac				54 55	W W	Dec 21	at			70	58	
1991-92 (	(10-18	Notre Dame B, 4-8 MCC)				L			Louisville		69			I	at	Marquette				L
1991-92 ( <u>Date</u>					81	L <u>W/L</u>	Feb 7		Louisville Saint Louis*		69 85	55	W	Dec 29	at			70	58	L W
		3, 4-8 MCC)		61	81		Feb 7 Feb 10		Louisville Saint Louis* Detroit		69 85 59	55 79	W L	Dec 29 Jan 2		Marquette		70 62	58 73	
<u>Date</u>		B, 4-8 MCC) Opponent		61 <u>UD</u>	81 <u>Op</u>	<u>W/L</u>	Feb 7 Feb 10 Feb 13	at	Louisville Saint Louis* Detroit DePaul*		69 85 59 54	55 79 69	W L L	Dec 29 Jan 2 Jan 4	at	Marquette Xavier* Duquesne* La Salle*		70 62 83 69 70	58 73 80 76 83	W
Date Nov 23 Nov 25 Nov 30	at	3, 4-8 MCC) <u>Opponent</u> Toledo  Ohio State  Miami		61 <u>UD</u> 62 67 71	91 <u>Op</u> 76 85 82	<u>W/L</u> L L L	Feb 7 Feb 10 Feb 13 Feb 15 Feb 21 Feb 24	at at at	Louisville Saint Louis* Detroit DePaul* Alabama-Birmingham* Alabama-Birmingham* Memphis*		69 85 59 54 70 62 66	55 79 69 93 83 69	W L L L	Dec 29 Jan 2 Jan 4 Jan 9 Jan 12 Jan 16	at	Marquette Xavier* Duquesne* La Salle* George Washington*		70 62 83 69 70 60	58 73 80 76 83 74	W L L L
Date Nov 23 Nov 25 Nov 30 Dec 4	at at	3, 4-8 MCC) <u>Opponent</u> Toledo Ohio State Miami Bowling Green		61 <u>UD</u> 62 67 71 82	81 <u><i>Op</i></u> 76 85 82 103	<u>W/L</u> L L L	Feb 7 Feb 10 Feb 13 Feb 15 Feb 21 Feb 24 Feb 26	at at at	Louisville Saint Louis* Detroit DePaul* Alabama-Birmingham* Memphis* Saint Louis*		69 85 59 54 70 62 66 73	55 79 69 93 83 69 61	W L L L L	Dec 29 Jan 2 Jan 4 Jan 9 Jan 12 Jan 16 Jan 18	at at	Marquette Xavier* Duquesne* La Salle* George Washington* Virginia Tech*	2ot	70 62 83 69 70 60 98	58 73 80 76 83 74 103	W L L L
Date Nov 23 Nov 25 Nov 30 Dec 4 Dec 7	at at at	3, 4-8 MCC) Opponent Toledo Ohio State Miami Bowling Green Robert Morris		61 <u>UD</u> 62 67 71 82 92	81 <u>Op</u> 76 85 82 103 54	<u>W/L</u> L L L L	Feb 7 Feb 10 Feb 13 Feb 15 Feb 21 Feb 24 Feb 26 Mar 1	at at at at	Louisville Saint Louis* Detroit DePaul* Alabama-Birmingham* Alabama-Birmingham* Memphis* Saint Louis* Cincinnati*		69 85 59 54 70 62 66 73 92	55 79 69 93 83 69 61 71	W L L L W W	Dec 29 Jan 2 Jan 4 Jan 9 Jan 12 Jan 16 Jan 18 Jan 21	at at	Marquette Xavier* Duquesne* La Salle* George Washington* Virginia Tech* Xavier*	2ot	70 62 83 69 70 60 98 73	58 73 80 76 83 74 103 64	W L L L W
Date Nov 23 Nov 25 Nov 30 Dec 4 Dec 7 Dec 14	at at	A, 4-8 MCC) <u>Opponent</u> Toledo  Ohio State  Miami  Bowling Green  Robert Morris  Eastern Kentucky		61 <u>UD</u> 62 67 71 82 92 64	81 <u>Op</u> 76 85 82 103 54 90	<u>W/L</u> L L L W L	Feb 7 Feb 10 Feb 13 Feb 15 Feb 21 Feb 24 Feb 26 Mar 1 Mar 5	at at at at	Louisville Saint Louis* Detroit DePaul* Alabama-Birmingham* Alabama-Birmingham* Memphis* Saint Louis* Cincinnat* Marquette*		69 85 59 54 70 62 66 73	55 79 69 93 83 69 61	W L L L L	Dec 29 Jan 2 Jan 4 Jan 9 Jan 12 Jan 16 Jan 18 Jan 21 Jan 23	at at	Marquette Xavier* Duquesne* La Salle* George Washington* Virginia Tech* Xavier* Fordham*	2ot	70 62 83 69 70 60 98 73 60	58 73 80 76 83 74 103 64 49	W L L L W W
Date Nov 23 Nov 25 Nov 30 Dec 4 Dec 7 Dec 14 Dec 21	at at at	3, 4-8 MCC) Opponent Toledo Ohio State Miami Bowling Green Robert Morris Eastern Kentucky Syracuse		61 <u>UD</u> 62 67 71 82 92 64 74	81 <u>Op</u> 76 85 82 103 54 90 66	<u>W/L</u> L L L W L	Feb 7 Feb 10 Feb 13 Feb 15 Feb 21 Feb 24 Feb 26 Mar 1 Mar 5 GMC Cham	at at at at at	Louisville Saint Louis* Detroit DePaul* Alabama-Birmingham* Alabama-Birmingham* Memphis* Saint Louis* Cinnati* Marquette* hip (Cincinnati, Ohio)		69 85 59 54 70 62 66 73 92 62	55 79 69 93 83 69 61 71 103	W L L L W W	Dec 29 Jan 2 Jan 4 Jan 9 Jan 12 Jan 16 Jan 18 Jan 21 Jan 23 Jan 26	at at at	Marquette Xavier* Duquesne* La Salle* George Washington* Virginia Tech* Xavier* Fordham* St. Bonaventure*	2ot	70 62 83 69 70 60 98 73 60 86	58 73 80 76 83 74 103 64 49 70	W L L L W W
Date Nov 23 Nov 25 Nov 30 Dec 4 Dec 7 Dec 14 Dec 21 Dec 30	at at at	3, 4-8 MCC) Opponent Toledo Ohio State Miami Bowling Green Robert Morris Eastern Kentucky Syracuse Eastern Michigan		61 <u>UD</u> 62 67 71 82 92 64 74 82	81 <u>Op</u> 76 85 82 103 54 90 66 79	<u>W/L</u> L L L W L W	Feb 7 Feb 10 Feb 13 Feb 15 Feb 21 Feb 24 Feb 26 Mar 1 Mar 5	at at at at at	Louisville Saint Louis* Detroit DePaul* Alabama-Birmingham* Alabama-Birmingham* Memphis* Saint Louis* Cincinnat* Marquette*		69 85 59 54 70 62 66 73 92	55 79 69 93 83 69 61 71	W L L L W W	Dec 29 Jan 2 Jan 4 Jan 9 Jan 12 Jan 16 Jan 18 Jan 21 Jan 23 Jan 26 Jan 29	at at at	Marquette Xavier* Duquesne* La Salle* George Washington* Virginia Tech* Xavier* Fordham* St. Bonaventure* Saint Joseph's*	2ot	70 62 83 69 70 60 98 73 60 86 71	58 73 80 76 83 74 103 64 49 70 76	W L L L W W W
Nov 23 Nov 25 Nov 30 Dec 4 Dec 7 Dec 14 Dec 21 Dec 30 Jan 2	at at at	3, 4-8 MCC) Opponent Toledo Ohio State Miami Bowling Green Robert Morris Eastern Kentucky Syracuse Eastern Michigan Detroit*		61 <u>UD</u> 62 67 71 82 92 64 74 82 82	81 <u>Qp</u> 76 85 82 103 54 90 66 79 80	<u>W/L</u> L L L W L W W	Feb 7 Feb 10 Feb 13 Feb 15 Feb 21 Feb 24 Feb 26 Mar 1 Mar 5 GMC Cham	at at at at at p <b>ions</b> vs	Louisville Saint Louis* Detroit DePaul* Alabama-Birmingham* Alabama-Birmingham* Memphis* Saint Louis* Cincinnati* Marquette* hip (Cincinnati, Ohio) Memphis		69 85 59 54 70 62 66 73 92 62	55 79 69 93 83 69 61 71 103	W L L L W W	Dec 29 Jan 2 Jan 4 Jan 9 Jan 12 Jan 16 Jan 18 Jan 21 Jan 23 Jan 26 Jan 29 Feb 2	at at at	Marquette Xavier* Duquesne* La Salle* George Washington* Virginia Tech* Xavier* Fordham* St. Bonaventure* Saint Joseph's* Temple*	2ot	70 62 83 69 70 60 98 73 60 86 71 81	58 73 80 76 83 74 103 64 49 70 76 65	W L L L W W W L
Date Nov 23 Nov 25 Nov 30 Dec 4 Dec 7 Dec 14 Dec 21 Dec 30 Jan 2 Jan 4	at at at	A, 4-8 MCC) Opponent Toledo Ohio State Miami Bowling Green Robert Morris Eastern Kentucky Syracuse Eastern Michigan Detroit* Butler*	- Oct	61 <u>UD</u> 62 67 71 82 92 64 74 82 82 70	81 <u>Op</u> 76 85 82 103 54 90 66 79 80 62	<u>W/L</u> L L L W L W W W W	Feb 7 Feb 10 Feb 13 Feb 15 Feb 21 Feb 24 Feb 26 Mar 1 Mar 5 GMC Cham Mar 9	at at at at at p <b>ions</b> vs	Louisville Saint Louis* Detroit DePaul* Alabama-Birmingham* Alabama-Birmingham* Memphis* Saint Louis* Cincinnati* Marquette* hip (Cincinnati, Ohio) Memphis  3-9 Great Midwest)		69 85 59 54 70 62 66 73 92 62	55 79 69 93 83 69 61 71 103	W L L L W W L	Dec 29 Jan 2 Jan 4 Jan 9 Jan 12 Jan 16 Jan 18 Jan 21 Jan 23 Jan 26 Jan 29 Feb 2 Feb 6	at at at	Marquette Xavier* Duquesne* La Salle* George Washington* Virginia Tech* Xavier* Fordham* St. Bonaventure* Saint Joseph's* Temple* La Salle*	2ot	70 62 83 69 70 60 98 73 60 86 71 81	58 73 80 76 83 74 103 64 49 70 76 65 66	W L L W W W L
Date Nov 23 Nov 25 Nov 30 Dec 4 Dec 7 Dec 14 Dec 21 Dec 30 Jan 2 Jan 4 Jan 9	at at at	3, 4-8 MCC) Opponent Toledo Ohio State Miami Bowling Green Robert Morris Eastern Kentucky Syracuse Eastern Michigan Detroit* Butler* Notre Dame*	2ot	61 <u>UD</u> 62 67 71 82 92 64 74 82 82 70 70	81 <u>Op</u> 76 85 82 103 54 90 66 79 80 62 76	<u>W/L</u> L L L W L W W W W	Feb 7 Feb 10 Feb 13 Feb 15 Feb 21 Feb 24 Feb 26 Mar1 Mar5 GMC Cham Mar9	at at at at pions vs	Louisville Saint Louis* Detroit Detroit DePaul* Alabama-Birmingham* Alabama-Birmingham* Memphis* Saint Louis* Cincinnati* Marquette* hip (Cincinnati, Ohio) Memphis  3-9 Great Midwest) Opponent	on Kv.)	69 85 59 54 70 62 66 73 92 62	55 79 69 93 83 69 61 71 103	W L L L W W L	Dec 29 Jan 2 Jan 4 Jan 9 Jan 12 Jan 16 Jan 18 Jan 21 Jan 23 Jan 26 Jan 29 Feb 2 Feb 6 Feb 8	at at at at	Marquette Xavier* Duquesne* La Salle* George Washington* Virginia Tech* Xavier* Fordham* St. Bonaventure* Saint Joseph's* Temple* La Salle* Duquesne*	2ot	70 62 83 69 70 60 98 73 60 86 71 81 57 64	58 73 80 76 83 74 103 64 49 70 76 65 66 72	W L L L W W W L W
Date Nov 23 Nov 25 Nov 30 Dec 4 Dec 7 Dec 14 Dec 21 Dec 30 Jan 2 Jan 4 Jan 9 Jan 11	at at at	3, 4-8 MCC) Opponent Toledo Ohio State Miami Bowling Green Robert Morris Eastern Kentucky Syracuse Eastern Michigan Detroit* Butler* Notre Dame* Cincinnati	2ot	61 <u>UD</u> 62 67 71 82 92 64 74 82 82 70 70 76	81 <u>Op</u> 76 85 82 103 54 90 66 79 80 62 76 67	<u>W/L</u> L L L W L W W W W W	Feb 7 Feb 10 Feb 13 Feb 15 Feb 21 Feb 24 Feb 26 Mar1 Mar5 GMC Cham Mar9	at at at at pions vs 5-22,	Louisville Saint Louis* Detroit DePaul* Alabama-Birmingham* Alabama-Birmingham* Memphis* Saint Louis* Cincinnati* Marquette* hip (Cincinnati, Ohio) Memphis  3-9 Great Midwest) Opponent nk Classic (Bowling Greet	en, Ky.)	69 85 59 54 70 62 66 73 92 62 57	55 79 69 93 83 69 61 71 103 91	W L L W L L W L L W L L W L L W L L W	Dec 29 Jan 2 Jan 4 Jan 9 Jan 12 Jan 16 Jan 18 Jan 21 Jan 23 Jan 26 Jan 29 Feb 2 Feb 6 Feb 8 Feb 13	at at at at	Marquette Xavier* Duquesne* La Salle* George Washington* Virginia Tech* Xavier* Fordham* St. Bonaventure* Saint Joseph's* Temple* La Salle* Duquesne* Virginia Tech*	2ot	70 62 83 69 70 60 98 73 60 86 71 81 57 64 65	58 73 80 76 83 74 103 64 49 70 76 65 66 72 84	W L L L W W L W L L
Date Nov 23 Nov 25 Nov 30 Dec 4 Dec 7 Dec 14 Dec 21 Dec 30 Jan 2 Jan 4 Jan 9 Jan 11 Jan 18	at at at	3, 4-8 MCC) Opponent Toledo Ohio State Miami Bowling Green Robert Morris Eastern Kentucky Syracuse Eastern Michigan Detroit* Butler* Notre Dame* Cincinnati Xavier*	2ot	61 <u>UD</u> 62 67 71 82 92 64 74 82 82 70 76 56	81 <u>Op</u> 76 85 82 103 54 90 66 79 80 62 76 67 71	<u>W/L</u> L L W L W W W W W W L	Feb 7 Feb 10 Feb 13 Feb 15 Feb 21 Feb 24 Feb 26 Mar 1 Mar 5 GMC Cham Mar 9  1994-95 (1) Date Bowling Gra Nov 25	at at at at pions vs 5-22,	Louisville Saint Louis* Detroit DePaul* Alabama-Birmingham* Alabama-Birmingham* Memphis* Saint Louis* Cincinnati* Marquette* hip (Cincinnati, Ohio) Memphis  3-9 Great Midwest) Opponent nk Classic (Bowling Greet Mississippi	en, Ky.)	69 85 59 54 70 62 66 73 92 62 57	55 79 69 93 83 69 61 71 103 91	W L L W L L	Dec 29 Jan 2 Jan 4 Jan 9 Jan 12 Jan 16 Jan 18 Jan 21 Jan 23 Jan 26 Jan 29 Feb 2 Feb 6 Feb 8 Feb 13 Feb 15	at at at at	Marquette Xavier* Duquesne* La Salle* George Washington* Virginia Tech* Xavier* Fordham* St. Bonaventure* Saint Joseph's* Temple* La Salle* Duquesne* Virginia Tech* George Washington*	2ot	70 62 83 69 70 60 98 73 60 86 71 81 57 64 65 42	58 73 80 76 83 74 103 64 49 70 76 65 66 72 84 73	W L L L W W L L L L L L
Date Nov 23 Nov 25 Nov 30 Dec 4 Dec 7 Dec 14 Dec 21 Dec 30 Jan 2 Jan 4 Jan 9 Jan 11 Jan 18 Jan 23	at at at	3, 4-8 MCC) Opponent Toledo Ohio State Miami Bowling Green Robert Morris Eastern Kentucky Syracuse Eastern Michigan Detroit* Butler* Notre Dame* Cincinnati Xavier* Loyola*	2ot	61 <u>UD</u> 62 67 71 82 92 64 74 82 82 70 76 56 60	81 <u>Op</u> 76 85 82 103 54 90 66 79 80 62 76 67 71 61	<u>W/L</u> L L L W L W W W W W L L	Feb 7 Feb 10 Feb 13 Feb 15 Feb 21 Feb 24 Feb 26 Mar 1 Mar 5 GMC Cham Mar 9  1994-95 (1) Date Bowling Gre Nov 25 Nov 27	at at at at pions vs 5-22,	Louisville Saint Louis* Detroit DePaul* Alabama-Birmingham* Alabama-Birmingham* Memphis* Saint Louis* Cincinnati* Marquette* hip (Cincinnati, Ohio) Memphis  3-9 Great Midwest) Opponent Mk Classic (Bowling Greet Mississippi Duquesne	en, Ky.)	69 85 59 54 70 62 66 73 92 62 57 <u>UD</u> 42 82	55 79 69 93 83 69 61 71 103 91 <u>Op</u> 1	W L L W W L L L L L L L L L L L L L L L	Dec 29 Jan 2 Jan 4 Jan 9 Jan 12 Jan 16 Jan 18 Jan 21 Jan 23 Jan 26 Jan 29 Feb 2 Feb 6 Feb 8 Feb 13 Feb 15 Feb 19	at at at at at	Marquette Xavier* Duquesne* La Salle* George Washington* Virginia Tech* Xavier* Fordham* St. Bonaventure* Saint Joseph's* Temple* La Salle* Duquesne* Virginia Tech* George Washington* Rhode Island*	2ot	70 62 83 69 70 60 98 73 60 86 71 81 57 64 65 42 83	58 73 80 76 83 74 103 64 49 70 76 65 66 72 84 73 55	W L L W W L L L W
Date Nov 23 Nov 25 Nov 30 Dec 4 Dec 7 Dec 14 Dec 21 Dec 30 Jan 2 Jan 4 Jan 9 Jan 11 Jan 18 Jan 23 Jan 25	at at at	3, 4-8 MCC) Opponent Toledo Ohio State Miami Bowling Green Robert Morris Eastern Kentucky Syracuse Eastern Michigan Detroit* Butler* Notre Dame* Cincinnati Xavier*	2ot	61 <u>UD</u> 62 67 71 82 92 64 74 82 82 70 76 56 60 75	81 <u>Op</u> 76 85 82 103 54 90 66 79 80 62 76 67 71 61 71	<u>W/L</u> L L L W L W W W W W L L W	Feb 7 Feb 10 Feb 13 Feb 15 Feb 21 Feb 24 Feb 26 Mar 1 Mar 5 GMC Cham Mar 9  1994-95 (1) Date Bowling Gra Nov 25 Nov 27	at at at at pions vs 5-22,	Louisville Saint Louis* Detroit DePaul* Alabama-Birmingham* Alabama-Birmingham* Memphis* Saint Louis* Cincinnati* Marquette* hip (Cincinnati, Ohio) Memphis  3-9 Great Midwest) Opponent nk Classic (Bowling Green Mississippi Duquesne Rice	en, Ky.)	69 85 59 54 70 62 66 73 92 62 57 <u>UD</u> 42 82 79	55 79 69 93 83 69 61 71 103 91 0p	W L L W W L L L W W L L W W L W M M M M	Dec 29 Jan 2 Jan 4 Jan 9 Jan 12 Jan 16 Jan 18 Jan 21 Jan 23 Jan 26 Jan 29 Feb 2 Feb 6 Feb 8 Feb 13 Feb 15 Feb 19 Feb 22	at at at at at at	Marquette Xavier* Duquesne* La Salle* George Washington* Virginia Tech* Xavier* Fordham* St. Bonaventure* Saint Joseph's* Temple* La Salle* Duquesne* Virginia Tech* George Washington* Rhode Island* Massachusetts*		70 62 83 69 70 60 98 73 60 86 71 81 57 64 65 42	58 73 80 76 83 74 103 64 49 70 76 65 66 72 84 73	W L L L W W L L L L L L
Date Nov 23 Nov 25 Nov 30 Dec 4 Dec 7 Dec 14 Dec 21 Dec 30 Jan 2 Jan 4 Jan 9 Jan 11 Jan 18 Jan 23 Jan 25 Jan 27	at at at at	B, 4-8 MCC) Opponent Toledo Ohio State Miami Bowling Green Robert Morris Eastern Kentucky Syracuse Eastern Michigan Detroit* Butler* Notre Dame* Cincinnati Xavier* Loyola* Virginia Tech	2ot	61 <u>UD</u> 62 67 71 82 92 64 74 82 82 70 76 56 60 75 79	81 <u>Op</u> 76 85 82 103 54 90 66 79 80 62 76 67 71 61 71 90	<u>W/L</u> L L L W L W W W W W L L	Feb 7 Feb 10 Feb 13 Feb 15 Feb 21 Feb 24 Feb 26 Mar 1 Mar 5 GMC Cham Mar 9  1994-95 (1) Date Bowling Gre Nov 25 Nov 27	at at at at ypionsi vs 5-22,	Louisville Saint Louis* Detroit Detroit DePaul* Alabama-Birmingham* Alabama-Birmingham* Memphis* Saint Louis* Cincinnati* Marquette* hip (Cincinnati, Ohio) Memphis  3-9 Great Midwest) Opponent nk Classic (Bowling Greet Mississippi Duquesne Rice Michigan State	en, Ky.)	69 85 59 54 70 62 66 73 92 62 57 <u>UD</u> 42 82	55 79 69 93 83 69 61 71 103 91 <u>Op</u> 1	W L L W L L L W L L L L W L L L L W L L L W L L L W L L L W L W L W L W L W L W L W L W L W L W L W W L W W L W W L W W L W W L W	Dec 29 Jan 2 Jan 4 Jan 9 Jan 12 Jan 16 Jan 18 Jan 21 Jan 23 Jan 26 Jan 29 Feb 2 Feb 6 Feb 8 Feb 13 Feb 15 Feb 19 Feb 22	at at at at at at	Marquette Xavier* Duquesne* La Salle* George Washington* Virginia Tech* Xavier* Fordham* St. Bonaventure* Saint Joseph's* Temple* La Salle* Duquesne* Virginia Tech* George Washington* Rhode Island*		70 62 83 69 70 60 98 73 60 86 71 81 57 64 65 42 83 55	58 73 80 76 83 74 103 64 49 70 76 65 66 72 84 73 55 62	W L L W W L L L W
Date Nov 23 Nov 25 Nov 30 Dec 4 Dec 7 Dec 14 Dec 21 Dec 30 Jan 2 Jan 4 Jan 9 Jan 11 Jan 18 Jan 23 Jan 25 Jan 27 Jan 30	at at at at at at at	A, 4-8 MCC)  Opponent Toledo Ohio State Miami Bowling Green Robert Morris Eastern Kentucky Syracuse Eastern Michigan Detroit* Butler* Notre Dame* Cincinnati Xavier* Loyola* Virginia Tech Marquette Evansville*	2ot	61 <u>UD</u> 62 67 71 82 92 64 74 82 82 70 76 56 60 75 79 81	81 <u>Op</u> 76 85 82 103 54 90 66 79 80 62 76 67 71 61 71 90 62	<u>W/L</u> L L L W W W W L W L W	Feb 7 Feb 10 Feb 13 Feb 15 Feb 21 Feb 24 Feb 26 Mar 1 Mar 5 GMC Cham Mar 9  1994-95 (E) Date Bowling Gre Nov 27 Nov 27 Dec 3 Dec 6	at at at at ypionsi vs 5-22,	Louisville Saint Louis* Detroit DePaul* Alabama-Birmingham* Alabama-Birmingham* Memphis* Saint Louis* Cincinnati* Marquette* hip (Cincinnati, Ohio) Memphis  3-9 Great Midwest) Opponent nk Classic (Bowling Greet Mississippi Duquesne Rice Michigan State Miami		69 85 59 54 70 62 66 73 92 62 57 <u>UD</u> 42 82 79 67 58	55 79 69 93 83 69 61 71 103 91 00 59 90 77	W L L W W L L L W W L L L L L W W L	Dec 29 Jan 2 Jan 4 Jan 9 Jan 12 Jan 16 Jan 18 Jan 21 Jan 23 Jan 26 Jan 29 Feb 2 Feb 6 Feb 8 Feb 13 Feb 15 Feb 19 Feb 22 A-10 Chal	at at at at at at	Marquette Xavier* Duquesne* La Salle* George Washington* Virginia Tech* Xavier* Fordham* St. Bonaventure* Saint Joseph's* Temple* La Salle* Duquesne* Virginia Tech* George Washington* Rhode Island* Massachusetts* Ship (UD Arena: Dayton, 1)		70 62 83 69 70 60 98 73 60 86 71 81 57 64 65 42 83	58 73 80 76 83 74 103 64 49 70 76 65 66 72 84 73 55	W L L L W W L L L L W L
Date Nov 23 Nov 25 Nov 30 Dec 4 Dec 7 Dec 14 Dec 21 Dec 30 Jan 2 Jan 4 Jan 9 Jan 11 Jan 18 Jan 23 Jan 25 Jan 27	at at at at at at at	3, 4-8 MCC) Opponent Toledo Ohio State Miami Bowling Green Robert Morris Eastern Kentucky Syracuse Eastern Michigan Detroit* Butler* Notre Dame* Cincinnati Xavier* Loyola* Virginia Tech Marquette	2ot	61 <u>UD</u> 62 67 71 82 92 64 74 82 82 70 76 56 60 75 79	81 <u>Op</u> 76 85 82 103 54 90 66 79 80 62 76 67 71 61 71 90	<u>W/L</u> L L W W W W W L W L W L	Feb 7 Feb 10 Feb 13 Feb 15 Feb 21 Feb 24 Feb 26 Mar 1 Mar 5 GMC Cham Mar 9  1994-95 (1) Date Bowling Gre Nov 25 Nov 27 Nov 27 Dec 3	at at at at vs <b>5-22,</b> vs	Louisville Saint Louis* Detroit Detroit DePaul* Alabama-Birmingham* Alabama-Birmingham* Memphis* Saint Louis* Cincinnati* Marquette* hip (Cincinnati, Ohio) Memphis  3-9 Great Midwest) Opponent nk Classic (Bowling Greet Mississippi Duquesne Rice Michigan State	en, Ky.) ot	69 85 59 54 70 62 66 73 92 62 57 <u>UD</u> 42 82 79 67	55 79 69 93 83 69 61 71 103 91 0p 59 90	W L L W L L L W L L L L W L L L L W L L L W L L L W L L L W L W L W L W L W L W L W L W L W L W L W W L W W L W W L W W L W W L W	Dec 29 Jan 2 Jan 4 Jan 9 Jan 12 Jan 16 Jan 18 Jan 21 Jan 23 Jan 26 Jan 29 Feb 2 Feb 6 Feb 8 Feb 13 Feb 15 Feb 19 Feb 22 A-10 Char Feb 25	at	Marquette Xavier* Duquesne* La Salle* George Washington* Virginia Tech* Xavier* Fordham* St. Bonaventure* Saint Joseph's* Temple* La Salle* Duquesne* Virginia Tech* George Washington* Rhode Island* Massachusetts* Ship (UD Arena: Dayton, 1)		70 62 83 69 70 60 98 73 60 86 71 81 57 64 65 42 83 55	58 73 80 76 83 74 103 64 49 70 76 65 66 72 84 73 55 62	W L L L W W L L L L W L
Date Nov 23 Nov 25 Nov 30 Dec 4 Dec 7 Dec 14 Dec 21 Dec 30 Jan 2 Jan 4 Jan 9 Jan 11 Jan 18 Jan 23 Jan 25 Jan 27 Jan 30 Feb 4	at at at at at at at	3, 4-8 MCC) Opponent Toledo Ohio State Miami Bowling Green Robert Morris Eastern Kentucky Syracuse Eastern Michigan Detroit* Butler* Notre Dame* Cincinnati Xavier* Loyola* Virginia Tech Marquette Evansville* Bradley	2ot	61 <u>UD</u> 62 67 71 82 92 64 74 82 82 70 70 76 56 60 75 79 81 68	81 <u>Op</u> 76 85 82 103 54 90 66 79 80 62 76 67 71 61 71 90 62 70	<u>W/L</u> L L L W L W W W L L L W L L W L L W L L W L L W L L W L L W L L W L L W L L W W L W L W L W L W L W L W L W L W L W L W L W L W L W L W W W L W W L W W W W W L W	Feb 7 Feb 10 Feb 13 Feb 15 Feb 21 Feb 24 Feb 26 Mar 1 Mar 5 GMC Cham Mar 9  1994-95 (a) Date Bowling Gra Nov 27 Nov 27 Nov 27 Dec 3 Dec 6 Dec 10	at at at at at at pionsi vs  5-22, vs  at at	Louisville Saint Louis* Detroit DePaul* Alabama-Birmingham* Alabama-Birmingham* Memphis* Saint Louis* Cincinnati* Marquette* hip (Cincinnati, Ohio) Memphis  3-9 Great Midwest) Opponent nik Classic (Bowling Greet Mississippi Duquesne Rice Michigan State Miami Xavier		69 85 59 54 70 62 66 73 92 62 57 <u>UD</u> 42 82 79 67 58 77	55 79 69 93 83 69 61 71 103 91 02 76 89 90 77 87	W L L L W W L L L L L L L L L L L L L L	Dec 29 Jan 2 Jan 4 Jan 9 Jan 12 Jan 16 Jan 18 Jan 21 Jan 23 Jan 26 Jan 29 Feb 2 Feb 6 Feb 8 Feb 13 Feb 15 Feb 19 Feb 22 A-10 Char Feb 25	at	Marquette Xavier* Duquesne* La Salle* George Washington* Virginia Tech* Xavier* Fordham* St. Bonaventure* Saint Joseph's* Temple* La Salle* Duquesne* Virginia Tech* George Washington* Rhode Island* Massachusetts* thip (UD Arena: Dayton, 1) Fordham		70 62 83 69 70 60 98 73 60 86 71 81 57 64 65 42 83 55	58 73 80 76 83 74 103 64 49 70 76 65 66 72 84 73 55 62	W L L W W L L L L L L L L L L L L L L L
Date Nov 23 Nov 25 Nov 30 Dec 4 Dec 7 Dec 14 Dec 21 Dec 30 Jan 2 Jan 4 Jan 9 Jan 11 Jan 18 Jan 23 Jan 25 Jan 27 Jan 30 Feb 4 Feb 6	at at at at at at at at	B, 4-8 MCC) Opponent Toledo Ohio State Miami Bowling Green Robert Morris Eastern Kentucky Syracuse Eastern Michigan Detroit* Butler* Notre Dame* Cincinnati Xavier* Loyola* Virginia Tech Marquette Evansville* Bradley Wright State	2ot	61 <u>UD</u> 62 67 71 82 92 64 74 82 82 70 76 66 60 75 79 81 68 80	811 0p 766 855 82 103 54 90 666 79 80 62 766 67 71 61 71 90 62 76 67 77 61 70 66 67 70 66 67 70 66 67 67 67 67 67 67 67 67 67	W/L L L W L W W W W L W L W L	Feb 7 Feb 10 Feb 13 Feb 15 Feb 21 Feb 24 Feb 26 Mar 1 Mar 5 GMC Cham Mar 9  1994-95 (I Date Bowling Gr Nov 25 Nov 27 Nov 27 Dec 3 Dec 6 Dec 10 Dec 18	at at at at at at pionsi vs  5-22, vs  at at	Louisville Saint Louis* Detroit DePaul* Alabama-Birmingham* Alabama-Birmingham* Memphis* Saint Louis* Cincinnati* Marquette* hip (Cincinnati, Ohio) Memphis  3-9 Great Midwest) Opponent nk Classic (Bowling Greet Mississippi Duquesne Rice Michigan State Miami Xavier Toledo		69 85 59 54 70 62 66 73 92 62 57 <u>UD</u> 42 82 79 67 58 77 49	55 79 69 93 83 69 61 71 103 91 Qp 91 76 89 90 77 87 91	W L L L W W/L L L L L L L L L L L L L L	Dec 29 Jan 2 Jan 4 Jan 9 Jan 12 Jan 16 Jan 18 Jan 21 Jan 23 Jan 26 Jan 29 Feb 2 Feb 6 Feb 8 Feb 13 Feb 15 Feb 19 Feb 22 A-10 Chal Feb 25	at	Marquette Xavier* Duquesne* La Salle* George Washington* Virginia Tech* Xavier* Fordham* St. Bonaventure* Saint Joseph's* Temple* La Salle* Duquesne* Virginia Tech* George Washington* Rhode Island* Massachusetts* chip (UD Arena: Dayton, 1) Fordham  7, 6-10 Atlantic 10)		70 62 83 69 70 60 98 73 66 86 71 81 57 64 65 83 55	58 73 80 76 83 74 103 64 49 70 76 65 66 72 84 73 55 62	W L L W W L L L L L L L L L L L L L L L
Date Nov 23 Nov 25 Nov 30 Dec 4 Dec 7 Dec 14 Dec 21 Dec 30 Jan 2 Jan 4 Jan 9 Jan 11 Jan 18 Jan 23 Jan 25 Jan 27 Jan 30 Feb 4 Feb 6 Feb 8	at at at at at at at at at	A.4-8 MCC) Opponent Toledo Ohio State Miami Bowling Green Robert Morris Eastern Kentucky Syracuse Eastern Michigan Detroit* Butler* Notre Dame* Cincinnati Xavier* Loyola* Virginia Tech Marquette Evansville* Bradley Wright State Notre Dame*	2ot	61 <u>UD</u> 62 67 71 82 92 64 74 82 82 70 76 56 60 75 79 81 68 80 63	811  Op 766 855 822 1033 544 900 666 79 800 622 766 67 711 611 71 900 62 70 666 62	W/L L L W W W W W L W L W L W	Feb 7 Feb 10 Feb 13 Feb 15 Feb 21 Feb 24 Feb 26 Mar 1 Mar 5 GMC Cham Mar 9  1994-95 (1) Date Bowling Gra Nov 25 Nov 27 Nov 27 Dec 3 Dec 6 Dec 10 Dec 18 Dec 20	at at at at pions vs 5-22, vs at at	Louisville Saint Louis* Detroit DePaul* Alabama-Birmingham* Alabama-Birmingham* Memphis* Saint Louis* Cincinnati* Marquette* hip (Cincinnati, Ohio) Memphis  3-9 Great Midwest) Opponent nk Classic (Bowling Greet Mississippi Duquesne Rice Michigan State Miami Xavier Toledo Central Michigan		69 85 59 54 70 62 66 73 92 62 57 <u>UD</u> 42 82 79 67 58 77 49 67	55 79 69 93 83 69 61 71 103 91 76 89 90 77 87 91 77		Dec 29 Jan 2 Jan 4 Jan 9 Jan 12 Jan 16 Jan 18 Jan 21 Jan 23 Jan 26 Jan 29 Feb 2 Feb 6 Feb 8 Feb 13 Feb 15 Feb 19 Feb 22 A-10 Chai Feb 25	at	Marquette Xavier* Duquesne* La Salle* George Washington* Virginia Tech* Xavier* Fordham* St. Bonaventure* Saint Joseph's* Temple* La Salle* Duquesne* Virginia Tech* George Washington* Rhode Island* Massachusetts* Ship (UD Arena: Dayton, 1) Fordham  7, 6-10 Atlantic 10) Opponent		70 62 83 69 70 60 98 73 60 86 71 81 57 64 65 42 83 55	58 73 80 76 83 74 103 64 49 70 76 65 66 72 84 73 55 62 68	W L L L W W L L L L W L L L L W L L L L
Date Nov 23 Nov 25 Nov 30 Dec 4 Dec 7 Dec 14 Dec 21 Dec 30 Jan 2 Jan 4 Jan 9 Jan 11 Jan 18 Jan 23 Jan 25 Jan 27 Jan 30 Feb 4 Feb 6 Feb 8 Feb 10	at	3, 4-8 MCC)  Opponent  Toledo Ohio State Miami Bowling Green Robert Morris Eastern Kentucky Syracuse Eastern Michigan Detroit* Butler* Notre Dame* Cincinnati Xavier* Loyola* Virginia Tech Marquette Evansville* Bradley Wright State Notre Dame* Virginia Tech	2ot	61 <u>UD</u> 62 67 71 82 92 64 74 82 82 70 70 76 66 60 75 79 81 68 80 63 55	811 <u>Qp</u> 76 85 82 103 54 90 66 79 80 62 76 61 71 61 71 66 62 70 66 62 71 66 62 79 66 67 90 66 67 90 66 67 90 66 67 90 66 66 67 90 66 66 67 90 66 66 67 90 66 66 67 90 66 66 67 90 66 66 67 90 66 66 67 90 66 66 67 90 66 66 67 90 66 66 67 90 66 67 90 66 66 67 90 66 67 90 66 67 90 66 67 90 90 90 90 90 90 90 90 90 90	W/L L L L W W W W W L W L W L W L W L	Feb 7 Feb 10 Feb 13 Feb 15 Feb 21 Feb 24 Feb 26 Mar 1 Mar 5 GMC Cham Mar 9  1994-95 (I Date Bowling Gre Nov 27 Nov 27 Nov 27 Dec 3 Dec 6 Dec 10 Dec 18 Dec 20 Dec 30	at at at at at pions vs 5-22, seen Ba vs at at at at	Louisville Saint Louis* Detroit Detroit DePaul* Alabama-Birmingham* Alabama-Birmingham* Memphis* Saint Louis* Cincinnati* Marquette* hip (Cincinnati, Ohio) Memphis  3-9 Great Midwest) Opponent nk Classic (Bowling Greet Mississippi Duquesne Rice Michigan State Miami Xavier Toledo Central Michigan Morehead State		69 85 59 54 70 62 66 73 92 62 57 <u>UD</u> 42 82 79 67 58 77 49 67 73 63 71	55 79 69 93 83 69 61 71 103 91 76 89 59 90 77 87 91 77 56	W L L L W W L L L L W W L L L L W W W L L L L L W W W M M M M	Dec 29 Jan 2 Jan 4 Jan 9 Jan 12 Jan 16 Jan 18 Jan 21 Jan 23 Jan 26 Jan 29 Feb 2 Feb 6 Feb 8 Feb 13 Feb 15 Feb 19 Feb 22 A-10 Chai Feb 25  1997-98 Nov 13	at a	Marquette Xavier* Duquesne* La Salle* George Washington* Virginia Tech* Xavier* Fordham* St. Bonaventure* Saint Joseph's* Temple* La Salle* Duquesne* Virginia Tech* George Washington* Rhode Island* Massachusetts* thip (UD Arena: Dayton, 1) Fordham  7, 6-10 Atlantic 10) Opponent Detroit		70 62 83 69 70 60 98 73 60 86 71 81 57 64 65 42 83 55	58 73 80 76 83 74 103 64 49 70 76 65 66 72 84 73 55 62 68	W L L L L W W W L L L L L L W L L L L L
Date Nov 23 Nov 25 Nov 30 Dec 4 Dec 7 Dec 14 Dec 21 Dec 30 Jan 2 Jan 4 Jan 9 Jan 11 Jan 18 Jan 23 Jan 25 Jan 27 Jan 30 Feb 4 Feb 6 Feb 8 Feb 10 Feb 15 Feb 20 Feb 22	at	A, 4-8 MCC)  Opponent Toledo Ohio State Miami Bowling Green Robert Morris Eastern Kentucky Syracuse Eastern Michigan Detroit* Butler* Notre Dame* Cincinnati Xavier* Loyola* Virginia Tech Marquette Evansville* Bradley Wright State Notre Dame* Virginia Tech Xavier*	2ot	01 02 07 71 82 92 64 74 82 82 70 76 66 60 75 79 81 68 80 63 55 65 79 65 65 65 65 65 65 65 65 65 65	811	\(\frac{W/L}{L} \) \(\text{L} \) \(\text{V} \) \(\text{W} \) \(\text{W} \) \(\text{W} \) \(\text{L} \) \(\text{W} \) \(\text{L} \) \(\text{W} \) \(\text{L} \) \(\text{W} \) \(\text{L} \) \(\text{L} \) \(\text{U} \) \(\text{L}	Feb 7 Feb 10 Feb 13 Feb 15 Feb 21 Feb 24 Feb 26 Mar 1 Mar 5 GMC Cham Mar 9  1994-95 (4) Date Bowling Gra Nov 25 Nov 27 Nov 27 Dec 3 Dec 6 Dec 10 Dec 18 Dec 20 Dec 30 Jan 2 Jan 5 Jan 13	at at at at ypions vs at	Louisville Saint Louis* Detroit DePaul* Alabama-Birmingham* Alabama-Birmingham* Memphis* Saint Louis* Cincinnati* Marquette* hip (Cincinnati, Ohio) Memphis  3-9 Great Midwest) Opponent nk Classic (Bowling Greet Mississippi Duquesne Rice Michigan State Miami Xavier Toledo Central Michigan Morehead State Notre Dame		69 85 59 54 70 62 66 73 92 62 57 <u>UD</u> 42 82 79 67 58 77 49 67 73 63 71 60	55 79 69 93 83 69 61 71 103 91 76 89 90 77 87 91 77 56 80 73 56		Dec 29 Jan 2 Jan 4 Jan 9 Jan 12 Jan 16 Jan 18 Jan 21 Jan 23 Jan 26 Jan 29 Feb 2 Feb 6 Feb 8 Feb 13 Feb 15 Feb 19 Feb 22 A-10 Char Feb 25  1997-98 Nov 13 Nov 23	at a	Marquette Xavier* Duquesne* La Salle* George Washington* Virginia Tech* Xavier* Fordham* St. Bonaventure* Saint Joseph's* Temple* La Salle* Duquesne* Virginia Tech* George Washington* Rhode Island* Massachusetts* ship (UD Arena: Dayton, 1) Fordham  7, 6-10 Atlantic 10) Opponent Detroit Oral Roberts		70 62 83 69 70 60 98 73 60 86 71 81 57 64 42 83 55 65 UD 71 66 64 75 55	58 73 80 76 83 74 103 64 49 70 76 65 66 67 28 84 73 55 62 68	W L L L W W L L L L W L L L L L L L L W L L L L L L L W L L L L L W L L L L L W L L L L W L L L L W L L L L W L L L L W L L L L W L L L L W L L L L W L L L W L L L W L L L W L L L W L L L W L L L W L L L W L L L W L L L W L L L W L L L W L L L W L L L W W L L L W L L L W L L L W L L L W L L L W L L L W L L L W L L L W W L L L W L L L W L L L W L L L W L L L W L L W L L W L L L W L L W L L L W L L W L L L W L L W L L W L L W L L W L L W L L W L W L L L W L W L L L W L L W L W L L L W L W L L L W L W L L L W L W L L L W L W L L L W L W L L L W L W L L L W L W L L L W L W L L L W L W L L L W L W L L W L W L L L W L W L L L W L W L L L W L W L L L W L W L L W L W L L W L W L L W L W L L L W L W L L W L W L L W L W L L W L W L L W L W L W L L W L W L W L W L L W L W L W L W L W L W L L W
Date Nov 23 Nov 25 Nov 30 Dec 4 Dec 7 Dec 14 Dec 21 Dec 30 Jan 2 Jan 4 Jan 9 Jan 11 Jan 18 Jan 23 Jan 25 Jan 27 Jan 30 Feb 4 Feb 6 Feb 8 Feb 10 Feb 15 Feb 20 Feb 22 Feb 27	at	3, 4-8 MCC) Opponent Toledo Ohio State Miami Bowling Green Robert Morris Eastern Kentucky Syracuse Eastern Michigan Detroit* Butler* Notre Dame* Cincinnati Xavier* Loyola* Virginia Tech Marquette Evansville* Bradley Wright State Notre Dame* Virginia Tech Xavier* Loyola* Virginia Tech Marquette Evansville* Bradley Wright State Notre Dame* Virginia Tech Xavier* Loyola*	2ot	01 02 062 067 71 82 92 64 74 82 82 70 75 76 66 60 75 79 81 68 80 63 55 79 65 70 65 70 65 70 70 70 70 70 70 70 70 70 70 70 70 70	811 <u>Qp</u> 766 855 822 1033 544 90 666 79 800 677 71 617 71 90 662 71 94 611 848 848	\(\frac{W/L}{L}\) \(\text{L}\) \(\text{U}\) \(\text{W}\) \(\text{W}\) \(\text{W}\) \(\text{U}\) \(\text{W}\) \(\text{L}\) \(\text{W}\) \(\text{L}\) \(\text{W}\) \(\text{L}\) \(\text{U}\) \(\text{U}\) \(\text{U}\) \(\text{L}\)	Feb 7 Feb 10 Feb 13 Feb 15 Feb 21 Feb 24 Feb 26 Mar 1 Mar 5 GMC Cham Mar 9  1994-95 (I Date Bowling Gre Nov 27 Nov 27 Nov 27 Dec 3 Dec 6 Dec 10 Dec 10 Dec 18 Dec 20 Dec 30 Jan 2 Jan 5 Jan 13 Jan 20	at at at at pions vs 55-22, cen Ba vs at	Louisville Saint Louis* Detroit Detroit DePaul* Alabama-Birmingham* Alabama-Birmingham* Memphis* Saint Louis* Cincinnati* Marquette* hip (Cincinnati, Ohio) Memphis  3-9 Great Midwest) Opponent nk Classic (Bowling Green Mississippi Duquesne Rice Michigan State Miami Xavier Toledo Central Michigan Morehead State Note Dame Wright State Cincinnati* Memphis*		69 85 59 54 70 62 66 73 92 62 57 42 82 79 67 75 88 77 49 67 73 63 71 60 43	55 79 69 93 83 69 61 71 103 91 002 91 76 89 90 77 87 91 77 56 80 73 80 80 80 80 80 80 80 80 80 80 80 80 80	W L L L W W L L L L W L L L L W L L L L	Dec 29 Jan 2 Jan 4 Jan 9 Jan 12 Jan 16 Jan 18 Jan 21 Jan 23 Jan 26 Jan 29 Feb 2 Feb 6 Feb 8 Feb 13 Feb 15 Feb 19 Feb 22 A-10 Chal Feb 25  1997-98 Nov 23 Nov 28 Nov 30 Dec 6	at a	Marquette Xavier* Duquesne* La Salle* George Washington* Virginia Tech* Xavier* Fordham* St. Bonaventure* Saint Joseph's* Temple* La Salle* Duquesne* Virginia Tech* George Washington* Rhode Island* Massachusetts* thip (UD Arena: Dayton, Fordham  7,6-10 Atlantic 10) Opponent Detroit Oral Roberts Northern Arizona Arizona State Kentucky		70 62 83 69 70 60 98 73 66 86 71 81 57 64 65 42 83 55 65	58 73 80 76 83 74 103 64 49 70 76 65 66 72 84 73 55 62 68	W
Date Nov 23 Nov 25 Nov 30 Dec 4 Dec 7 Dec 14 Dec 21 Dec 30 Jan 2 Jan 4 Jan 9 Jan 11 Jan 18 Jan 23 Jan 25 Jan 27 Jan 30 Feb 4 Feb 6 Feb 8 Feb 10 Feb 15 Feb 20 Feb 22 Feb 27 Mar 5	at a	A. 4-8 MCC)  Opponent Toledo Ohio State Miami Bowling Green Robert Morris Eastern Kentucky Syracuse Eastern Michigan Detroit* Butler* Notre Dame* Cincinnati Xavier* Loyola* Virginia Tech Marquette Evansville* Bradley Wright State Notre Dame* Virginia Tech Xavier* Loyola* Virginia Tech Xavier* Loyola* Voungstown State Evansville* Detroit*	2ot	01 02 67 71 82 64 74 82 82 70 76 56 60 60 75 79 81 68 80 63 55 79 50 65 67 76 67 76 76 77 77 77 77 77 77 77 77	811 <u>Que</u> 766 855 822 1033 544 90 666 776 677 711 611 710 662 710 664 671 944 661 894 894 894	\(\frac{W/L}{L}\) \(\text{L}\) \(\text{W}\) \(\text{W}\) \(\text{W}\) \(\text{W}\) \(\text{U}\) \(\text{W}\) \(\text{U}\) \(\text{W}\) \(\text{L}\) \(\text{U}\) \(\text{U}\) \(\text{U}\) \(\text{L}\)	Feb 7 Feb 10 Feb 13 Feb 15 Feb 21 Feb 24 Feb 26 Mar 1 Mar 5 GMC Cham Mar 9  1994-95 (I Date Bowling Gra Nov 25 Nov 27 Nov 27 Nov 27 Dec 3 Dec 6 Dec 10 Dec 18 Dec 20 Dec 30 Jan 2 Jan 5 Jan 13 Jan 20 Jan 22	at at at at at pions vs s s-22, at	Louisville Saint Louis* Detroit Detroit DePaul* Alabama-Birmingham* Alabama-Birmingham* Memphis* Saint Louis* Cincinnati* Marquette* hip (Cincinnati, Ohio) Memphis  3-9 Great Midwest) Opponent nk Classic (Bowling Greet Mississippi Duquesne Rice Michigan State Miami Xavier Toledo Central Michigan Morehead State Note Dame Wright State Cincinnati* Memphis* Alabama-Birmingham*		69 85 59 54 70 62 66 73 92 62 57 42 82 79 67 73 63 71 60 43 67	55 79 93 83 69 61 71 103 91 02 76 89 90 77 87 91 77 56 80 73 56 80 73 73 75 89 71	W L L L W W L L L W U L L L W U L L L W L L L L	Dec 29 Jan 2 Jan 4 Jan 9 Jan 12 Jan 16 Jan 18 Jan 21 Jan 23 Jan 26 Jan 29 Feb 2 Feb 6 Feb 8 Feb 13 Feb 15 Feb 19 Feb 22 A-10 Char Feb 25  1997-98 Nov 13 Nov 23 Nov 28 Nov 30 Dec 6 Dec 10	at a	Marquette Xavier* Duquesne* La Salle* George Washington* Virginia Tech* Xavier* Fordham* St. Bonaventure* Saint Joseph's* Temple* La Salle* Duquesne* Virginia Tech* George Washington* Rhode Island* Massachusetts* thip (UD Arena: Dayton, Fordham  7, 6-10 Atlantic 10) Opponent Detroit Oral Roberts Northern Arizona Arizona State Kentucky Wright State		70 62 83 69 70 60 98 73 66 86 71 81 57 64 65 42 83 55 65	58 73 80 76 76 83 74 103 64 49 70 76 65 66 72 84 73 55 62 68 68 69 69 69 69 69 69 69 69 69 69 69 69 69	W
Date Nov 23 Nov 25 Nov 30 Dec 4 Dec 7 Dec 14 Dec 21 Dec 30 Jan 2 Jan 4 Jan 9 Jan 11 Jan 18 Jan 23 Jan 25 Jan 27 Jan 30 Feb 4 Feb 6 Feb 8 Feb 10 Feb 15 Feb 20 Feb 22 Feb 27 Mar 5 Mar 7	at	A. 4-8 MCC)  Opponent Toledo Ohio State Miami Bowling Green Robert Morris Eastern Kentucky Syracuse Eastern Michigan Detroit* Butler* Notre Dame* Cincinnati Xavier* Loyola* Virginia Tech Marquette Evansville* Bradley Wright State Notre Dame* Virginia Tech Xavier* Loyola* Virginia Tech Xavier* Loyola* Voungstown State Evansville* Detroit* Butler*	2ot	01 02 062 067 71 82 92 64 74 82 82 70 75 76 66 60 75 79 81 68 80 63 55 79 65 70 65 70 65 70 70 70 70 70 70 70 70 70 70 70 70 70	811 <u>Qp</u> 766 855 822 1033 544 90 666 79 800 677 71 617 71 90 662 71 94 611 848 848	\(\frac{W/L}{L}\) \(\text{L}\) \(\text{U}\) \(\text{W}\) \(\text{W}\) \(\text{W}\) \(\text{U}\) \(\text{W}\) \(\text{L}\) \(\text{W}\) \(\text{L}\) \(\text{W}\) \(\text{L}\) \(\text{U}\) \(\text{U}\) \(\text{U}\) \(\text{L}\)	Feb 7 Feb 10 Feb 13 Feb 15 Feb 21 Feb 24 Feb 26 Mar 1 Mar 5 GMC Cham Mar 9  1994-95 (s) Date Bowling Gra Nov 27 Nov 27 Dec 3 Dec 6 Dec 10 Dec 18 Dec 20 Dec 30 Jan 2 Jan 5 Jan 13 Jan 20 Jan 22 Jan 26	at at at at at pions vs s s-22, at	Louisville Saint Louis* Detroit DePaul* Alabama-Birmingham* Alabama-Birmingham* Memphis* Saint Louis* Cincinnati* Marquette* hip (Cincinnati, Ohio) Memphis  3-9 Great Midwest) Opponent nk Classic (Bowling Greet Mississippi Duquesne Rice Michigan State Michigan State Midmi Xavier Toledo Central Michigan Morehead State Notre Dame Wright State Cincinnati* Memphis* Alabama-Birmingham* Louisville		69 85 59 70 62 66 73 92 62 57 57 42 82 79 67 79 67 73 63 71 60 43 67 54	55 79 69 93 83 69 61 71 103 91 76 89 90 77 87 91 77 87 91 77 56 80 73 56 80 71 68		Dec 29 Jan 2 Jan 4 Jan 9 Jan 12 Jan 16 Jan 18 Jan 21 Jan 23 Jan 26 Jan 29 Feb 2 Feb 6 Feb 8 Feb 13 Feb 15 Feb 19 Feb 22 A-10 Char Feb 25  1997-98 Nov 13 Nov 23 Nov 28 Nov 30 Dec 6 Dec 10 Dec 14	at a	Marquette Xavier* Duquesne* La Salle* George Washington* Virginia Tech* Xavier* Fordham* St. Bonaventure* Saint Joseph's* Temple* La Salle* Duquesne* Virginia Tech* George Washington* Rhode Island* Massachusetts* Hip (UD Arena: Dayton, or Fordham  7, 6-10 Atlantic 10) Opponent Detroit Oral Roberts Northem Arizona Arizona State Kentucky Wright State Cincinnati		70 62 83 69 70 60 98 73 66 86 71 81 55 65 42 83 55 65 47 66 47 66 47 66 47 66 67 71 66 67 71 66 67 67 67 67 67 67 67 67 67 67 67 67	58 73 80 76 83 74 103 64 49 70 76 65 66 67 2 84 73 55 62 68 68 68 69 69 69 69 69 69 69 69 69 69 69 69 69	W
Date Nov 23 Nov 25 Nov 30 Dec 4 Dec 7 Dec 14 Dec 21 Dec 30 Jan 2 Jan 4 Jan 9 Jan 11 Jan 18 Jan 23 Jan 25 Jan 27 Jan 30 Feb 4 Feb 6 Feb 8 Feb 10 Feb 15 Feb 20 Feb 22 Feb 27 Mar 5 Mar 7 MCC Chan	at a	B, 4-8 MCC) Opponent Toledo Ohio State Miami Bowling Green Robert Morris Eastern Kentucky Syracuse Eastern Michigan Detroit* Butler* Notre Dame* Cincinnati Xavier* Loyola* Virginia Tech Marquette Evansville* Bradley Wright State Notre Dame* Virginia Tech Xavier* Loyola* Virginia Tech Marquette Evansville* Bradley Wright State Notre Dame* Virginia Tech Xavier* Loyola* Youngstown State Evansville* Detroit* Butler* Ship (Cincinnati, Ohio)	2ot	01 02 07 71 82 64 74 82 70 76 66 60 75 79 81 88 63 55 57 67 77 78	81	\(\frac{W/L}{L} \) \(\text{L} \) \(\text{W} \) \(\text{W} \) \(\text{W} \) \(\text{W} \) \(\text{L} \) \(\text{W} \) \(\text{L} \) \(\text{W} \) \(\text{L}	Feb 7 Feb 10 Feb 13 Feb 15 Feb 21 Feb 24 Feb 26 Mar1 Mar5 GMC Cham Mar9  1994-95 (I Date Bowling Gra Nov 25 Nov 27 Nov 27 Dec 3 Dec 6 Dec 10 Dec 18 Dec 20 Dec 30 Jan 2 Jan 5 Jan 13 Jan 20 Jan 22 Jan 5 Jan 126 Jan 29	at at at at at pions vs s s-22, at	Louisville Saint Louis* Detroit Detroit DePaul* Alabama-Birmingham* Alabama-Birmingham* Memphis* Saint Louis* Cincinnati* Marquette* hip (Cincinnati, Ohio) Memphis  3-9 Great Midwest) Opponent nk Classic (Bowling Greet Mississippi Duquesne Rice Michigan State Miami Xavier Toledo Central Michigan Morehead State Notre Dame Wright State Cincinnati* Memphis* Alabama-Birmingham* Louisville Saint Louis*		69 85 59 54 70 62 66 73 92 62 57 42 82 79 67 73 63 71 60 43 67 54 81	55 79 69 93 83 69 61 71 103 91 02 91 76 89 90 77 87 87 91 77 56 80 89 71 68 70 68 70 68 70 70 70 70 70 70 70 70 70 70 70 70 70		Dec 29 Jan 2 Jan 4 Jan 9 Jan 12 Jan 16 Jan 18 Jan 21 Jan 23 Jan 26 Jan 29 Feb 2 Feb 6 Feb 8 Feb 13 Feb 15 Feb 19 Feb 22 A-10 Char Feb 25  1997-98 Date Nov 13 Nov 23 Nov 28 Nov 30 Dec 6 Dec 10 Dec 14 Dec 19	at a	Marquette Xavier* Duquesne* La Salle* George Washington* Virginia Tech* Xavier* Fordham* St. Bonaventure* Saint Joseph's* Temple* La Salle* Duquesne* Virginia Tech* George Washington* Rhode Island* Massachusetts* thip (UD Arena: Dayton, 1) Fordham  7,6-10 Atlantic 10) Opponent Detroit Oral Roberts Northern Arizona Arizona State Kentucky Wright State Cincinnati Marquette		70 62 83 69 70 60 98 73 60 86 71 64 65 42 83 55 65 65 65	58 73 80 76 83 74 103 64 49 70 76 65 66 67 28 84 73 55 62 68 82 68 73 59 64 71	W
Date Nov 23 Nov 25 Nov 30 Dec 4 Dec 7 Dec 14 Dec 21 Dec 30 Jan 2 Jan 4 Jan 9 Jan 11 Jan 18 Jan 23 Jan 25 Jan 27 Jan 30 Feb 4 Feb 6 Feb 8 Feb 10 Feb 15 Feb 20 Feb 22 Feb 27 Mar 5 Mar 7	at a	A. 4-8 MCC)  Opponent Toledo Ohio State Miami Bowling Green Robert Morris Eastern Kentucky Syracuse Eastern Michigan Detroit* Butler* Notre Dame* Cincinnati Xavier* Loyola* Virginia Tech Marquette Evansville* Bradley Wright State Notre Dame* Virginia Tech Xavier* Loyola* Virginia Tech Xavier* Loyola* Voungstown State Evansville* Detroit* Butler*	2ot	01 02 67 71 82 64 74 82 82 70 76 56 60 60 75 79 81 68 80 63 55 79 50 65 67 76 67 76 76 77 77 77 77 77 77 77 77	811 <u>Que</u> 766 855 822 1033 544 90 666 776 677 711 611 710 662 710 664 671 944 661 894 894 894	\(\frac{W/L}{L}\) \(\text{L}\) \(\text{W}\) \(\text{W}\) \(\text{W}\) \(\text{W}\) \(\text{U}\) \(\text{W}\) \(\text{U}\) \(\text{W}\) \(\text{L}\) \(\text{U}\) \(\text{U}\) \(\text{U}\) \(\text{L}\)	Feb 7 Feb 10 Feb 13 Feb 15 Feb 21 Feb 24 Feb 26 Mar 1 Mar 5 GMC Cham Mar 9  1994-95 (1) Date Bowling Gra Nov 27 Nov 27 Nov 27 Dec 3 Dec 6 Dec 10 Dec 18 Dec 20 Dec 30 Jan 2 Jan 5 Jan 13 Jan 20 Jan 22 Jan 29 Feb 3	at at at at at pions vs s s-22, at	Louisville Saint Louis* Detroit Detroit DePaul* Alabama-Birmingham* Alabama-Birmingham* Memphis* Saint Louis* Cincinnati* Marquette* nip (Cincinnati, Ohio) Memphis  3-9 Great Midwest) Opponent nk Classic (Bowling Greet Mississippi Duquesne Rice Michigan State Miami Xavier Toledo Central Michigan Morehead State Notre Dame Wright State Cincinnati* Memphis* Alabama-Birmingham* Louisville Saint Louis* DePaul*		69 85 59 70 62 66 73 92 62 57 <u>UD</u> 42 82 79 67 73 63 71 60 43 67 75 48 17 79	55 79 69 93 83 69 61 71 103 91 002 91 76 89 90 77 87 89 77 56 80 89 71 68 89 71 68 89 71 68 71 71 71 71 71 71 71 71 71 71 71 71 71		Dec 29 Jan 2 Jan 4 Jan 9 Jan 12 Jan 16 Jan 18 Jan 21 Jan 23 Jan 26 Jan 29 Feb 2 Feb 6 Feb 8 Feb 13 Feb 15 Feb 19 Feb 22 A-10 Chai Feb 25  1997-98 Date Nov 13 Nov 23 Nov 23 Nov 28 Nov 30 Dec 6 Dec 10 Dec 14 Dec 19 Dec 21	at a	Marquette Xavier* Duquesne* La Salle* George Washington* Virginia Tech* Xavier* Fordham* St. Bonaventure* Saint Joseph's* Temple* La Salle* Duquesne* Virginia Tech* George Washington* Rhode Island* Massachusetts* thip (UD Arena: Dayton, Fordham  7, 6-10 Atlantic 10) Opponent Detroit Oral Roberts Northern Arizona Arizona State Kentucky Wright State Cincinnati Marquette Wisconsin-Milwaukee		70 62 83 69 70 60 98 73 60 86 71 81 57 64 65 42 83 55 65 65 47 71 66 67 71 67 75 67 75 67 75 67 75 75 75 75 75 75 75 75 75 75 75 75 75	58 73 80 76 83 74 103 64 49 70 76 65 66 72 84 73 55 62 68 73 59 64 73 74 65 62 68	W
Date Nov 23 Nov 25 Nov 30 Dec 4 Dec 7 Dec 14 Dec 21 Dec 30 Jan 2 Jan 4 Jan 9 Jan 11 Jan 18 Jan 23 Jan 25 Jan 27 Jan 30 Feb 4 Feb 6 Feb 8 Feb 10 Feb 15 Feb 20 Feb 22 Feb 27 Mar 5 Mar 7 MCC Chan Mar 12	at a	3, 4-8 MCC) Opponent Toledo Ohio State Miami Bowling Green Robert Morris Eastern Kentucky Syracuse Eastern Michigan Detroit* Butler* Notre Dame* Cincinnati Xavier* Loyola* Virginia Tech Marquette Evansville* Bradley Wright State Notre Dame* Virginia Tech Xavier* Loyola* Virginia Tech Xavier* Loyola* Virginia Tech Xavier* Loyola* Vorgenstown State Evansville* Detroit* Butler* Butler* Ship (Cincinnati, Ohio) Notre Dame	2ot	01 02 07 71 82 64 74 82 70 76 66 60 75 79 81 88 63 55 57 67 77 78	81	\(\frac{W/L}{L} \) \(\text{L} \) \(\text{W} \) \(\text{W} \) \(\text{W} \) \(\text{W} \) \(\text{L} \) \(\text{W} \) \(\text{L} \) \(\text{W} \) \(\text{L}	Feb 7 Feb 10 Feb 13 Feb 15 Feb 21 Feb 24 Feb 26 Mar 1 Mar 5 GMC Cham Mar 9  1994-95 (1) Date Bowling Gre Nov 27 Nov 27 Nov 27 Nov 27 Dec 3 Dec 6 Dec 10 Dec 18 Dec 20 Dec 30 Jan 2 Jan 5 Jan 13 Jan 20 Jan 22 Jan 26 Jan 29 Feb 3 Feb 5	at at at at at pions vs s s-22, at	Louisville Saint Louis* Detroit Detroit DePaul* Alabama-Birmingham* Alabama-Birmingham* Memphis* Saint Louis* Cincinnati* Marquette* hip (Cincinnati, Ohio) Memphis  3-9 Great Midwest) Opponent nk Classic (Bowling Green Mississippi Duquesne Rice Michigan State Miami Xavier Toledo Central Michigan Morehead State Notre Dame Wright State Cincinnati* Memphis* Alabama-Birmingham* Louisville Saint Louis* DePaul* Marquette*		69 85 59 70 62 66 73 92 62 57 <u>UD</u> 42 82 79 67 58 77 49 67 73 63 61 61 61 61 61 61 61 61 61 61 61 61 61	55 79 93 83 69 61 71 103 91 76 89 90 77 87 97 77 56 80 77 56 80 71 68 70 68 71 68 71 68 71 68 71 68 71 68 71 68 71 71 71 71 71 71 71 71 71 71 71 71 71		Dec 29 Jan 2 Jan 4 Jan 9 Jan 12 Jan 16 Jan 18 Jan 21 Jan 23 Jan 26 Jan 29 Feb 2 Feb 6 Feb 8 Feb 13 Feb 15 Feb 19 Feb 22 A-10 Chal Feb 25  1997-98 Nov 23 Nov 28 Nov 30 Dec 6 Dec 10 Dec 14 Dec 19 Dec 21 Dec 28	at a	Marquette Xavier* Duquesne* La Salle* George Washington* Virginia Tech* Xavier* Fordham* St. Bonaventure* Saint Joseph's* Temple* La Salle* Duquesne* Virginia Tech* George Washington* Rhode Island* Massachusetts* Hip (UD Arena: Dayton, I) Fordham  7, 6-10 Atlantic 10) Opponent Detroit Oral Roberts Northern Arizona Arizona State Kentucky Wright State Cincinnati Marquette Wisconsin-Milwaukee Indiana State		70 62 83 69 70 60 98 73 60 86 71 81 57 64 65 42 83 55 65 47 71 66 47 71 66 67 71 67 75 67 71 67 67 75 67 75 67 75 67 67 67 67 67 67 67 67 67 67 67 67 67	58 73 80 76 83 74 103 64 49 70 76 65 66 72 84 73 55 62 68 68 73 59 64 71 61 70	W
Date Nov 23 Nov 25 Nov 30 Dec 4 Dec 7 Dec 14 Dec 21 Dec 30 Jan 2 Jan 4 Jan 9 Jan 11 Jan 18 Jan 23 Jan 25 Jan 27 Jan 30 Feb 4 Feb 6 Feb 8 Feb 10 Feb 15 Feb 20 Feb 22 Feb 27 Mar 5 Mar 7 MCC Chan Mar 12	at a	B, 4-8 MCC) Opponent Toledo Ohio State Miami Bowling Green Robert Morris Eastern Kentucky Syracuse Eastern Michigan Detroit* Butler* Notre Dame* Cincinnati Xavier* Loyola* Virginia Tech Marquette Evansville* Bradley Wright State Notre Dame* Virginia Tech Xavier* Loyola* Virginia Tech Marquette Evansville* Bradley Wright State Notre Dame* Virginia Tech Xavier* Loyola* Youngstown State Evansville* Detroit* Butler* Ship (Cincinnati, Ohio)	2ot	01 02 07 71 82 64 74 82 70 76 66 60 75 79 81 88 63 55 57 67 77 78	81	\(\frac{W/L}{L} \) \(\text{L} \) \(\text{W} \) \(\text{W} \) \(\text{W} \) \(\text{W} \) \(\text{L} \) \(\text{W} \) \(\text{L} \) \(\text{W} \) \(\text{L}	Feb 7 Feb 10 Feb 13 Feb 15 Feb 21 Feb 24 Feb 26 Mar 1 Mar 5 GMC Cham Mar 9  1994-95 (1) Date Bowling Gra Nov 27 Nov 27 Nov 27 Dec 3 Dec 6 Dec 10 Dec 18 Dec 20 Dec 30 Jan 2 Jan 5 Jan 13 Jan 20 Jan 22 Jan 29 Feb 3	at at at at at pions vs s s-22, at	Louisville Saint Louis* Detroit Detroit DePaul* Alabama-Birmingham* Alabama-Birmingham* Memphis* Saint Louis* Cincinnati* Marquette* nip (Cincinnati, Ohio) Memphis  3-9 Great Midwest) Opponent nk Classic (Bowling Greet Mississippi Duquesne Rice Michigan State Miami Xavier Toledo Central Michigan Morehead State Notre Dame Wright State Cincinnati* Memphis* Alabama-Birmingham* Louisville Saint Louis* DePaul*		69 85 59 70 62 66 73 92 62 57 <u>UD</u> 42 82 79 67 73 63 71 60 43 67 75 48 17 79	55 79 69 93 83 69 61 71 103 91 002 91 76 89 90 77 87 89 77 56 80 89 71 68 89 71 68 89 71 68 71 71 71 71 71 71 71 71 71 71 71 71 71		Dec 29 Jan 2 Jan 4 Jan 9 Jan 12 Jan 16 Jan 18 Jan 21 Jan 23 Jan 26 Jan 29 Feb 2 Feb 6 Feb 8 Feb 13 Feb 15 Feb 19 Feb 22 A-10 Chai Feb 25  1997-98 Date Nov 13 Nov 23 Nov 23 Nov 28 Nov 30 Dec 6 Dec 10 Dec 14 Dec 19 Dec 21	at a	Marquette Xavier* Duquesne* La Salle* George Washington* Virginia Tech* Xavier* Fordham* St. Bonaventure* Saint Joseph's* Temple* La Salle* Duquesne* Virginia Tech* George Washington* Rhode Island* Massachusetts* thip (UD Arena: Dayton, Fordham  7, 6-10 Atlantic 10) Opponent Detroit Oral Roberts Northern Arizona Arizona State Kentucky Wright State Cincinnati Marquette Wisconsin-Milwaukee		70 62 83 69 70 60 98 73 60 86 71 81 57 64 65 42 83 55 65 65 47 71 66 67 71 67 75 67 75 67 75 67 75 75 75 75 75 75 75 75 75 75 75 75 75	58 73 80 76 83 74 103 64 49 70 76 65 66 72 84 73 55 62 68 73 59 64 73 74 65 62 68	W

95 2005-06 Dayton Basketball



95

# •

# **YEAR-BY-YEAR RESULTS**



Jan 4	at	George Washington	*	59	73	L I	2000-01 (	16-13	, 9-7 Atlantic 10)				- 1	Jan 24		Rhode Island*		56	53	W
Jan 8		Duquesne*		74	87	L	Date		Opponent		UD	<u>Op V</u>	V/L	Jan 26		Massachusetts*		68	60	W
Jan 10		Virginia Tech*		64	76	Ĺ	Nov 17	at	Wright State		73	59	W	Jan 31		Fordham*		78	67	W
Jan 13	at	Xavier*		71	86	Ĺ	Nov 19		Toledo		58	77	Ë	Feb 2		Duquesne*		59	72	Ĺ
Jan 17	at	St. Bonaventure*		64	71	Ē		n Tinof	f Classic (San Antonio,	Texas)			-	Feb 7		George Washington*		53	80	L
Jan 22		Fordham*		66	62	w	Nov 24		Idaho State		60	50	w	Feb 9		Richmond*		61	59	W
Jan 24		George Washington*		59	73	Ë	Nov 25		Texas-El Paso		66	39	W	Feb 13		La Salle*		69	70	L
Jan 29	at	Rhode Island*		82	69	w	Nov 28		Maryland		56	53	W	Feb 15		Temple*		51	63	L
Jan 31	at	Massachusetts*		67	55	W	Dec 1	at	Minnesota		56	83	Ë	Feb 20		George Washington*		52	89	Ĺ
Feb 5		Virginia Tech*		66	68	Ë	Dec 4	uc	Saint Louis		49	52	Ĺ	Feb 23		St. Bonaventure*		71	66	W
Feb 8	ac	La Salle*		62	74	ī	Dec 8	at	Northern Illinois		52	61	Ĺ	Mar 2		Xavier*		64	72	ï
Feb 11	at	Duquesne*		71	85	Ĺ	Dec 16		Marquette		63	91	Ĺ			hip (The Ryan Center: Ki	nøston		12	-
Feb 16	CIC	Xavier*		85	82	w	Dec 18	ac	Wright State		89	34	W	Mar 6		Rhode Island	iigotoii	57	62	L
Feb 19		Saint Joseph's*		59	57	w	Dec 21	at	Arkansas		55	73	ï	IVIGI O	at	Milouc Islana		51	02	_
Feb 19		Temple*	ot	88	81	W	Dec 21	at	Toledo		83	73	W	2002 04 (2	25	1-15 Atlantic 10)				
		•		00	01	VV	Jan 2	dl	Xavier*		63 77	66	W	Date (3	25,	•		IID	On	A/ /I
Feb 24	ipions	ship (UD Arena: Dayton. St. Bonaventure	, Ulliu)	69	82	L	Jan 6		Duquesne*		64	78	L		:	<u>Opponent</u> (Colorado Springs, Colo.	`	<u>UD</u>	<u>Op</u>	VV/L
reb 24		St. Dollavelitule		69	02	L	Jan 11	at	•			80		Nov 21			1	72	71	W
1000 00 /	44.45	/ C 10 MH==#:= 10\							George Washington*		57		L W			Boise State		73		
	11-17	', 6-10 Atlantic 10)		110	0	147.01	Jan 13	-4	Fordham*		68	63		Nov 22		Texas Pan-American		57	63	L
<u>Date</u>		<u>Opponent</u>		<u>UD</u>		<u>W/L</u>	Jan 17	at	Richmond*		91	84	W	Nov 26		Northwestern		47	49	L
Nov 17		Loyola-Chicago		84	60	W	Jan 20		La Salle*		82	72	W	Nov 29		Drake		46	54	L
Nov 21		Quinnipiac		66	44	W	Jan 23		St. Bonaventure*		74	85	L	Dec 3		Toledo		65	73	L
Nov 23	at	Miami		60	64	L	Jan 28	at	Xavier*		80	68	W	Dec 6		Cincinnati		40	62	L
Nov 28	at	Cincinnati		53	71	L	Jan 31	at	Massachusetts*	ot	58	65	L	Dec 9		Wright State		70	58	W
Dec 2	at	Indiana State		54	56	L	Feb 2	at	Rhode Island*		71	60	W	Dec 13		Notre Dame		41	78	L
Dec 6		Marquette		59	68	L	Feb 8		Temple*		88	83	W			(Columbus, Ohio)				
Dec 9	at	Wright State		75	54	W	Feb 10		Saint Joseph's*		48	56	L	Dec 20		Pennsylvania		69	90	L
Dec 13		IUPUI		76	63	W	Feb 15	at	George Washington*		56	63	L	Dec 21	VS	St. John's		61	73	L
Dec 21		Princeton		44	57	L	Feb 17	at	La Salle*	ot	76	77	L	Dec 29	at	Marquette		61	73	L
Dec 23	at	Xavier*		76	66	W	Feb 22		Richmond*		87	89	L	Jan 3		Richmond*		51	66	L
Jan 4	at	Virginia Tech*		59	76	L	Feb 24		Duquesne*	ot	71	69	W	Jan 5		George Washington*		51	71	L
Jan 10		Xavier*		76	82	L	A-10 Cham	pions	hip (The Liacouras Cer	nter: Phi	ladelp	hia, Pa	.)	Jan 9	at	Duquesne*		59	75	L
Jan 15	at	Fordham*		61	48	W	Mar 1	VS	Fordham		49	66	Ĺ	Jan 11	at	Massachusetts*		68	78	L
Jan 17	at	La Salle*		66	61	W								Jan 16		Fordham*	ot	70	67	W
Jan 19		Vanderbilt		50	59	L	2001-02 (	11-17	, 8-8 Atlantic 10)					Jan 18		Saint Joseph's*		59	68	L
Jan 22		Massachusetts*		56	63	Ĺ	<u>Date</u>		<u>Opponent</u>		UD	<u>Op V</u>	N/I	Jan 23		Rhode Island*		43	48	L
Jan 24		Rhode Island*		95	57	w	Nov 16		Cincinnati		58	70	L	Jan 25		St. Bonaventure*		63	74	Ĺ
Jan 29		Duguesne*		64	62	w			adise Jam (Virgin Island	ds)	00		-	Jan 30		Xavier*		67	71	Ĺ
Jan 31		Virginia Tech*		60	68	Ë	Nov 19		St. Mary's-Calif.	10)	65	73	L	Feb 6		Temple*		55	58	Ĺ
Feb 5	at			54	67	Ĺ	Nov 20		Florida State		60	63	Ĺ	Feb 8		La Salle*		62	65	Ĺ
Feb 7	at	Duquesne*		60	61	Ĺ	Nov 28		#25 Maryland		56	53	w	Feb 13		Richmond*		44	67	Ĺ
Feb 9	aL	St. Bonaventure*		57	72	i l	Dec 1		Minnesota		56	83	Ľ	Feb 15		George Washington*		62	80	Ĺ
Feb 12		George Washington*		52	77	i l	Dec 4	at	Saint Louis		49	52	Ĺ	Feb 19	at			58	74	Ĺ
				62	71	Ĺ	Dec 4 Dec 8	ot.			52	61		Feb 22	ot.	Duquesne*		63	81	
Feb 14	-	La Salle*	-4						Northern Illinois				L			La Salle*		50		L
Feb 19		Saint Joseph's*	ot	53	62	L	Dec 16	al	Marquette		63	91	L	Feb 27		Xavier*	M. 111 -		62	L
Feb 21		Temple*		68	54	W	Dec 18		Wright State		89	34	W			hip (Alumni Memorial: F	niiade			
	nnions	ship (The Apollo: Philad	lelphia,				Dec 21		Arkansas		55	73	L	Mar 5	VS	Rhode Island		49	69	L
	-				40								W							
Feb 26	at	Temple		67		W	Dec 29		Toledo		83	53								
	at	Temple Virginia Tech	3ot	72	73	L	Jan 2		Xavier*		77	66	W	•		, 6-10 Atlantic 10)				
Feb 26 Feb 27	at vs	Virginia Tech	3ot				Jan 2 Jan 6	at	Xavier* Duquesne*		77 64	66 78	W L	Date		, <b>6-10 Atlantic 10)</b> Opponent		UD		W/L
Feb 26 Feb 27 <b>1999-00 (</b>	at vs <b>15-1</b> 5	Virginia Tech 5, 9-7 Atlantic 10)	3ot				Jan 2 Jan 6 Jan 11	at	Xavier* Duquesne* George Washington*		77 64 57	66 78 80	W L L	Date Nov 19				66	56	W
Feb 26 Feb 27	at vs <b>15-1</b> 5	Virginia Tech 5, 9-7 Atlantic 10)	3ot		73	L	Jan 2 Jan 6	at	Xavier* Duquesne*		77 64	66 78	W L	Date	at	Opponent				
Feb 26 Feb 27 <b>1999-00 (</b>	at vs <b>15-1</b> 5	Virginia Tech 5, 9-7 Atlantic 10)	3ot		73		Jan 2 Jan 6 Jan 11	at	Xavier* Duquesne* George Washington*		77 64 57	66 78 80	W L L	Date Nov 19	at	Opponent Akron		66	56	W
Feb 26 Feb 27 1999-00 ( WNIT First	at vs <b>15-1</b> 5	Virginia Tech 5, 9-7 Atlantic 10) d	3ot	72	73	L	Jan 2 Jan 6 Jan 11 Jan 13	at	Xavier* Duquesne* George Washington* Fordham*		77 64 57 68	66 78 80 63	W L L W	Date Nov 19 Nov 21	at at	Opponent Akron Chicago State		66 55	56 56	W L
Feb 26 Feb 27 1999-00 ( WNIT First Date	at vs <b>15-1</b> 5	Virginia Tech 5, 9-7 Atlantic 10) d <u>Opponent</u>	3ot	72 <u>UD</u>	73 <u>Op</u>	L <u>W/L</u>	Jan 2 Jan 6 Jan 11 Jan 13 Jan 17	at at	Xavier* Duquesne* George Washington* Fordham* Richmond*		77 64 57 68 91	66 78 80 63 84	W L L W	Date Nov 19 Nov 21 Nov 23	at at at	Opponent Akron Chicago State Cleveland State		66 55 73	56 56 62	W L W
Feb 26 Feb 27 <b>1999-00 (</b> <b>WNIT First</b> <u>Date</u> Nov 19	at vs <b>15-1</b> 5	Virginia Tech 5, 9-7 Atlantic 10) d Opponent Purdue	3ot	72 <u>UD</u> 58	73 <u>Op</u> 60	L <u>W/L</u> L	Jan 2 Jan 6 Jan 11 Jan 13 Jan 17 Jan 20	at at at	Xavier* Duquesne* George Washington* Fordham* Richmond* La Salle*		77 64 57 68 91 82	66 78 80 63 84 72	W L L W W	Date Nov 19 Nov 21 Nov 23 Nov 27	at at at at	Opponent Akron Chicago State Cleveland State Toledo		66 55 73 62	56 56 62 50	W L W
Feb 26 Feb 27 1999-00 ( WNIT First <u>Date</u> Nov 19 Nov 20 Nov 22	at vs 15-15 Roun	Virginia Tech 5, 9-7 Atlantic 10) d 0pponent Purdue Wright State Saint Louis		72 <u>UD</u> 58 69	73 <u>Op</u> 60 46	L <u>W/L</u> L W	Jan 2 Jan 6 Jan 11 Jan 13 Jan 17 Jan 20 Jan 23	at at at at	Xavier* Duquesne* George Washington* Fordham* Richmond* La Salle* St. Bonaventure*	ot	77 64 57 68 91 82 74	66 78 80 63 84 72 85	W L L W W W	Date Nov 19 Nov 21 Nov 23 Nov 27 Dec 1	at at at at	Opponent Akron Chicago State Cleveland State Toledo Cincinnati	ot	66 55 73 62 54	56 56 62 50 65	W L W W
Feb 26 Feb 27 1999-00 ( WNIT First Date Nov 19 Nov 20 Nov 22 Masry & Vi	at vs 15-15 Roun	Virginia Tech  5, 9-7 Atlantic 10) d <u>Opponent</u> Purdue Wright State Saint Louis Classic (San Diego, Calif		72 <u>UD</u> 58 69	73 <u>Op</u> 60 46	L <u>W/L</u> L W	Jan 2 Jan 6 Jan 11 Jan 13 Jan 17 Jan 20 Jan 23 Jan 28	at at at at at	Xavier* Duquesne* George Washington* Fordham* Richmond* La Salle* St. Bonaventure* Xavier*	ot	77 64 57 68 91 82 74 80	66 78 80 63 84 72 85 68	W L L W W L	Nov 19 Nov 21 Nov 23 Nov 27 Dec 1 Dec 4	at at at at	Opponent Akron Chicago State Cleveland State Toledo Cincinnati Ohio State Wright State	ot	66 55 73 62 54 75	56 56 62 50 65 42	W L W L L
Feb 26 Feb 27 1999-00 ( WNIT First Date Nov 19 Nov 20 Nov 22 Masry & Vi Nov 26	at vs 15-15 Round	Virginia Tech  5, 9-7 Atlantic 10) d  Opponent Purdue Wright State Saint Louis Plassic (San Diego, Calif Wyoming		72 <u>UD</u> 58 69 69 79	73 <u>Op</u> 60 46 83 59	L <u>W/L</u> L W L	Jan 2 Jan 6 Jan 11 Jan 13 Jan 17 Jan 20 Jan 23 Jan 28 Jan 31 Feb 2	at at at at at at	Xavier* Duquesne* George Washington* Fordham* Richmond* La Salle* St. Bonaventure* Xavier* Rhode Island*	ot	77 64 57 68 91 82 74 80 58 71	66 78 80 63 84 72 85 68 65 60	W L L W W W L W	Date Nov 19 Nov 21 Nov 23 Nov 27 Dec 1 Dec 4 Dec 7 Dec 9	at at at at	Opponent Akron Chicago State Cleveland State Toledo Cincinnati Ohio State Wright State Notre Dame	ot	66 55 73 62 54 75 65	56 56 62 50 65 42 55 65	W L W W L L
Feb 26 Feb 27 1999-00 ( WNIT First Date Nov 19 Nov 20 Nov 22 Masry & Vi Nov 26 Nov 27	at vs 15-15 Round	Virginia Tech 5, 9-7 Atlantic 10) d 0pponent Purdue Wright State Saint Louis classic (San Diego, Calif Wyoming San Diego		72 <u>UD</u> 58 69 69 79 51	73 <u>Op</u> 60 46 83 59 54	L   W/L   L   W   L   W   L	Jan 2 Jan 6 Jan 11 Jan 13 Jan 17 Jan 20 Jan 23 Jan 28 Jan 31 Feb 2 Feb 8	at at at at at at	Xavier* Duquesne* George Washington* Fordham* Richmond* La Salle* St. Bonaventure* Xavier* Massachusetts* Rhode Island* Temple*	ot	77 64 57 68 91 82 74 80 58 71 88	66 78 80 63 84 72 85 68 65 60 83	W L W W L W W W W W L W W W W W W W W W	Date Nov 19 Nov 21 Nov 23 Nov 27 Dec 1 Dec 4 Dec 7 Dec 9 Dec 18	at at at at	Opponent Alvon Chicago State Cleveland State Toledo Cincinnati Ohio State Wright State Notre Dame Detroit	ot	66 55 73 62 54 75 65 39	56 56 62 50 65 42 55	W L W W L L
Feb 26 Feb 27 1999-00 ( WNIT First Date Nov 19 Nov 20 Nov 22 Masry & Vi Nov 26 Nov 27 Dec 1	at vs  15-15 Round  titoe C at at	Virginia Tech  5, 9-7 Atlantic 10) d  Opponent Purdue Wright State Saint Louis Classic (San Diego, Calif Wyomling San Diego Cincinnati	f <u>.)</u>	72 <u>UD</u> 58 69 69 79 51 63	73 <u>Op</u> 60 46 83 59 54 50	W/L L W L W L	Jan 2 Jan 6 Jan 11 Jan 13 Jan 17 Jan 20 Jan 23 Jan 28 Jan 31 Feb 2 Feb 8 Feb 10	at at at at at at	Xavier* Duquesne* George Washington* Fordham* Richmond* La Salle* St. Bonaventure* Xavier* Massachusetts* Rhode Island* Temple* Saint Joseph's*	ot	77 64 57 68 91 82 74 80 58 71 88 48	66 78 80 63 84 72 85 68 65 60 83 56	W L W W L W W L W L L	Date Nov 19 Nov 21 Nov 23 Nov 27 Dec 1 Dec 4 Dec 7 Dec 9 Dec 18 Florida Interr	at at at at	Opponent Akron Chicago State Cleveland State Toledo Cincinnati Ohio State Wright State Notre Dame Detroit nal Sun & Fun Classic	ot	66 55 73 62 54 75 65 39 87	56 56 62 50 65 42 55 65 55	W L W L L W
Feb 26 Feb 27 1999-00 ( WNIT First Date Nov 19 Nov 20 Nov 22 Masry & Vi Nov 26 Nov 27 Dec 1 Dec 4	at vs  15-15 Round  titoe C at at	Virginia Tech  5, 9-7 Atlantic 10) d  Opponent Purdue Wright State Saint Louis classic (San Diego, Calif Wyoming San Diego Cincinnati Marquette		72 <u>UD</u> 58 69 69 79 51 63 60	73 <u>Op</u> 60 46 83 59 54 50 67	W/L L W L W L	Jan 2 Jan 6 Jan 11 Jan 13 Jan 17 Jan 20 Jan 23 Jan 28 Jan 31 Feb 2 Feb 8 Feb 10 Feb 15	at at at at at at at	Xavier* Duquesne* George Washington* Fordham* Richmond* La Salle* St. Bonaventure* Xavier* Massachusetts* Rhode Island* Temple* Saint Joseph's* George Washington*		77 64 57 68 91 82 74 80 58 71 88 48	66 78 80 63 84 72 85 68 65 60 83 56 63	W L W W L W W L L L	Date Nov 19 Nov 21 Nov 23 Nov 27 Dec 1 Dec 4 Dec 7 Dec 9 Dec 18 Florida Interr Dec 28	at at at at at	Opponent Akron Chicago State Cleveland State Toledo Cincinnati Ohio State Wright State Notre Dame Detroit nal Sun & Fun Classic Brown	ot	66 55 73 62 54 75 65 39 87	56 56 62 50 65 42 55 65 55	W L W W L W W
Feb 26 Feb 27 1999-00 ( WNIT First Date Nov 19 Nov 20 Nov 22 Masry & Vi Nov 26 Nov 27 Dec 1 Dec 4 Dec 7	at vs 15-15 Round	Virginia Tech 5, 9-7 Atlantic 10) d Opponent Purdue Wright State Saint Louis Classic (San Diego, Calif Wyoming San Diego Cincinnati Marquette Miami	f <u>.)</u>	72 <u>UD</u> 58 69 69 79 51 63 60 76	73 <u>Op</u> 60 46 83 59 54 50 67 46	W/L L W L W L W	Jan 2 Jan 6 Jan 11 Jan 13 Jan 17 Jan 20 Jan 23 Jan 28 Jan 31 Feb 2 Feb 8 Feb 10 Feb 15 Feb 17	at at at at at at at	Xavier* Duquesne* George Washington* Fordham* Richmond* La Salle* St. Bonaventure* Xavier* Massachusetts* Rhode Island* Temple* Saint Joseph's* George Washington* La Salle*	ot	77 64 57 68 91 82 74 80 58 71 88 48 56 76	66 78 80 63 84 72 85 68 65 60 83 56 63 77	W L W W L W U L L L L L	Date Nov 19 Nov 21 Nov 23 Nov 27 Dec 1 Dec 4 Dec 7 Dec 9 Dec 18 Florida Interr Dec 28 Dec 29	at	Opponent Akron Chicago State Cleveland State Toledo Cincinnati Ohio State Wright State Notre Dame Detroit anal Sun & Fun Classic Brown Florida International	ot	66 55 73 62 54 75 65 39 87	56 56 62 50 65 42 55 65 55 51 68	W L W L L W L W
Feb 26 Feb 27  1999-00 ( WNIT First  Date Nov 19 Nov 20 Mov 22 Masry & Vi Nov 26 Nov 27 Dec 1 Dec 4 Dec 7 Dec 17	at vs 15-15 Round	Virginia Tech  5, 9-7 Atlantic 10) d  Opponent Purdue Wright State Saint Louis Classic (San Diego, Calif Wyoming San Diego Cincinnati Marquette Miami Michigan State	f <u>.)</u>	72 <u>UD</u> 58 69 69 79 51 63 60 76 68	73 <u>Op</u> 60 46 83 59 54 50 67 46 83	W/L L W L W L W L W	Jan 2 Jan 6 Jan 11 Jan 13 Jan 17 Jan 20 Jan 23 Jan 28 Jan 31 Feb 2 Feb 8 Feb 10 Feb 15 Feb 17 Feb 22	at at at at at at at	Xavier* Duquesne* George Washington* Fordham* Richmond* La Salle* St. Bonaventure* Xavier* Massachusetts* Rhode Island* Temple* Saint Joseph's* George Washington* La Salle*	ot	77 64 57 68 91 82 74 80 58 71 88 48 56 76 87	66 78 80 63 84 72 85 68 65 60 83 56 63 77 89	W L W W L W L L L L L L	Date Nov 19 Nov 21 Nov 23 Nov 27 Dec 1 Dec 4 Dec 7 Dec 9 Dec 18 Florida Interr Dec 28 Dec 29 Jan 3	at at at at at at at at at	Opponent Alxon Chicago State Cleveland State Toledo Cincinnati Ohio State Wright State Notre Dame Detroit nal Sun & Fun Classic Brown Florida International Xavier*	ot	66 55 73 62 54 75 65 39 87 63 44 51	56 56 62 50 65 42 55 65 55 55	W L W L W L L W L L
Feb 26 Feb 27  1999-00 ( WNIT First  Date Nov 19 Nov 20 Nov 22 Masry & Vi Nov 26 Nov 27 Dec 1 Dec 4 Dec 7 Dec 17 Dec 21	at vs  15-15 Roun  titoe C at at at at at	Virginia Tech  5, 9-7 Atlantic 10) d  Opponent Purdue Wright State Saint Louis Classic (San Diego, Calif Wyoming San Diego Cincinnati Marquette Miami Michigan State Xavier*	f <u>.)</u>	72 <u>UD</u> 58 69 69 79 51 63 60 76 68 78	73 <u>Op</u> 60 46 83 59 54 50 67 46 83 77	W/L W L W L W L W	Jan 2 Jan 6 Jan 11 Jan 13 Jan 17 Jan 20 Jan 23 Jan 28 Jan 31 Feb 2 Feb 8 Feb 10 Feb 15 Feb 17 Feb 22 Feb 24	at at at at at at at	Xavier* Duquesne* George Washington* Fordham* Richmond* La Salle* St. Bonaventure* Xavier* Massachusetts* Rhode Island* Temple* Saint Joseph's* George Washington* La Salle* Richmond Duquesne	ot ot	77 64 57 68 91 82 74 80 58 71 88 48 56 76 87 71	66 78 80 63 84 72 85 68 65 60 83 56 63 77 89 69	W L W W L W L L L L W	Date Nov 19 Nov 21 Nov 23 Nov 27 Dec 1 Dec 4 Dec 7 Dec 9 Dec 18 Florida Interr Dec 28 Dec 29 Jan 3 Jan 7	at a	Opponent Akron Chicago State Cleveland State Toledo Cincinnati Ohio State Wright State Notre Dame Detroit nal Sun & Fun Classic Brown Florida International Xavier* Richmond*	ot	66 55 73 62 54 75 65 39 87 63 44 51 57	56 56 56 50 65 42 55 65 55 51 68 64 65	W L W L W L L L L
Feb 26 Feb 27  1999-00 ( WNIT First Date Nov 19 Nov 20 Nov 22 Masry & Vi Nov 26 Nov 27 Dec 1 Dec 4 Dec 7 Dec 17 Dec 21 Dec 30	at vs  15-15 Round  titice C at at at at at at at	Virginia Tech  5, 9-7 Atlantic 10) d  Opponent Purdue Wright State Saint Louis Classic (San Diego, Calif Wyoming San Diego Cincinnati Marquette Miami Michigan State Xavier* Vanderbilt	f <u>.)</u>	72 <u>UD</u> 58 69 69 79 51 63 60 76 68 78 46	73 <u>Op</u> 60 46 83 59 54 50 67 46 83 77 86	W/L W L W L W L W L	Jan 2 Jan 6 Jan 11 Jan 13 Jan 17 Jan 20 Jan 23 Jan 28 Jan 31 Feb 2 Feb 8 Feb 10 Feb 15 Feb 17 Feb 22 Feb 24 A-10 Cham	at at at at at at at	Xavier* Duquesne* George Washington* Fordham* Richmond* La Salle* St. Bonaventure* Xavier* Massachusetts* Rhode Island* Temple* Saint Joseph's* George Washington* La Salle* Richmond Duquesne hip (The Liacouras Cer	ot ot	77 64 57 68 91 82 74 80 58 71 88 48 56 76 87 71 ladelp	66 78 80 63 84 72 85 68 65 60 83 56 63 77 89 69 <b>hia, Pa</b>	W L W W L W W L L L L W W L L L L L W W L L L L L W W L L L L L W W L L L L L W W L L L L W W L L L L L W W L L L L L W W L L L L W W L L L L W W L L L L W W L L L L W W L L L L W W L L L L W W L L L L L W W L L L L W W L L L L W W L L L L L W W L L L L W W L L L L L W W L L L L L W W L L L L L W W L L L L L W W L L L L W W L L L L L W W L L L L L W W L L L L L W W L L L L L W W M L L L L	Date Nov 19 Nov 21 Nov 23 Nov 27 Dec 1 Dec 4 Dec 7 Dec 9 Dec 18 Florida Interr Dec 28 Dec 29 Jan 3 Jan 7 Jan 9	at a	Opponent Akron Chicago State Cleveland State Toledo Cincinnati Ohio State Wright State Notre Dame Detroit nal Sun & Fun Classic Brown Florida International Xavier* Richmond* Saint Joseph's*	ot	66 55 73 62 54 75 65 39 87 63 44 51 57 78	56 56 56 50 65 42 55 65 55 51 68 64 65 70	W L W L W L L W
Feb 26 Feb 27  1999-00 ( WNIT First  Date Nov 19 Nov 20 Nov 22  Masry & Vi Nov 26 Nov 27 Dec 1 Dec 4 Dec 7 Dec 17 Dec 21 Dec 30 Jan 2	at vs  15-15 Round  titice C at at at at at at at	Virginia Tech  5, 9-7 Atlantic 10) d  Opponent Purdue Wright State Saint Louis classic (San Diego, Calif Wyoming San Diego Cincinnati Marquette Miami Michigan State Xavier* Vanderbilt Loyola-Chicago	f <u>.)</u>	72 <u>UD</u> 58 69 69 79 51 63 60 76 68 78 46 84	73 <u>Qp</u> 60 46 83 59 54 50 67 46 83 77 86 74	W/L L W L W L W L W L	Jan 2 Jan 6 Jan 11 Jan 13 Jan 17 Jan 20 Jan 23 Jan 28 Jan 31 Feb 2 Feb 8 Feb 10 Feb 15 Feb 17 Feb 22 Feb 24	at at at at at at at	Xavier* Duquesne* George Washington* Fordham* Richmond* La Salle* St. Bonaventure* Xavier* Massachusetts* Rhode Island* Temple* Saint Joseph's* George Washington* La Salle* Richmond Duquesne	ot ot	77 64 57 68 91 82 74 80 58 71 88 48 56 76 87 71	66 78 80 63 84 72 85 68 65 60 83 56 63 77 89 69	W L W W L W L L L L W	Date Nov 19 Nov 21 Nov 23 Nov 27 Dec 1 Dec 4 Dec 7 Dec 9 Dec 18 Florida Interr Dec 28 Dec 29 Jan 3 Jan 7 Jan 9 Jan 14	at	Opponent Akron Chicago State Cleveland State Toledo Cincinnati Ohio State Wright State Notre Dame Detroit nal Sun & Fun Classic Brown Florida International Xavier* Richmond* Saint Joseph's* George Washington*	ot	66 55 73 62 54 75 65 39 87 63 44 51 57 78 41	56 56 56 62 50 65 42 55 65 55 55 51 68 64 65 70 69	W L W L W L L W L
Feb 26 Feb 27  1999-00 ( WNIT First  Date Nov 19 Nov 20 Masry & Vi Nov 26 Nov 27 Dec 1 Dec 4 Dec 7 Dec 17 Dec 21 Dec 30 Jan 2 Jan 7	at vs  15-15 Round  titice C at at at at at at at	Virginia Tech  5, 9-7 Atlantic 10) d  Opponent Purdue Wright State Saint Louis Plassic (San Diego, Calif Wyoming San Diego Cincinnati Marquette Miami Michigan State Xavier* Vanderbilt Loyola-Chicago Saint Joseph's*	f <u>.)</u>	72 <u>UD</u> 58 69 69 51 63 60 76 68 78 46 84 60	73 <u>Op</u> 60 46 83 59 54 50 67 46 83 77 86 74 62	W/L W L W L W L W L W	Jan 2 Jan 6 Jan 11 Jan 13 Jan 17 Jan 20 Jan 23 Jan 28 Jan 31 Feb 2 Feb 8 Feb 10 Feb 15 Feb 17 Feb 22 Feb 24 A-10 Cham Mar 1	at vs	Xavier* Duquesne* George Washington* Fordham* Richmond* La Salle* St. Bonaventure* Xavier* Rhode Island* Temple* Saint Joseph's* George Washington* La Salle* Richmond Duquesne hip (The Liacouras Cer Fordham	ot ot	77 64 57 68 91 82 74 80 58 71 88 48 56 76 87 71 ladelp	66 78 80 63 84 72 85 68 65 60 83 56 63 77 89 69 <b>hia, Pa</b>	W L W W L W W L L L L W W L L L L L W W L L L L L W W L L L L L W W L L L L L W W L L L L W W L L L L L W W L L L L L W W L L L L W W L L L L W W L L L L W W L L L L W W L L L L W W L L L L W W L L L L L W W L L L L W W L L L L W W L L L L L W W L L L L W W L L L L L W W L L L L L W W L L L L L W W L L L L L W W L L L L W W L L L L L W W L L L L L W W L L L L L W W L L L L L W W M L L L L	Date Nov 19 Nov 21 Nov 23 Nov 27 Dec 1 Dec 4 Dec 7 Dec 9 Dec 18 Florida Interr Dec 28 Dec 29 Jan 3 Jan 7 Jan 9 Jan 14 Jan 16	at	Opponent Alxon Chicago State Cleveland State Toledo Cincinnati Ohio State Wright State Notre Dame Detroit nal Sun & Fun Classic Brown Florida International Xavier* Richmond* Saint Joseph's* George Washington* Rhode Island*	ot	66 55 73 62 54 75 65 39 87 63 44 51 57 78 41 66	56 56 56 50 65 42 55 65 55 51 68 64 65 70 69 61	W L W L W L W L W W
Feb 26 Feb 27  1999-00 ( WNIT First  Date Nov 19 Nov 20 Mov 22 Masry & Vi Nov 26 Nov 27 Dec 1 Dec 4 Dec 7 Dec 17 Dec 21 Dec 21 Dec 30 Jan 2 Jan 7 Jan 9	at vs  15-15 Round  titoe C at at at at at at at at	Virginia Tech  5, 9-7 Atlantic 10) d  Opponent Purdue Wright State Saint Louis Classic (San Diego, Calif Wyoming San Diego Cincinnati Marquette Miami Michigan State Xavier* Vanderbilt Loyola-Chicago Saint Joseph's* Temple*	f <u>.)</u>	72 58 69 69 79 51 63 60 76 68 78 46 84 60 85	73 <u>Op</u> 60 46 83 59 54 50 67 46 83 77 86 74 62 46	W/L W L W L W L W L W L W L W L	Jan 2 Jan 6 Jan 11 Jan 13 Jan 17 Jan 20 Jan 23 Jan 28 Jan 31 Feb 2 Feb 8 Feb 10 Feb 15 Feb 17 Feb 22 Feb 24 A-10 Cham Mar 1	at vs	Xavier* Duquesne* George Washington* Fordham* Richmond* La Salle* St. Bonaventure* Xavier* Massachusetts* Rhode Island* Temple* Saint Joseph's* George Washington* La Salle* Richmond Duquesne hip (The Liacouras Cer Fordham , 7-9 Atlantic 10)	ot ot	77 64 57 68 91 82 74 80 58 71 88 48 56 76 87 71 1dadelp	66 78 80 63 84 72 85 68 65 60 83 56 63 77 89 69 <b>hia, Pa</b>	W L L W W L L L L L L L L L L L L L L L	Date Nov 19 Nov 21 Nov 23 Nov 27 Dec 1 Dec 4 Dec 7 Dec 9 Dec 18 Florida Interr Dec 28 Dec 29 Jan 3 Jan 7 Jan 9 Jan 14 Jan 16 Jan 21	at a	Opponent Alvon Chicago State Cleveland State Toledo Cincinnati Ohio State Wright State Notre Dame Detroit nal Sun & Fun Classic Brown Florida International Xavier* Richmond* Saint Joseph's* George Washington* Rhode Island* La Salle*	ot	66 55 73 62 54 75 65 39 87 63 44 51 57 78 41 66 61	56 56 62 50 65 42 55 65 55 51 68 64 65 70 69 61 67	W L W W L L W L W L W L L W L W L L W L W L W L W L W L W L W L W L W L W L W W L W W L W W L W W L W W W L W
Feb 26 Feb 27  1999-00 ( WNIT First Date Nov 19 Nov 20 Nov 22 Masry & Vi Nov 26 Nov 27 Dec 1 Dec 4 Dec 7 Dec 17 Dec 21 Dec 30 Jan 2 Jan 7 Jan 9 Jan 14	at vs  15-15 Round  titoe C at	Virginia Tech  5, 9-7 Atlantic 10) d  Opponent Purdue Wright State Saint Louis Classic (San Diego, Calif Wyoming San Diego Cincinnati Marquette Miami Michigan State Xavier* Vanderbilt Loyola-Chicago Saint Joseph's* Temple* Rhode Island*	f <u>.)</u>	72 <u>UD</u> 58 69 69 79 51 63 60 76 68 78 46 84 60 85 89	73 <u>Qp</u> 60 46 83 59 54 50 67 46 83 77 86 74 62 46 65	W/L W L W L W L W L W L W L W	Jan 2 Jan 6 Jan 11 Jan 13 Jan 17 Jan 20 Jan 23 Jan 28 Jan 31 Feb 2 Feb 8 Feb 10 Feb 15 Feb 17 Feb 22 Feb 24 A-10 Cham Mar 1  2002-03 (Same Same Same Same Same Same Same Same	at a	Xavier* Duquesne* George Washington* Fordham* Richmond* La Salle* St. Bonaventure* Xavier* Massachusetts* Rhode Island* Temple* Saint Joseph's* George Washington* La Salle* Richmond Duquesne hip (The Liacouras Cer Fordham , 7-9 Atlantic 10) Opponent	ot ot	77 64 57 68 91 82 74 80 58 71 88 76 66 77 71 49	66 78 80 63 84 72 85 68 65 60 83 56 63 77 89 99 90 90	W L W W L L L W W L L L W W L L L L W W L L L L W W L L L L W W L L L L W W L L L L W W L L L L W W L L L L W W L L L L W W L L L W W M L L L L	Date Nov 19 Nov 21 Nov 23 Nov 27 Dec 1 Dec 4 Dec 7 Dec 9 Dec 18 Florida Interr Dec 28 Dec 29 Jan 7 Jan 9 Jan 14 Jan 16 Jan 21 Jan 23	at a	Opponent Akron Chicago State Cleveland State Toledo Cincinnati Ohio State Wright State Notre Dame Detroit nal Sun & Fun Classic Brown Florida International Xavier* Richmond* Saint Joseph's* George Washington* Rhode Island* La Salle* La Salle* Fordham*	ot	66 55 73 62 54 75 65 39 87 63 44 51 57 78 41 66 61 63	56 56 62 50 65 42 55 65 55 55 51 68 64 65 70 69 61 67 50	W L W W L L W L L W L W L W W L W W L W W W L W
Feb 26 Feb 27  1999-00 ( WNIT First Date Nov 19 Nov 20 Nov 22 Masry & Vi Nov 26 Nov 27 Dec 1 Dec 4 Dec 7 Dec 17 Dec 21 Dec 30 Jan 2 Jan 7 Jan 9 Jan 14 Jan 16	at vs  15-15 Round  titoe C at	Virginia Tech  5, 9-7 Atlantic 10) d  Opponent Purdue Wright State Saint Louis Classic (San Diego, Calif Wyoming San Diego Cincinnati Marquette Miami Michigan State Xavier* Vanderbilt Loyola-Chicago Saint Joseph's* Temple* Rhode Island* Massachusetts*	f <u>.)</u>	72 <u>UD</u> 58 69 69 79 51 63 60 76 68 78 46 84 60 85 89 65	73 <u>Op</u> 60 46 83 59 54 50 67 46 83 77 86 74 62 46 65 71	W/L W L W L W L W L W L W L W L	Jan 2 Jan 6 Jan 11 Jan 13 Jan 17 Jan 20 Jan 23 Jan 28 Jan 31 Feb 2 Feb 8 Feb 10 Feb 15 Feb 17 Feb 22 Feb 24 A-10 Cham Mar 1  2002-03 (1) Date Nov 22	at a	Xavier* Duquesne* George Washington* Fordham* Richmond* La Salle* St. Bonaventure* Xavier* Massachusetts* Rhode Island* Temple* Saint Joseph's* George Washington* La Salle* Richmond Duquesne hip (The Liacouras Cer Fordham , 7-9 Atlantic 10) Opponent Saint Louis	ot ot	77 64 57 68 91 82 74 80 58 71 88 48 56 76 87 71 <b>Isladelp</b>	66 78 80 63 84 72 85 68 65 60 83 56 63 77 89 69 69 69	W L W W L W W L L L L L L L L L L L L L	Date Nov 19 Nov 21 Nov 23 Nov 27 Dec 1 Dec 4 Dec 7 Dec 9 Dec 18 Florida Interr Dec 28 Dec 29 Jan 3 Jan 7 Jan 9 Jan 14 Jan 16 Jan 21 Jan 23 Jan 27	at a	Opponent Akron Chicago State Cleveland State Toledo Cincinnati Ohio State Wright State Notre Dame Detroit nal Sun & Fun Classic Brown Florida International Xavier* Richmond* Saint Joseph's* George Washington* Rhode Island* La Salle* Fordham* Xavier*	ot	66 55 73 62 54 75 65 39 87 63 44 51 57 78 41 66 61 63 54	56 56 62 50 65 42 55 65 55 51 68 64 65 70 69 61 67 50 73	W L W W L L W L W L W L W L W L W L W L
Feb 26 Feb 27  1999-00 ( WNIT First  Date Nov 19 Nov 20 Nov 22  Masry & Vi Nov 26 Nov 27 Dec 1 Dec 4 Dec 7 Dec 17 Dec 21 Dec 21 Dec 30 Jan 2 Jan 7 Jan 9 Jan 14 Jan 16 Jan 20	at vs  15-15 Round  titoe C at	Virginia Tech  5, 9-7 Atlantic 10) d  Opponent Purdue Wright State Saint Louis Plassic (San Diego, Calif Wyoming San Diego Cincinnati Marquette Miami Michigan State Xavier* Vanderbilt Loyola-Chicago Saint Joseph's* Temple * Rhode Island* Massachusetts* George Washington*	f <u>.)</u>	72 58 69 69 79 51 63 60 76 68 78 46 84 60 85 89 65 66	73 <u>Op</u> 60 46 83 59 54 50 67 46 83 77 86 74 62 46 65 71 82	W/L W L W L W L W L W L W	Jan 2 Jan 6 Jan 11 Jan 13 Jan 17 Jan 20 Jan 23 Jan 28 Jan 31 Feb 2 Feb 8 Feb 10 Feb 15 Feb 17 Feb 22 Feb 24 A-10 Cham Mar 1  2002-03 (: Date Nov 22 Nov 24	at a	Xavier* Duquesne* George Washington* Fordham* Richmond* La Salle* St. Bonaventure* Xavier* Massachusetts* Rhode Island* Temple* Saint Joseph's* George Washington* La Salle* Richmond Duquesne hip (The Liacouras Cer Fordham , 7-9 Atlantic 10) Opponent Saint Louis Marquette	ot ot	77 64 57 68 91 82 74 80 558 71 88 48 56 76 87 71 49	66 78 80 63 84 72 85 68 65 60 83 56 63 77 89 69 <b>hia, Pa</b>	W L L W W L W L L L L W W L L W W L W W L W W L L W W W L L L W	Date Nov 19 Nov 21 Nov 23 Nov 27 Dec 1 Dec 4 Dec 7 Dec 9 Dec 18 Florida Interr Dec 28 Dec 29 Jan 3 Jan 7 Jan 9 Jan 14 Jan 16 Jan 21 Jan 23 Jan 27 Jan 30	at a	Opponent Alxon Chicago State Cleveland State Toledo Cincinnati Ohio State Wright State Notre Dame Detroit and Sun & Fun Classic Brown Florida International Xavier* Richmond* Saint Joseph's* George Washington* Rhode Island* La Salle* Fordham* Xavier* Duquesne*	ot	66 55 73 62 54 75 65 39 87 63 44 51 57 78 41 66 61 63 54 55	56 56 62 50 65 42 55 65 55 55 51 68 64 65 70 69 61 67 73 54	W L W W L L W L W L L W L L W L W L W L
Feb 26 Feb 27  1999-00 ( WNIT First  Date Nov 19 Nov 20 Masry & Vi Nov 26 Nov 27 Dec 1 Dec 1 Dec 21 Dec 21 Dec 21 Jan 7 Jan 9 Jan 14 Jan 16 Jan 20 Jan 22 Jan 7 Jan 20 Jan 22	at vs  15-15 Round  at a	Virginia Tech  5, 9-7 Atlantic 10) d  Opponent Purdue Wright State Saint Louis Pussic (San Diego, Calif Wyoming San Diego Cincinnati Marquette Miami Michigan State Xavier* Vanderbilt Loyola-Chicago Saint Joseph's* Temple* Rhode Island* Massachusetts* George Washington* La Salle*	f <u>.)</u>	72 58 69 69 79 51 63 60 76 68 84 60 85 89 65 66 68 88	73 Qp 60 46 83 59 54 50 67 46 83 77 86 74 62 46 65 71 82 58	L W/L W L W L W L W L W L W	Jan 2 Jan 6 Jan 11 Jan 13 Jan 17 Jan 20 Jan 23 Jan 28 Jan 31 Feb 2 Feb 8 Feb 10 Feb 15 Feb 17 Feb 22 Feb 24 A-10 Cham Mar 1  2002-03 (1) Date Nov 22 Nov 24 Nov 27	at a	Xavier* Duquesne* George Washington* Fordham* Richmond* La Salle* St. Bonaventure* Xavier* Rhode Island* Temple* Saint Joseph's* George Washington* La Salle* Richmond Duquesne hip (The Liacouras Cer Fordham , 7-9 Atlantic 10) Opponent Saint Louis Marquette Cincinnati	ot ot <b>nter: Phi</b>	77 64 57 68 91 82 74 80 58 71 88 48 56 76 87 71 <b>Isladelp</b>	66 78 80 63 84 72 85 68 65 60 83 56 63 77 89 69 69 69	W L W W L W W L L L L L L L L L L L L L	Date Nov 19 Nov 21 Nov 23 Nov 27 Dec 1 Dec 4 Dec 7 Dec 9 Dec 18 Florida Interr Dec 28 Dec 29 Jan 3 Jan 7 Jan 9 Jan 14 Jan 16 Jan 21 Jan 23 Jan 27 Jan 30 Feb 6	at a	Opponent Alvon Chicago State Cleveland State Toledo Cincinnati Ohio State Wright State Notre Dame Detroit nal Sun & Fun Classic Brown Florida International Xavier* Richmond* Saint Joseph's* Reorge Washington* Rhode Island* La Salle* Fordham* Xavier* Duquesne* George Washington*	ot	66 55 73 62 54 75 65 39 87 63 44 51 57 78 41 66 61 63 54 55 59	56 56 62 50 65 42 55 65 55 51 68 64 67 69 61 67 50 73 54 71	W L W U L W L W L W L W L W L W L W L W
Feb 26 Feb 27  1999-00 ( WNIT First Date Nov 19 Nov 20 Nov 22 Masry & Vi Nov 26 Nov 27 Dec 1 Dec 4 Dec 7 Dec 17 Dec 21 Dec 30 Jan 2 Jan 7 Jan 9 Jan 14 Jan 16 Jan 20 Jan 22 Jan 28	at vs  15-15 Round  titioe C at	Virginia Tech  5, 9-7 Atlantic 10) d  d Opponent Purdue Wright State Saint Louis Classic (San Diego, Calif Wyoming San Diego Cincinnati Marquette Miami Michigan State Xavier* Vanderbilt Loyola-Chicago Saint Joseph's* Temple* Rhode Island* Massachusetts* George Washington* La Salle* Virginia Tech*	f <u>.)</u>	72 <u>UD</u> 58 69 69 79 51 63 60 76 68 78 46 85 89 65 66 68 85 69 69 69	73 Qp 60 46 83 59 54 50 67 46 62 46 65 71 82 58 65	W/L W L W L W L W L W L W L W	Jan 2 Jan 6 Jan 11 Jan 13 Jan 17 Jan 20 Jan 23 Jan 28 Jan 31 Feb 2 Feb 8 Feb 10 Feb 15 Feb 17 Feb 22 Feb 24 A-10 Cham Mar 1  2002-03 (: Date Nov 22 Nov 24 Nov 27 John Ascua	at a	Xavier* Duquesne* George Washington* Fordham* Richmond* La Salle* St. Bonaventure* Xavier* Massachusetts* Rhode Island* Temple* Saint Joseph's* George Washington* La Salle* Richmond Duquesne hip (The Liacouras Cer Fordham , 7-9 Atlantic 10) Opponent Saint Louis Marquette Cincinnati ugget Classic (Reno, N	ot ot <b>nter: Phi</b>	77 64 57 68 91 82 74 80 58 71 88 48 56 76 87 71 1adelp 49	66 78 80 63 84 72 85 66 65 66 83 56 67 77 89 69 69 74 62 73	W L L W W L L L L W W L L L L W W L L L L W W L L L L L W W L L L L W W L L L L W W L L L L W W L L L L W W L L L L W W L L L W W L L L W W L L L W W L L W W L L W W L L W W L L W W L L W W L L W W L L W W L L W W L L W W L L W W L W W L W	Date Nov 19 Nov 21 Nov 23 Nov 27 Dec 1 Dec 4 Dec 7 Dec 9 Dec 18 Florida Interr Dec 28 Dec 29 Jan 3 Jan 7 Jan 9 Jan 14 Jan 16 Jan 21 Jan 23 Jan 27 Jan 3 Jan 27 Jan 3 Jen 27 Jen 30 Feb 6 Feb 11	at a	Opponent Alvon Chicago State Cleveland State Toledo Cincinnati Ohio State Wright State Notre Dame Detroit nal Sun & Fun Classic Brown Florida International Xavier* Richmond* Saint Joseph's* George Washington* Rhode Island* La Salle* Fordham* Xavier* Duquesne* George Washington* Massachusetts*	ot	66 55 73 62 54 75 65 39 87 63 44 51 57 78 41 66 61 63 55 55 59 30	56 56 62 50 65 42 55 65 55 51 68 64 65 70 69 61 67 53 54 71 52	W L W W L L W L W L W L W L L W L L W L L W L W L L W L W L L W L W L L W L W L L W L W L L W L W L W L L W L W L L W L W L L W L W L L W L W L W L L W W L W L W W L W L W W W L W W L W W W L W W W L W
Feb 26 Feb 27  1999-00 ( WNIT First Date Nov 19 Nov 20 Nov 22 Masry & Vi Nov 26 Nov 27 Dec 1 Dec 4 Dec 7 Dec 17 Dec 21 Dec 30 Jan 2 Jan 7 Jan 9 Jan 14 Jan 16 Jan 20 Jan 22 Jan 22 Jan 28 Jan 30	at vs  15-15 Round  at a	Virginia Tech  5, 9-7 Atlantic 10) d  Opponent Purdue Wright State Saint Louis Classic (San Diego, Calif Wyoming San Diego Cincinnati Marquette Miami Michigan State Xavier* Vanderbilt Loyola-Chicago Saint Joseph's* Temple* Rhode Island* Massachusetts* George Washington* La Salle* Virginia Tech* Duquesne*	f <u>.)</u>	72 58 69 69 79 51 63 60 68 78 46 85 89 65 66 88 89 65 66 86 87 88 89 69 65 65 65 65 65 65 65 65 65 65	73 <u>Qp</u> 60 46 83 59 54 50 67 46 83 77 86 65 71 82 58 65 66	W/L W L W L W L W L W L W L	Jan 2 Jan 6 Jan 11 Jan 13 Jan 17 Jan 20 Jan 23 Jan 28 Jan 31 Feb 2 Feb 8 Feb 10 Feb 15 Feb 17 Feb 22 Feb 24 A-10 Cham Mar 1  2002-03 (: Date Nov 22 Nov 24 Nov 27 John Ascua Nov 30	at a	Xavier* Duquesne* George Washington* Fordham* Richmond* La Salle* St. Bonaventure* Xavier* Massachusetts* Rhode Island* Temple* Saint Joseph's* George Washington* La Salle* Richmond Duquesne hip (The Liacouras Cer Fordham , 7-9 Atlantic 10) Opponent Saint Louis Marquette Cincinnati ugget Classic (Reno, N Eastern Michigan	ot ot <b>nter: Phi</b>	77 64 57 68 91 82 74 80 58 71 88 48 56 76 87 71 <b>Isladelp</b> 49	66 78 80 63 84 72 85 68 65 66 63 83 56 63 77 89 69 <b>hia, Pa</b> 62 73	W L L W W L L L W W L L L W W L L L W W L L L W W L L L L W W L L L W W L L L W W L W W L W W W L W	Date Nov 19 Nov 21 Nov 23 Nov 27 Dec 1 Dec 4 Dec 7 Dec 9 Dec 18 Florida Interr Dec 28 Dec 29 Jan 3 Jan 7 Jan 9 Jan 14 Jan 16 Jan 21 Jan 23 Jan 27 Jan 30 Feb 6 Feb 11 Feb 13	at	Opponent Akron Chicago State Cleveland State Toledo Cincinnati Ohio State Wright State Notre Dame Detroit nal Sun & Fun Classic Brown Florida International Xavier* Richmond* Saint Joseph's* George Washington* Rhode Island* La Salle* Fordham* Xavier* Duquesne* George Washington* Massachusetts* La Salle	ot	66 55 73 62 54 75 65 39 87 63 44 51 57 78 41 66 61 63 54 55 59 30 75	56 56 62 50 65 42 55 55 55 51 68 64 65 70 69 61 67 73 54 71 52 65	W L W W L L W L W L W L W L W W L W W L W W L W W L W W L W W L W W L W W L W W L W
Feb 26 Feb 27  1999-00 ( WNIT First  Date Nov 19 Nov 20 Nov 22 Masry & Vi Nov 26 Nov 27 Dec 1 Dec 4 Dec 7 Dec 17 Dec 21 Dec 30 Jan 2 Jan 7 Jan 9 Jan 14 Jan 16 Jan 20 Jan 22 Jan 28 Jan 30 Feb 3	at vs  15-15 Round  titioe C at	Virginia Tech  5, 9-7 Atlantic 10) d  d Opponent Purdue Wright State Saint Louis Classic (San Diego, Calif Wyoming San Diego Cincinnati Marquette Miami Michigan State Xavier* Vanderbilt Loyola-Chicago Saint Joseph's* Temple* Rhode Island* Massachusetts* George Washington* La Salle* Virginia Tech*	f <u>.)</u>	72 58 69 79 51 63 60 76 68 78 46 85 89 65 66 88 69 65 64	73 Qp 60 46 83 59 54 50 67 46 83 77 86 65 71 82 58 65 66 66 68 68 68 68 68 68 68 68	W/L W L W L W L W L W L W L W L W	Jan 2 Jan 6 Jan 11 Jan 13 Jan 17 Jan 20 Jan 23 Jan 28 Jan 31 Feb 2 Feb 8 Feb 10 Feb 15 Feb 17 Feb 22 Feb 24 A-10 Cham Mar 1  2002-03 (: Date Nov 22 Nov 24 Nov 27 John Ascua	at vs  14-14 at yvs vs	Xavier* Duquesne* George Washington* Fordham* Richmond* La Salle* St. Bonaventure* Xavier* Massachusetts* Rhode Island* Temple* Saint Joseph's* George Washington* La Salle* Richmond Duquesne hip (The Liacouras Cer Fordham  7.7-9 Atlantic 10) Opponent Saint Louis Marquette Cincinnati ugget Classic (Reno, N Eastern Washington Eastern Washington	ot ot <b>nter: Phi</b>	77 64 57 68 91 82 74 80 58 71 88 48 56 76 87 71 <b>!adelp</b> 49	66 78 80 63 84 72 85 66 65 60 83 56 63 77 89 69 99 hia, Pa	W L L W W L L L L W W L L L L L W W L L L L W W L L L L W W L W	Date Nov 19 Nov 21 Nov 23 Nov 27 Dec 1 Dec 4 Dec 7 Dec 9 Dec 18 Florida Interr Dec 28 Dec 29 Jan 3 Jan 7 Jan 9 Jan 14 Jan 16 Jan 21 Jan 23 Jan 27 Jan 30 Feb 6 Feb 11 Feb 13 Feb 18	at a	Opponent Alxon Chicago State Cleveland State Toledo Cincinnati Ohio State Wright State Notre Dame Detroit and Sun & Fun Classic Brown Florida International Xavier* Richmond* Saint Joseph's* George Washington* Rhode Island* La Salle* Fordham* Xavier* Duquesne*	ot	66 55 73 62 54 75 65 39 87 63 44 51 57 78 41 66 61 63 54 55 59 30 75 59 59 59 59 59 59 59 59 59 59 59 59 59	56 56 62 50 65 42 55 55 55 51 68 64 65 70 69 61 67 53 73 71 52 65 59	W L W U L W L W L W L W L W L W L W L W
Feb 26 Feb 27  1999-00 ( WNIT First Date Nov 19 Nov 20 Nov 22 Masry & Vi Nov 26 Nov 27 Dec 1 Dec 4 Dec 7 Dec 17 Dec 21 Dec 30 Jan 2 Jan 7 Jan 9 Jan 14 Jan 16 Jan 20 Jan 22 Jan 22 Jan 28 Jan 30	at vs  15-15 Round  tittoe C at	Virginia Tech  5, 9-7 Atlantic 10) d  Opponent Purdue Wright State Saint Louis Classic (San Diego, Calif Wyoming San Diego Cincinnati Marquette Miami Michigan State Xavier* Vanderbilt Loyola-Chicago Saint Joseph's* Temple* Rhode Island* Massachusetts* George Washington* La Salle* Virginia Tech* Duquesne*	f <u>.)</u>	72 58 69 69 79 51 63 60 76 68 78 46 60 85 89 65 66 68 88 69 69	73 <u>Op</u> 600 46 83 59 54 50 67 46 83 77 86 74 62 46 65 71 82 58 65 66 66 66 77 88 67 77 88 67 71 88 67 71 71 71 71 71 71 71 71 71 7	W/L W L W L W L W L W L W L W L W L W L W	Jan 2 Jan 6 Jan 11 Jan 13 Jan 17 Jan 20 Jan 23 Jan 28 Jan 31 Feb 2 Feb 8 Feb 10 Feb 15 Feb 17 Feb 22 Feb 24 A-10 Cham Mar 1  2002-03 (: Date Nov 22 Nov 24 Nov 27 John Ascua Nov 30	at vs  14-14 at yvs vs	Xavier* Duquesne* George Washington* Fordham* Richmond* La Salle* St. Bonaventure* Xavier* Massachusetts* Rhode Island* Temple* Saint Joseph's* George Washington* La Salle* Richmond Duquesne hip (The Liacouras Cer Fordham , 7-9 Atlantic 10) Opponent Saint Louis Marquette Cincinnati ugget Classic (Reno, N Eastern Michigan	ot ot <b>nter: Phi</b>	77 64 57 68 91 82 74 80 58 71 88 48 56 76 87 71 <b>Isladelp</b> 49	66 78 80 63 84 72 85 68 65 60 83 56 63 77 89 69 90 10 10 10 10 10 10 10 10 10 10 10 10 10	W L L W W L L L W W L L L W W L L L W W L L L W W L L L L W W L L L W W L L L W W L W W L W W W L W	Date Nov 19 Nov 21 Nov 23 Nov 27 Dec 1 Dec 4 Dec 7 Dec 9 Dec 18 Florida Interr Dec 28 Dec 29 Jan 3 Jan 7 Jan 9 Jan 14 Jan 16 Jan 21 Jan 23 Jan 27 Jan 30 Feb 6 Feb 11 Feb 13 Feb 18 Feb 20	at a	Opponent Alxon Chicago State Cleveland State Toledo Cincinnati Ohio State Wright State Notre Dame Detroit anal Sun & Fun Classic Brown Florida International Xavier* Richmond* Saint Joseph's* George Washington* Rhode Island* La Salle* Fordham* Xavier* Duquesne* George Washington* Massachusetts* La Salle* Duquesne* La Salle* Duquesne* Temple*	ot	66 55 73 62 54 75 65 39 87 63 44 51 57 78 41 66 61 63 55 59 30 75 55 55 55 55 55 56 57 77 78 78 78 78 78 78 78 78 78 78 78 78	56 56 62 50 65 55 55 51 68 64 65 70 69 61 67 73 54 71 55 65 59 69	W L W W L L W L L W L L W L L W L L W L L L W L L W L L L W L W L L W L W L W L W L W L W L W L W L W L W L W L L W W L W W L W W L W W L W W L W W L W W L W W L W W L W W L W W L W W L W W L W W L W W L W W L W W W L W
Feb 26 Feb 27  1999-00 ( WNIT First  Date Nov 19 Nov 20 Nov 22 Masry & Vi Nov 26 Nov 27 Dec 1 Dec 4 Dec 7 Dec 17 Dec 21 Dec 30 Jan 2 Jan 7 Jan 9 Jan 14 Jan 16 Jan 20 Jan 22 Jan 28 Jan 30 Feb 3	at vs  15-15 Round  tittoe C at	Virginia Tech  5, 9-7 Atlantic 10) d  Opponent Purdue Wright State Saint Louis Classic (San Diego, Calif Wyoming San Diego Cincinnati Marquette Miami Michigan State Xavier* Vanderbilt Loyola-Chicago Saint Joseph's* Temple* Rhode Island* Massachusetts* George Washington* La Salle* Virginia Tech* Duquesne* La Salle* Xavier* Fordham*	f <u>.)</u>	72 58 69 79 51 63 60 76 68 78 46 85 89 65 66 88 69 65 64	73 Qp 60 46 83 59 54 50 67 46 83 77 86 65 71 82 58 65 66 66 68 68 68 68 68 68 68 68	W/L W L W L W L W L W L W L W L W	Jan 2 Jan 6 Jan 11 Jan 13 Jan 17 Jan 20 Jan 23 Jan 28 Jan 31 Feb 2 Feb 8 Feb 10 Feb 15 Feb 17 Feb 22 Feb 24 A-10 Cham Mar 1  2002-03 (: Date Nov 22 Nov 24 Nov 27 John Ascua Nov 30 Dec 1	at vs  14-14 at at yga's N vs vs at	Xavier* Duquesne* George Washington* Fordham* Richmond* La Salle* St. Bonaventure* Xavier* Massachusetts* Rhode Island* Temple* Saint Joseph's* George Washington* La Salle* Richmond Duquesne hip (The Liacouras Cer Fordham  7.7-9 Atlantic 10) Opponent Saint Louis Marquette Cincinnati ugget Classic (Reno, N Eastern Washington Eastern Washington	ot ot <b>nter: Phi</b>	77 64 57 68 91 82 74 80 58 71 88 48 56 76 87 71 <b>!adelp</b> 49	66 78 80 63 84 72 85 66 65 60 83 56 63 77 89 69 99 hia, Pa	W L L W W L L L L W W L L L L L W W L L L L W W L L L L W W L W	Date Nov 19 Nov 21 Nov 23 Nov 27 Dec 1 Dec 4 Dec 7 Dec 9 Dec 18 Florida Interr Dec 28 Dec 29 Jan 3 Jan 7 Jan 9 Jan 14 Jan 16 Jan 21 Jan 23 Jan 27 Jan 30 Feb 6 Feb 11 Feb 13 Feb 18	at a	Opponent Alxon Chicago State Cleveland State Toledo Cincinnati Ohio State Wright State Notre Dame Detroit and Sun & Fun Classic Brown Florida International Xavier* Richmond* Saint Joseph's* George Washington* Rhode Island* La Salle* Fordham* Xavier* Duquesne*	ot	66 55 73 62 54 75 65 39 87 63 44 51 57 78 41 66 61 63 54 55 59 30 75 59 59 59 59 59 59 59 59 59 59 59 59 59	56 56 62 50 65 42 55 55 55 51 68 64 65 70 69 61 67 53 73 71 52 65 59	W L W U L W L W L W L W L W L W L W L W
Feb 26 Feb 27  1999-00 ( WNIT First  Date Nov 19 Nov 20 Nov 22  Masry & Vi Nov 26 Nov 27 Dec 1 Dec 4 Dec 7 Dec 17 Dec 21 Dec 21 Dec 30 Jan 2 Jan 7 Jan 9 Jan 14 Jan 16 Jan 20 Jan 22 Jan 28 Jan 30 Feb 3 Feb 6	at vs  15-15 Round  tittoe C at	Virginia Tech  5, 9-7 Atlantic 10) d  Opponent Purdue Wright State Saint Louis Plassic (San Diego, Calif Wyoming San Diego Cincinnati Marquette Miami Michigan State Xavier* Vanderbilt Loyola-Chicago Saint Joseph's* Temple* Rhode Island* Massachusetts* George Washington* La Salle* Virginia Tech* Duquesne* La Salle* La Salle* Xavier*	f <u>.)</u>	72 58 69 69 79 51 63 60 76 68 78 46 60 85 89 65 66 68 88 69 69	73 <u>Op</u> 600 46 83 59 54 50 67 46 83 77 86 74 62 46 65 71 82 58 65 66 66 66 77 88 67 77 88 67 71 88 67 71 71 71 71 71 71 71 71 71 7	W/L W L W L W L W L W L W L W L W L W L W	Jan 2 Jan 6 Jan 11 Jan 13 Jan 17 Jan 20 Jan 23 Jan 28 Jan 31 Feb 2 Feb 8 Feb 10 Feb 15 Feb 17 Feb 22 Feb 24 A-10 Cham Mar 1  2002-03 (: Date Nov 22 Nov 24 Nov 27 John Ascua Nov 30 Dec 1 Dec 4	at vs  14-14 at at yga's N vs vs at	Xavier* Duquesne* George Washington* Fordham* Richmond* La Salle* St. Bonaventure* Xavier* Massachusetts* Rhode Island* Temple* Saint Joseph's* George Washington* La Salle* Richmond Duquesne hip (The Liacouras Cer Fordham , 7-9 Atlantic 10) Opponent Saint Louis Marquette Cincinnati ugget Classic (Reno, N Eastern Washington Eastern Washington Wright State	ot ot <b>nter: Phi</b>	77 64 57 68 91 82 74 80 58 71 88 48 56 76 71 <b>Isadelp</b> 49 <u>UD</u> 54 80 48	66 78 80 63 84 72 85 68 65 60 83 56 63 77 89 69 90 10 10 10 10 10 10 10 10 10 10 10 10 10	W L L W W W L L L L W W W L L L L W W W L L L L W	Date Nov 19 Nov 21 Nov 23 Nov 27 Dec 1 Dec 4 Dec 7 Dec 9 Dec 18 Florida Interr Dec 28 Dec 29 Jan 3 Jan 7 Jan 9 Jan 14 Jan 16 Jan 21 Jan 23 Jan 27 Jan 30 Feb 6 Feb 11 Feb 13 Feb 18 Feb 20	at a	Opponent Alxon Chicago State Cleveland State Toledo Cincinnati Ohio State Wright State Notre Dame Detroit anal Sun & Fun Classic Brown Florida International Xavier* Richmond* Saint Joseph's* George Washington* Rhode Island* La Salle* Fordham* Xavier* Duquesne* George Washington* Massachusetts* La Salle* Duquesne* La Salle* Duquesne* Temple*	ot	66 55 73 62 54 75 65 39 87 63 44 51 57 78 41 66 61 63 55 59 30 75 55 55 55 55 55 56 57 77 78 78 78 78 78 78 78 78 78 78 78 78	56 56 62 50 65 55 55 51 68 64 65 70 69 61 67 73 54 71 55 65 59 69	W L W W L L W L L W L L W L L W L L W L L L W L L L W L W L L W L W L L W W L W W L W W L W W L W W L W W L W W L W W L W W L W W L W W L W W L W W W L W
Feb 26 Feb 27  1999-00 ( WNIT First  Date Nov 19 Nov 20 Nov 22 Masry & Vi Nov 26 Nov 27 Dec 1 Dec 4 Dec 7 Dec 17 Dec 21 Dec 30 Jan 2 Jan 7 Jan 9 Jan 14 Jan 16 Jan 20 Jan 22 Jan 28 Jan 30 Feb 3 Feb 6 Feb 11	at vs  15-15  Round  at a	Virginia Tech  5, 9-7 Atlantic 10) d  Opponent Purdue Wright State Saint Louis Classic (San Diego, Calif Wyoming San Diego Cincinnati Marquette Miami Michigan State Xavier* Vanderbilt Loyola-Chicago Saint Joseph's* Temple* Rhode Island* Massachusetts* George Washington* La Salle* Virginia Tech* Duquesne* La Salle* Xavier* Fordham*	f <u>.)</u>	72 58 69 69 79 51 63 60 68 78 46 85 89 65 66 88 69 65 64 64 71	73 <u>Qp</u> 60 46 83 59 54 50 67 46 83 77 86 65 58 65 66 38 77 60	W/L W L W L W L W L W L W L W W L W	Jan 2 Jan 6 Jan 11 Jan 13 Jan 17 Jan 20 Jan 23 Jan 28 Jan 31 Feb 2 Feb 8 Feb 10 Feb 15 Feb 17 Feb 22 Feb 24 A-10 Cham Mar 1  2002-03 (1) Date Nov 22 Nov 24 Nov 27 John Ascua Nov 30 Dec 1 Dec 4 Dec 7	at vs vs 14-14 at	Xavier* Duquesne* George Washington* Fordham* Richmond* La Salle* St. Bonaventure* Xavier* Rhode Island* Temple* Saint Joseph's* George Washington* La Salle* Richmond Duquesne hip (The Liacouras Cer Fordham , 7-9 Atlantic 10) Opponent Saint Louis Marquette Cincinnati ugget Classic (Reno, N Eastern Michigan Eastern Washington Wright State Drake	ot ot <b>nter: Phi</b>	77 644 57 68 91 82 74 80 85 71 88 48 65 676 87 71 49 UD 54 80 48 73 67 84 79	66 78 80 63 84 72 85 66 65 66 83 56 67 77 89 69 69 20 20 20 21 62 73 68 63 37 77 62 73	W L L W W L L L L W W W L L L L W W W L L W W W L L L L W	Date Nov 19 Nov 21 Nov 23 Nov 27 Dec 1 Dec 4 Dec 7 Dec 9 Dec 18 Florida Interr Dec 28 Dec 29 Jan 14 Jan 16 Jan 21 Jan 23 Jan 27 Jan 3 Jan 27 Jan 30 Feb 18 Feb 10 Feb 15 Feb 15 Feb 17 Feb 18 Feb 18 Feb 19 Feb 25 Feb 27	at a	Opponent Alvon Chicago State Cleveland State Toledo Cincinnati Ohio State Wright State Notre Dame Detroit nal Sun & Fun Classic Brown Florida International Xavier* Richmond* Saint Joseph's* George Washington* Rhode Island* La Salle* Fordham* Xavier* George Washington* Massachusetts* La Salle* Duquesne* George Washington* Massachusetts* La Salle* Duquesne* Temple* St. Bonaventure*	ot	66 55 73 62 54 75 65 39 87 63 44 51 57 78 41 66 61 63 54 55 59 30 75 51 55 77	56 56 56 56 55 55 55 51 68 64 65 70 69 61 73 54 71 52 65 59 41 78	W L W W L L W L L W L L W L L W L L W L L W W L L L W W L L L W W L L L W W L L L W W L L L W W L L L W W L L L W W L L L W W L L L W W L L L W W L L L W W L L L W W M L L L W W M L L L W W M L L L W W M L L L W M M M M
Feb 26 Feb 27  1999-00 ( WNIT First  Date Nov 19 Nov 20 Nov 22 Masry & Vi Nov 26 Nov 27 Dec 1 Dec 4 Dec 7 Dec 17 Dec 21 Dec 30 Jan 2 Jan 7 Jan 9 Jan 14 Jan 16 Jan 20 Jan 22 Jan 28 Jan 30 Feb 3 Feb 6 Feb 11 Feb 16	at vs  15-1: Roun  titoe C  at a	Virginia Tech  5, 9-7 Atlantic 10) d  Opponent Purdue Wright State Saint Louis classic (San Diego, Califi Wyoming San Diego Cincinnati Marquette Miami Michigan State Xavier* Vanderbilt Loyola-Chicago Saint Joseph's* Temple* Rhode Island* Massachusetts* George Washington* La Salle* Virginia Tech* Duquesne* La Salle* Xavier* Fordham* Duquesne* St. Bonaventure*	f <u>.)</u>	72 58 69 69 79 51 63 60 68 78 46 46 85 89 65 66 68 88 69 65 64 67 71 76	73 Op 60 46 83 59 54 50 67 46 65 71 82 46 65 71 82 65 66 38 77 60 60 60 60 60 60 60 60 60 60	L W/L W L W L W L W L W L W L W L W L W	Jan 2 Jan 6 Jan 11 Jan 13 Jan 17 Jan 20 Jan 23 Jan 28 Jan 31 Feb 2 Feb 8 Feb 10 Feb 15 Feb 17 Feb 22 Feb 24 A-10 Cham Mar 1  2002-03 (: Date Nov 22 Nov 24 Nov 27 John Ascua Nov 30 Dec 1 Dec 4 Dec 7 Dec 15	at vs vs 14-14 at	Xavier* Duquesne* George Washington* Fordham* Richmond* La Salle* St. Bonaventure* Xavier* Massachusetts* Rhode Island* Temple* Saint Joseph's* George Washington* La Salle* Richmond Duquesne hip (The Liacouras Cer Fordham , 7-9 Atlantic 10) Opponent Saint Louis Marquette Cincinnati ugget Classic (Reno, N Eastern Washington Wright State Drake Northem Illinois	ot ot nter: Phi	77 644 57 68 91 82 74 80 85 71 88 48 48 56 76 87 71 ladelp 49 UD 54 80 48 73 67 84 79 78	66 78 80 63 84 72 85 68 65 66 83 56 67 77 89 69 69 74 4 62 73 68 63 68 63 63 65 65 65 67 77 78 69 69 74 69 69 74 69 69 74 69 69 74 69 74 69 74 69 74 69 74 69 74 69 74 74 74 74 74 74 74 74 74 74 74 74 74	W L L W W L L L L W W L L L L W W L L L L W W W L L L L W	Date Nov 19 Nov 21 Nov 23 Nov 27 Dec 1 Dec 4 Dec 7 Dec 9 Dec 18 Florida Interr Dec 28 Dec 29 Jan 14 Jan 16 Jan 21 Jan 23 Jan 27 Jan 3 Jan 27 Jan 30 Feb 18 Feb 10 Feb 15 Feb 15 Feb 17 Feb 18 Feb 18 Feb 19 Feb 25 Feb 27	at a	Opponent Alvon Chicago State Cleveland State Toledo Cincinnati Ohio State Wright State Notre Dame Detroit nal Sun & Fun Classic Brown Florida International Xavier* Richmond* Saint Joseph's* George Washington* Rhode Island* La Salle* Fordham* Xavier* Duquesne* George Washington* Massachusetts* La Salle Salle Salle Sunquesne* Temple* St. Bonaventure* Richmond*	ot	66 55 73 62 54 75 65 39 87 63 44 51 57 78 41 66 61 63 54 55 59 30 75 51 55 77	56 56 56 56 55 55 55 51 68 64 65 70 69 61 73 54 71 52 65 59 41 78	W L W W L L W L L W L L W L L W L L W L L W W L L L W W L L L W W L L L W W L L L W W L L L W W L L L W W L L L W W L L L W W L L L W W L L L W W L L L W W L L L W W M L L L W W M L L L W W M L L L W W M L L L W M M M M
Feb 26 Feb 27  1999-00 ( WNIT First  Date Nov 19 Nov 20 Nov 22  Masry & Vi Nov 26 Nov 27 Dec 1 Dec 4 Dec 7 Dec 17 Dec 21 Dec 30 Jan 2 Jan 7 Jan 9 Jan 14 Jan 16 Jan 20 Jan 22 Jan 22 Jan 28 Jan 30 Feb 3 Feb 6 Feb 11 Feb 16 Feb 20	at vs  15-1: Roun  titoe C  at a	Virginia Tech  5, 9-7 Atlantic 10) d  Opponent Purdue Wright State Saint Louis classic (San Diego, Calif Wyoming San Diego Cincinnati Marquette Miami Michigan State Xavier* Vanderbilt Loyola-Chicago Saint Joseph's* Temple* Rhode Island* Massachusetts* George Washington* La Salle* Virginia Tech* Duquesne* La Salle* Xavier* Fordham* Duquesne * St. Bonaventure*	f <u>.)</u>	72 58 69 79 51 63 60 76 68 78 46 84 60 85 66 66 88 69 65 64 64 71 76 95	73 Qp 60 46 83 59 54 50 67 46 83 77 86 67 182 58 65 66 63 83 77 60 60 60 60 60 60 60 60 60 60	W/L W L W L W L W L W L W W L W W L W W W W W W W	Jan 2 Jan 6 Jan 11 Jan 13 Jan 17 Jan 20 Jan 23 Jan 28 Jan 31 Feb 2 Feb 8 Feb 10 Feb 15 Feb 17 Feb 22 Feb 24 A-10 Cham Mar 1  2002-03 (: Date Nov 22 Nov 24 Nov 27 John Ascua Nov 30 Dec 1 Dec 4 Dec 7 Dec 15 Dec 17	at a	Xavier* Duquesne* George Washington* Fordham* Richmond* La Salle* St. Bonaventure* Xavier* Massachusetts* Rhode Island* Temple* Saint Joseph's* George Washington* La Salle* Richmond Duquesne hip (The Liacouras Cer Fordham , 7-9 Atlantic 10) Opponent Saint Louis Marquette Cincinnati ugget Classic (Reno, N Eastern Michigan Eastern Washington Wright State Drake Northem Illinois Northwestern Minnesota	ot ot nter: Phi	77 64 57 68 91 82 74 80 558 71 88 48 56 76 87 71 1adelp 54 80 48 73 67 84 79 78 56	66 78 80 63 84 72 85 66 66 65 60 83 77 89 69 <b>hia, Pa</b> 62 73 68 63 72 72 74 49	W L L W W L L L L W W L L L L L W W L L L L W W L L L W	Date Nov 19 Nov 21 Nov 23 Nov 27 Dec 1 Dec 4 Dec 7 Dec 9 Dec 18 Florida Interr Dec 28 Dec 29 Jan 3 Jan 7 Jan 9 Jan 14 Jan 16 Jan 21 Jan 23 Jan 27 Jan 30 Feb 6 Feb 11 Feb 13 Feb 18 Feb 20 Feb 27 A-10 Champ	at a	Opponent Akron Chicago State Cleveland State Toledo Cincinnati Ohio State Wright State Notre Dame Detroit nal Sun & Fun Classic Brown Florida International Xavier* Richmond* Saint Joseph's* George Washington* Rhode Island* La Salle* Fordham* Xavier* Duquesne* George Washington* Massachusetts* La Salle* Duquesne* Temple* St. Bonaventure* Richmond* Richmon	ot	66 55 73 62 54 75 65 39 87 63 44 41 66 61 63 54 55 55 59 30 75 51 58 55 77	56 56 62 50 65 55 55 51 68 64 65 70 69 61 67 52 65 59 41 78	W L W L L W L L W L L W L L L W L L L W L L L W L L L W L L L W L L L W L L L W L L L W L L L W L L L W L L W L L W L L L W L W L W L W L W L W L W L W L W L W L W L W L W L W L W L W L W W L W W L W W L W W L W W L W
Feb 26 Feb 27  1999-00 ( WNIT First  Date Nov 19 Nov 20 Masry & Vi Nov 26 Nov 27 Dec 1 Dec 4 Dec 7 Dec 17 Dec 21 Dec 30 Jan 2 Jan 7 Jan 9 Jan 14 Jan 16 Jan 20 Jan 22 Jan 28 Jan 30 Feb 3 Feb 6 Feb 11 Feb 16 Feb 20 Feb 24 Feb 27	titoe C at	Virginia Tech  5, 9-7 Atlantic 10) d  Opponent Purdue Wright State Saint Louis Pussic (San Diego, Calif Wyoming San Diego Cincinnati Marquette Miami Michigan State Xavier* Vanderbilt Loyola-Chicago Saint Joseph's* Temple* Rhode Island* Massachusetts* George Washington* La Salle* Virginia Tech* Duquesne* La Salle* Xavier* Fordham* Duquesne* St. Bonaventure* George Washington Virginia Tech*	ot *	72 58 69 69 79 51 63 60 68 78 46 46 85 89 65 66 64 71 76 77 77 63	73 Qp 600 466 83 59 54 50 67 46 83 77 86 65 71 62 46 65 71 60 68 71 60 68 68 68	L W/L W L W L W L W W L W W L W W L W W L W W L L W W L L W W W L L W W W L L W W W L L W W W L L W W W L L W W W L L W W W L L W W W L L W W W L L W W W L L W W W L L W W W L L W W W W L L W W W W L L W W W W L L W W W W L L W W W W L L W W W W L L W W W W L L W W W W L L W W W W L L W W W W L L W W W W L L W W W W L L W W W W L L W W W W L L W W W W L L W W W W L L W W W W L L W W W W W L L W W W W W L L W W W W W L L W W W W W L L W W W W W L L W W W W W L L W W W W W W W L L W	Jan 2 Jan 6 Jan 11 Jan 13 Jan 17 Jan 20 Jan 23 Jan 23 Jan 28 Jan 31 Feb 2 Feb 8 Feb 10 Feb 15 Feb 17 Feb 22 Feb 24 A-10 Cham Mar 1  2002-03 (:  Date Nov 22 Nov 24 Nov 27 John Ascua Nov 30 Dec 1 Dec 4 Dec 7 Dec 15 Dec 17 Dec 30 Jan 3	at a	Xavier* Duquesne* George Washington* Fordham* Richmond* La Salle* St. Bonaventure* Xavier* Rhode Island* Temple* Saint Joseph's* George Washington* La Salle* Richmond Duquesne hip (The Liacouras Cer Fordham  , 7-9 Atlantic 10) Opponent Saint Louis Marquette Cincinnati ugget Classic (Reno, N Eastern Michigan Eastern Washington Wright State Drake Northwestern Minnesota San Diego	ot ot nter: Phi	77 644 57 68 91 82 74 80 558 71 88 48 65 676 87 71 49 UD 54 80 48 73 67 84 79 78 66 64 66	66 78 80 63 84 72 85 68 65 60 83 56 63 77 89 69 60 20 74 62 73 68 63 72 74 74 74 72 68 63 77 74 74 75 76 77 77 77 77 77 77 77 77 77	W L L W W L L L W W W L L L W W W L L L L W	Date Nov 19 Nov 21 Nov 23 Nov 27 Dec 1 Dec 4 Dec 7 Dec 9 Dec 18 Florida Interr Dec 28 Dec 29 Jan 3 Jan 7 Jan 9 Jan 14 Jan 16 Jan 21 Jan 23 Jan 27 Jan 30 Feb 6 Feb 11 Feb 13 Feb 18 Feb 20 Feb 27 A-10 Champ	at a	Opponent Akron Chicago State Cleveland State Toledo Cincinnati Ohio State Wright State Notre Dame Detroit nal Sun & Fun Classic Brown Florida International Xavier* Richmond* Saint Joseph's* George Washington* Rhode Island* La Salle* Fordham* Xavier* Duquesne* George Washington* Massachusetts* La Salle* Duquesne* Temple* St. Bonaventure* Richmond* Richmon	ot	66 55 73 62 54 75 65 39 87 63 44 41 66 61 63 54 55 55 59 30 75 51 58 55 77	56 56 62 50 65 55 55 51 68 64 65 70 69 61 67 52 65 59 41 78	W L W L L W L L W L L W L L L W L L L W L L L W L L L W L L L W L L L W L L L W L L L W L L L W L L L W L L W L L W L L L W L W L W L W L W L W L W L W L W L W L W L W L W L W L W L W L W W L W W L W W L W W L W W L W
Feb 26 Feb 27  1999-00 ( WNIT First  Date Nov 19 Nov 20 Nov 22 Masry & Vi Nov 26 Nov 27 Dec 1 Dec 4 Dec 7 Dec 17 Dec 21 Dec 30 Jan 2 Jan 7 Jan 9 Jan 14 Jan 16 Jan 20 Jan 22 Jan 28 Jan 30 Feb 3 Feb 3 Feb 6 Feb 11 Feb 16 Feb 20 Feb 24 Feb 27  A-10 Cham	at vs  15-15  Round  at a	Virginia Tech  5, 9-7 Atlantic 10) d  Opponent Purdue Wright State Saint Louis Classic (San Diego, Calif Wyoming San Diego Cincinnati Marquette Miami Michigan State Xavier* Vanderbilt Loyola-Chicago Saint Joseph's* Temple* Rhode Island* Massachusetts* George Washington* La Salle* Virginia Tech* Duquesne* La Salle* Xavier* Fordham* Duquesne* St. Bonaventure* George Washington Virginia Tech* Diagram State Virginia Tech* La Salle* Virginia Tech* Diagram State Virginia Tech* La Salle* Virginia Tech* Virginia Tech*	ot *	72 58 69 69 79 51 63 60 68 78 46 85 89 65 66 68 87 69 67 67 67 67 67 67 67 67 67 67	73 <u>Op</u> 60 46 83 59 54 62 46 65 71 82 46 65 71 82 66 68 77 60 68 71 86 71 86 71 86 71 86 71 86 71	L  W/L  W L  W L  W L  W L  W L  W L  W	Jan 2 Jan 6 Jan 11 Jan 13 Jan 17 Jan 20 Jan 23 Jan 28 Jan 31 Feb 2 Feb 8 Feb 10 Feb 15 Feb 17 Feb 22 Feb 24 A-10 Cham Mar 1  2002-03 (: Date Nov 22 Nov 24 Nov 27 John Ascua Nov 30 Dec 1 Dec 4 Dec 7 Dec 15 Dec 17 Dec 30 Jan 3 Jan 7	at servs at	Xavier* Duquesne* George Washington* Fordham* Richmond* La Salle* St. Bonaventure* Xavier* Massachusetts* Rhode Island* Temple* Saint Joseph's* George Washington* La Salle* Richmond Duquesne hip (The Liacouras Cer Fordham , 7-9 Atlantic 10) Opponent Saint Louis Marquette Cincinnati ugget Classic (Reno, N Eastern Michigan Eastern Washington Wright State Drake Northern Illinois Northwestern Minnesota San Diego Xavier*	ot ot nter: Phi	77 644 57 68 91 82 74 80 85 71 88 48 48 65 676 87 71 sladelp 49 UD 54 80 48 73 67 88 48 79 78 66 66 82	66 78 80 63 84 72 85 66 66 63 56 60 83 56 63 77 89 69 69 74 62 73 68 63 63 63 64 65 67 77 68 69 77 68 68 69 77 78 68 68 68 68 68 68 68 68 68 6	W L L W W L L L W W W L L W W W W W W W	Date Nov 19 Nov 21 Nov 23 Nov 27 Dec 1 Dec 4 Dec 7 Dec 9 Dec 18 Florida Interr Dec 28 Dec 29 Jan 3 Jan 7 Jan 9 Jan 14 Jan 16 Jan 21 Jan 23 Jan 27 Jan 30 Feb 6 Feb 11 Feb 13 Feb 18 Feb 20 Feb 27 A-10 Champ	at a	Opponent Akron Chicago State Cleveland State Toledo Cincinnati Ohio State Wright State Notre Dame Detroit nal Sun & Fun Classic Brown Florida International Xavier* Richmond* Saint Joseph's* George Washington* Rhode Island* La Salle* Fordham* Xavier* Duquesne* George Washington* Massachusetts* La Salle* Duquesne* Temple* St. Bonaventure* Richmond* Richmon	ot	66 55 73 62 54 75 65 39 87 63 44 41 66 61 63 54 55 55 59 30 75 51 58 55 77	56 56 62 50 65 55 55 51 68 64 65 70 69 61 67 52 65 59 41 78	W L W L L W L L W L L W L L L W L L L W L L L W L L L W L L L W L L L W L L L W L L L W L L L W L L L W L L W L L W L L L W L W L W L W L W L W L W L W L W L W L W L W L W L W L W L W L W W L W W L W W L W W L W W L W
Feb 26 Feb 27  1999-00 ( WNIT First  Date Nov 19 Nov 20 Nov 22 Masry & Vi Nov 26 Nov 27 Dec 1 Dec 4 Dec 7 Dec 17 Dec 21 Dec 30 Jan 2 Jan 7 Jan 9 Jan 14 Jan 16 Jan 20 Jan 22 Jan 28 Jan 30 Feb 3 Feb 6 Feb 11 Feb 16 Feb 20 Feb 24 Feb 27  A-10 Chan Mar 3	at vs  15-15  Round  at a	Virginia Tech  5, 9-7 Atlantic 10) d  Opponent Purdue Wright State Saint Louis Classic (San Diego, Calif Wyoming San Diego Cincinnati Marquette Miami Michigan State Xavier* Vanderbilt Loyola-Chicago Saint Joseph's* Temple* Rhode Island* Massachusetts* George Washington* La Salle* Virginia Tech* Duquesne* La Salle* Xavier* Fordham* Duquesne* St. Bonaventure* George Washington Virginia Tech* Diagner St. Bonaventure* George Washington Virginia Tech* Diagner St. Bonaventure* George Washington Virginia Tech*	ot *	72 58 69 79 51 63 60 76 68 84 60 85 65 66 64 67 77 63 63 69 65 64 68 89 69 69	73  Qp 60 46 83 59 54 50 67 46 83 77 46 62 46 65 71 82 58 66 63 88 77 60 68 71 86 68 71 86 65 51	W/L W L W L W L W W L W W L W W L W W L W	Jan 2 Jan 6 Jan 11 Jan 13 Jan 17 Jan 20 Jan 23 Jan 28 Jan 31 Feb 2 Feb 8 Feb 10 Feb 15 Feb 17 Feb 22 Feb 24 A-10 Cham Mar 1  2002-03 (: Date Nov 22 Nov 24 Nov 27 John Ascua Nov 30 Dec 1 Dec 4 Dec 7 Dec 15 Dec 17 Dec 30 Jan 3 Jan 7 Jan 10	at servs at	Xavier* Duquesne* George Washington* Fordham* Richmond* La Salle* St. Bonaventure* Xavier* Massachusetts* Rhode Island* Temple* Saint Joseph's* George Washington* La Salle* Richmond Duquesne hip (The Liacouras Cer Fordham , 7-9 Atlantic 10) Opponent Saint Louis Marquette Cincinnati ugget Classic (Reno, N Eastern Washington Wright State Drake Northern Illinois Northwestern Minnesota San Diego Xavier* La Salle*	ot ot nter: Phi	77 64 57 68 91 82 74 80 558 71 88 48 56 76 87 71 ladelp 49 UD 54 80 48 73 67 84 77 85 66 64 68 62 61	66 78 80 84 72 85 66 66 65 60 83 77 89 69 90 74 62 73 68 63 77 62 73 68 63 77 62 73 64 65 77 67 49 83 76 77 83 77 84 85 86 86 86 86 86 86 86 86 86 86 86 86 86	W L L W W L L L W W W L L L W W W W W W	Date Nov 19 Nov 21 Nov 23 Nov 27 Dec 1 Dec 4 Dec 7 Dec 9 Dec 18 Florida Interr Dec 28 Dec 29 Jan 3 Jan 7 Jan 9 Jan 14 Jan 16 Jan 21 Jan 23 Jan 27 Jan 30 Feb 6 Feb 11 Feb 13 Feb 18 Feb 20 Feb 27 A-10 Champ	at a	Opponent Akron Chicago State Cleveland State Toledo Cincinnati Ohio State Wright State Notre Dame Detroit nal Sun & Fun Classic Brown Florida International Xavier* Richmond* Saint Joseph's* George Washington* Rhode Island* La Salle* Fordham* Xavier* Duquesne* George Washington* Massachusetts* La Salle* Duquesne* Temple* St. Bonaventure* Richmond* Richmon	ot	66 55 73 62 54 75 65 39 87 63 44 41 66 61 63 54 55 55 59 30 75 51 58 55 77	56 56 62 50 65 55 55 51 68 64 65 70 69 61 67 52 65 59 41 78	W L W L W L L W L L W L L W L L W L L W L L W L L W L L W L L W L L W L W L L W L W L W L W L W L W L W L W L W L W L W L W L W L W L W L W W L W W L W W L W W L W W L W W L W
Feb 26 Feb 27  1999-00 ( WNIT First  Date Nov 19 Nov 20 Nov 22 Masry & Vi Nov 26 Nov 27 Dec 1 Dec 4 Dec 7 Dec 17 Dec 21 Dec 30 Jan 2 Jan 7 Jan 9 Jan 14 Jan 16 Jan 20 Jan 22 Jan 22 Jan 30 Feb 3 Feb 6 Feb 11 Feb 16 Feb 20 Feb 24 Feb 27  A-10 Cham Mar 4	at vs  15-15 Round  at a	Virginia Tech  5, 9-7 Atlantic 10) d  Opponent Purdue Wright State Saint Louis Idassic (San Diego, Califi Wyoming San Diego Cincinnati Marquette Miami Michigan State Xavier* Vanderbilt Loyola-Chicago Saint Joseph's* Temple* Rhode Island* Massachusetts* George Washington* La Salle* Virginia Tech* Duquesne* La Salle* Xavier* Fordham* Duquesne* St. Bonaventure* George Washington Virginia Tech* huquesne* St. Bonaventure* George Washington Virginia Tech* huquesne* St. Bonaventure* George Washington Virginia Tech* hip (The Liacouras Centrollam Saint Joseph's	ot *	72 58 69 69 79 51 63 60 68 78 46 85 89 65 66 68 87 69 67 67 67 67 67 67 67 67 67 67	73 <u>Op</u> 60 46 83 59 54 62 46 65 71 82 46 65 71 82 66 68 77 60 68 71 86 71 86 71 86 71 86 71 86 71	L  W/L  W L  W L  W L  W L  W L  W L  W	Jan 2 Jan 6 Jan 11 Jan 13 Jan 17 Jan 20 Jan 23 Jan 28 Jan 31 Feb 2 Feb 8 Feb 10 Feb 15 Feb 17 Feb 22 Feb 24 A-10 Cham Mar 1  2002-03 (: Date Nov 27 John Ascua Nov 30 Dec 1 Dec 4 Dec 7 Dec 15 Dec 17 Dec 30 Jan 3 Jan 7 Jan 10 Jan 12	at a	Xavier* Duquesne* George Washington* Fordham* Richmond* La Salle* St. Bonaventure* Xavier* Massachusetts* Rhode Island* Temple* Saint Joseph's* George Washington* La Salle* Richmond Duquesne hip (The Liacouras Cer Fordham , 7-9 Atlantic 10) Opponent Saint Louis Marquette Cincinnati ugget Classic (Reno, N Eastern Michigan Eastern Washington Wright State Drake Northem Illinois Northwestern Minnesota San Diego Xavier* La Salle* Duquesne*	ot ot nter: Phi	77 644 57 68 91 82 74 80 558 71 88 48 856 76 87 71 84 49 UD 54 80 48 73 67 84 79 78 56 64 66 82 61 67	66 78 80 63 84 72 85 66 66 83 56 66 83 77 89 69 90 10 10 10 10 10 10 10 10 10 1	W L L W W W L L L W W W W L L W W W W W	Date Nov 19 Nov 21 Nov 23 Nov 27 Dec 1 Dec 4 Dec 7 Dec 9 Dec 18 Florida Interr Dec 28 Dec 29 Jan 3 Jan 7 Jan 9 Jan 14 Jan 16 Jan 21 Jan 23 Jan 27 Jan 30 Feb 6 Feb 11 Feb 13 Feb 18 Feb 20 Feb 27 A-10 Champ	at a	Opponent Akron Chicago State Cleveland State Toledo Cincinnati Ohio State Wright State Notre Dame Detroit nal Sun & Fun Classic Brown Florida International Xavier* Richmond* Saint Joseph's* George Washington* Rhode Island* La Salle* Fordham* Xavier* Duquesne* George Washington* Massachusetts* La Salle* Duquesne* Temple* St. Bonaventure* Richmond* Richmon	ot	66 55 73 62 54 75 65 39 87 63 44 41 66 61 63 54 55 55 59 30 75 51 58 55 77	56 56 62 50 65 55 55 51 68 64 65 70 69 61 67 52 65 59 41 78	W L W L L W L L W L L W L L L W L L L W L L L W L L L W L L L W L L L W L L L W L L L W L L L W L L L W L L W L L W L L L W L W L W L W L W L W L W L W L W L W L W L W L W L W L W L W L W W L W W L W W L W W L W W L W
Feb 26 Feb 27  1999-00 ( WNIT First  Date Nov 19 Nov 20 Nov 22 Masry & Vi Nov 26 Nov 27 Dec 1 Dec 4 Dec 7 Dec 17 Dec 21 Dec 21 Dec 30 Jan 2 Jan 7 Jan 9 Jan 14 Jan 16 Jan 20 Jan 22 Jan 28 Jan 30 Feb 3 Feb 6 Feb 11 Feb 16 Feb 20 Feb 24 Feb 27  A-10 Chan Mar 3 Mar 4 WNIT (UD A)	at vs  15-15 Round  at a	Virginia Tech  5, 9-7 Atlantic 10) d  Opponent Purdue Wright State Saint Louis Classic (San Diego, Calif Wyoming San Diego Cincinnati Marquette Miami Michigan State Xavier* Vanderbilt Loyola-Chicago Saint Joseph's* Temple* Rhode Island* Massachusetts* George Washington* La Salle* Virginia Tech* Duquesne* La Salle* Xavier* Fordham* Duquesne* St. Bonaventure* George Washington Virginia Tech* hip (The Liacouras Centrollant) Saint Joseph's Dayton, Ohio)	ot *	72 58 69 79 51 63 66 85 89 65 66 68 77 63 63 64 64 71 76 63 63 64 64 64 65 66 66 67 68 68 69 69 60 60 60 60 60 60 60 60 60 60	73  Qp 600 466 83 59 544 60 83 77 866 655 71 60 68 88 77 60 68 86 68 71 60 68 68 68 68 68 68 68	L W/L W L W L W L W W L W W W L W W W L W W W L W W W W L W W W W W W W W W W W W W W W W W W W	Jan 2 Jan 6 Jan 11 Jan 13 Jan 17 Jan 20 Jan 23 Jan 28 Jan 31 Feb 2 Feb 8 Feb 10 Feb 15 Feb 17 Feb 22 Feb 24 A-10 Cham Mar 1  2002-03 (: Date Nov 22 Nov 24 Nov 27 John Ascua Nov 30 Dec 1 Dec 4 Dec 7 Dec 15 Dec 17 Dec 30 Jan 3 Jan 7 Jan 10 Jan 12 Jan 17	at a	Xavier* Duquesne* George Washington* Fordham* Richmond* La Salle* St. Bonaventure* Xavier* Wassachusetts* Rhode Island* Temple* Saint Joseph's* George Washington* La Salle* Richmond Duquesne hip (The Liacouras Cer Fordham 7.7-9 Atlantic 10) Opponent Saint Louis Marquette Cincinnati ugget Classic (Reno, N Eastern Wichigan Eastern Washington Wright State Drake Northem Illinois Northwestern Minnesota San Diego Xavier* La Salle* Duquesne* Saint Joseph's*	ot ot nter: Phi	77 644 57 68 91 82 74 80 558 71 88 48 66 67 687 71 849 49 80 48 79 78 66 64 66 82 61 67 60	66 78 80 63 84 72 85 68 65 60 83 56 63 77 89 69 hia, Pa 62 73 68 63 72 72 67 49 83 76 65 72 72 68 63 75 75 76 76 76 76 76 76 76 76 76 76 76 76 76	W L L W W W L L L L W W W W W W W W W W	Date Nov 19 Nov 21 Nov 23 Nov 27 Dec 1 Dec 4 Dec 7 Dec 9 Dec 18 Florida Interr Dec 28 Dec 29 Jan 3 Jan 7 Jan 9 Jan 14 Jan 16 Jan 21 Jan 23 Jan 27 Jan 30 Feb 6 Feb 11 Feb 13 Feb 18 Feb 20 Feb 27 A-10 Champ	at a	Opponent Akron Chicago State Cleveland State Toledo Cincinnati Ohio State Wright State Notre Dame Detroit nal Sun & Fun Classic Brown Florida International Xavier* Richmond* Saint Joseph's* George Washington* Rhode Island* La Salle* Fordham* Xavier* Duquesne* George Washington* Massachusetts* La Salle* Duquesne* Temple* St. Bonaventure* Richmond* Richmon	ot	66 55 73 62 54 75 65 39 87 63 44 41 66 61 63 54 55 55 59 30 75 51 58 55 77	56 56 62 50 65 55 55 51 68 64 65 70 69 61 67 52 65 59 41 78	W L W L L W L L W L L W L L L W L L L W L L L W L L L W L L L W L L L W L L L W L L L W L L L W L L L W L L W L L W L L L W L W L W L W L W L W L W L W L W L W L W L W L W L W L W L W L W L W L W W L W W L W W L W W L W W L W
Feb 26 Feb 27  1999-00 ( WNIT First  Date Nov 19 Nov 20 Nov 22 Masry & Vi Nov 26 Nov 27 Dec 1 Dec 4 Dec 7 Dec 17 Dec 21 Dec 30 Jan 2 Jan 7 Jan 9 Jan 14 Jan 16 Jan 20 Jan 22 Jan 22 Jan 30 Feb 3 Feb 6 Feb 11 Feb 16 Feb 20 Feb 24 Feb 27  A-10 Cham Mar 4	at vs  15-15 Round  at a	Virginia Tech  5, 9-7 Atlantic 10) d  Opponent Purdue Wright State Saint Louis Idassic (San Diego, Califi Wyoming San Diego Cincinnati Marquette Miami Michigan State Xavier* Vanderbilt Loyola-Chicago Saint Joseph's* Temple* Rhode Island* Massachusetts* George Washington* La Salle* Virginia Tech* Duquesne* La Salle* Xavier* Fordham* Duquesne* St. Bonaventure* George Washington Virginia Tech* huquesne* St. Bonaventure* George Washington Virginia Tech* huquesne* St. Bonaventure* George Washington Virginia Tech* hip (The Liacouras Centrollam Saint Joseph's	ot *	72 58 69 79 51 63 60 76 68 84 60 85 65 66 64 67 77 63 63 69 65 64 68 89 69 69	73  Qp 60 46 83 59 54 50 67 46 83 77 46 62 46 65 71 82 58 66 63 88 77 60 68 71 86 68 71 86 61 86 65 65 61 86 65 61 86 65 61 86 61 61 61 61 61 61 61 61 61 61 61 61 61	W/L W L W L W L W W L W W L W W L W W L W	Jan 2 Jan 6 Jan 11 Jan 13 Jan 17 Jan 20 Jan 23 Jan 28 Jan 31 Feb 2 Feb 8 Feb 10 Feb 15 Feb 17 Feb 22 Feb 24 A-10 Cham Mar 1  2002-03 (: Date Nov 27 John Ascua Nov 30 Dec 1 Dec 4 Dec 7 Dec 15 Dec 17 Dec 30 Jan 3 Jan 7 Jan 10 Jan 12	at a	Xavier* Duquesne* George Washington* Fordham* Richmond* La Salle* St. Bonaventure* Xavier* Massachusetts* Rhode Island* Temple* Saint Joseph's* George Washington* La Salle* Richmond Duquesne hip (The Liacouras Cer Fordham , 7-9 Atlantic 10) Opponent Saint Louis Marquette Cincinnati ugget Classic (Reno, N Eastern Michigan Eastern Washington Wright State Drake Northem Illinois Northwestern Minnesota San Diego Xavier* La Salle* Duquesne*	ot ot nter: Phi	77 644 57 68 91 82 74 80 558 71 88 48 856 76 87 71 84 49 UD 54 80 48 73 67 84 79 78 56 64 66 82 61 67	66 78 80 63 84 72 85 66 66 83 56 66 83 77 89 69 90 10 10 10 10 10 10 10 10 10 1	W L L W W W L L L W W W W L L W W W W W	Date Nov 19 Nov 21 Nov 23 Nov 27 Dec 1 Dec 4 Dec 7 Dec 9 Dec 18 Florida Interr Dec 28 Dec 29 Jan 3 Jan 7 Jan 9 Jan 14 Jan 16 Jan 21 Jan 23 Jan 27 Jan 30 Feb 6 Feb 11 Feb 13 Feb 18 Feb 20 Feb 27 A-10 Champ	at a	Opponent Akron Chicago State Cleveland State Toledo Cincinnati Ohio State Wright State Notre Dame Detroit nal Sun & Fun Classic Brown Florida International Xavier* Richmond* Saint Joseph's* George Washington* Rhode Island* La Salle* Fordham* Xavier* Duquesne* George Washington* Massachusetts* La Salle* Duquesne* Temple* St. Bonaventure* Richmond* Richmon	ot	66 55 73 62 54 75 65 39 87 63 44 41 66 61 63 54 55 55 59 30 75 51 58 55 77	56 56 62 50 65 55 55 51 68 64 65 70 69 61 67 52 65 59 41 78	W L W L W L L W L L W L L W L L W L L W L L W L L W L L W L L W L L W L W L L W L W L W L W L W L W L W L W L W L W L W L W L W L W L W L W W L W W L W W L W W L W W L W W L W

96 2005-06 Dayton Baskethall







# **SERIES RECORDS**

<u>Opponent</u> Adrian	<u>W</u> 1	<u>L</u>	First Game 3/8/79	Most Recent 3/8/79	<u>Home</u> 0-0	<u>Away</u> 0-0	Streak W1
Air Force	1	0	3/20/79	3/20/79	0-0	0-0	W1
Akron	4	1	3/27/71	11/19/04	2-1	1-0	W3
Alabama-Birmingham (UAB)	1	3	2/15/94	2/12/95	1-1	0-2	W1
Arizona State	0	1	11/30/97	11/30/97	0-0	0-2	L1
Arkansas	0	4	1/12/94	12/21/01	0-0	0-1	L1
Ashland	5	5	2/8/75	2/10/79	0-2	0-2	W2
Aubum	1	0			0-0	0-0	W1
	1	0	12/16/78	12/16/78	0-0	0-0	W1
Augustana	5	1	12/25/84	12/25/84	3-0	2-1	W1 W2
Ball State			2/25/79	12/3/83			
Boise State	1	0	11/21/03	11/21/03	0-0	0-0	W1
Boston College	0	1	12/21/87	12/21/87	0-0	0-0	L1
Bowling Green	10	12	3/8/69	12/12/92	7-8	3-4	L4
Bradley	2	2	11/30/87	12/1/92	2-0	0-2	W1
Brown	1	0	12/28/04	12/28/04	0-0	0-0	W1
Butler	13	8	3/13/81	2/15/95	6-5	4-4	L5
Califomia Poly-Pomona	1	1	3/18/80	3/19/83	1-0	0-1	L1
California State-Fullerton	0	1	12/4/87	12/4/87	0-0	0-0	L1
California State (Pa.)	1	0	3/15/80	3/15/80	0-0	0-0	W1
Capital	5	1	1/27/75	1/23/78	0-0	0-0	W2
Cedarville	13	6	2/2/70	3/2/79	0-0	0-0	W5
Central Florida	1	0	2/13/81	2/13/81	0-0	1-0	W1
Central Michigan	1	4	3/21/69	11/11/96	1-1	0-2	W1
Charleston College	1	0	3/21/09	3/23/80	0-0	0-2	W1
Charleston, Univ. of	7	1	3/23/60	1/14/84	3-1	1-0	W1 W2
Chicago State	0	1			0-1	0-0	L1
	21	21	11/21/04	11/21/04	11-8		L1
Cincinnati			3/6/71	12/2/04		10-11	
Cleveland State	6	1	12/30/82	11/23/04	3-0	3-0	W6
Colorado	0	1	11/25/88	11/25/88	0-0	0-1	L1
Defiance	4	0	3/2/72	3/2/79	0-0	0-0	W4
DePaul	9	7	2/9/80	2/26/95	5-3	4-4	L3
Detroit	18	12	12/18/78	12/18/04	12-3	6-9	W2
Drake	1	1	12/7/02	11/29/03	0-1	1-0	L1
Duke	1	0	1/3/81	1/3/81	1-0	0-0	W1
Duquesne	8	15	1/14/93	2/18/05	7-5	1-10	L1
Earlham	4	0	1/25/73	1/19/77	0-0	0-0	W4
East Carolina	0	2	12/30/87	11/30/90	0-0	0-1	L2
East Tennessee State	0	1	12/31/84	12/31/84	0-0	0-0	L1
Eastern Illinois	3	4	12/18/79	12/18/89	1-2	1-2	L4
Eastern Kentucky	8	12	2/15/69	12/4/91	4-5	4-7	
Eastern Michigan	4	0	12/19/78	11/30/02	2-0	1-0	W4
Eastern Washington	1	0	12/1/02	12/1/02	0-0	0-0	W1
Edinboro State	0	1	12/7/79	12/7/79	0-0	0-0	
Evansville	7	8			2-5	5-3	L3
	0		2/20/84	2/27/93			L3
Florida		1	3/15/00	3/15/00	0-1	0-0	
Florida International	1	1	12/31/83	12/29/04	0-0	1-1	L1
Florida State	0	2	12/4/93	11/20/01	0-0	0-1	L2
Fordham	10	4	1/21/96	3/4/05	5-1	4-1	L2
Francis Marion	0	1	3/24/77	3/24/77	0-0	0-0	L1
Franklin	2	0	3/6/80	3/13/81	0-0	0-0	W2
George Washington	0	19	1/6/96	2/6/05	0-10	0-8	L19
Grand Valley State	1	0	3/11/78	3/11/78	0-0	0-0	W1
Greenville	1	0	3/9/79	3/9/79	0-0	0-0	W1
Hanover	1	0	1/20/69	1/20/69	0-0	0-0	W1
High Point	1	0	3/21/97	3/21/97	0-0	0-0	W1
Holy Cross	0	1	11/28/87	11/28/87	0-1	0-0	L1
Idaho State	1	0	11/24/00	11/24/00	0-0	0-0	W1
Illinois	2	0	12/29/79	1/17/81	1-0	1-0	W2
Illinois-Chicago	4	0	2/10/83	1/18/88	2-0	2-0	W4
Illinois State	2	1	1/15/80	2/10/82	2-0	0-1	W1
Indiana	2	5	12/2/78	11/29/86	1-2	1-3	L5
Indiana State	5	2	12/19/79	12/2/98	1-1	3-1	L2
IUPUI							
	2	0	12/13/98	1/2/01	2-0	0-0	W2
		(1)	3/20/69	3/20/69	0-0	0-0	W1
Iowa Wesleyan	1		10/00/04	10/00/04			L1
lowa Wesleyan Jackson State	0	1	12/28/84	12/28/84	0-0	0-0	
lowa Wesleyan Jackson State Kent State	0	1	2/1/69	12/1/79	3-1	3-1	W4
lowa Wesleyan Jackson State Kent State Kentucky	0 6 3	1 3 16	2/1/69 3/10/71	12/1/79 12/6/97	3-1 2-6	3-1 1-10	W4 L1
lowa Wesleyan Jackson State Kent State Kentucky <b>La Salle</b>	0 6 3 <b>8</b>	1 3 16 <b>14</b>	2/1/69 3/10/71 <b>1/16/93</b>	12/1/79 12/6/97 <b>2/13/05</b>	3-1 2-6 <b>5-6</b>	3-1 1-10 <b>3-8</b>	W4 L1 <b>W1</b>
lowa Wesleyan Jackson State Kent State Kentucky La Salle Lewis	0 6 3 <b>8</b> 1	1 3 16 <b>14</b> 0	2/1/69 3/10/71 <b>1/16/93</b> 1/12/80	12/1/79 12/6/97 <b>2/13/05</b> 1/12/80	3-1 2-6 <b>5-6</b> 0-0	3-1 1-10 <b>3-8</b> 0-0	W4 L1 <b>W1</b> W1
lowa Wesleyan Jackson State Kent State Kentucky La Salle Lewis Louisiana College	0 6 3 <b>8</b> 1	1 3 16 14 0	2/1/69 3/10/71 <b>1/16/93</b> 1/12/80 3/21/80	12/1/79 12/6/97 <b>2/13/05</b> 1/12/80 3/21/80	3-1 2-6 <b>5-6</b> 0-0 0-0	3-1 1-10 <b>3-8</b> 0-0 0-0	W4 L1 <b>W1</b> W1 W1
lowa Wesleyan Jackson State Kent State Kent State Kentucky <b>La Salle</b> Lewis Louisiana College Louisville	0 6 3 <b>8</b> 1 1 5	1 3 16 <b>14</b> 0	2/1/69 3/10/71 <b>1/16/93</b> 1/12/80	12/1/79 12/6/97 <b>2/13/05</b> 1/12/80 3/21/80 1/26/95	3-1 2-6 <b>5-6</b> 0-0	3-1 1-10 <b>3-8</b> 0-0	W4 L1 W1 W1 W1 L1
lowa Wesleyan Jackson State Kent State Kentucky La Salle Lewis Louisiana College	0 6 3 <b>8</b> 1	1 3 16 14 0	2/1/69 3/10/71 <b>1/16/93</b> 1/12/80 3/21/80	12/1/79 12/6/97 <b>2/13/05</b> 1/12/80 3/21/80	3-1 2-6 <b>5-6</b> 0-0 0-0	3-1 1-10 <b>3-8</b> 0-0 0-0	W4 L1 <b>W1</b> W1 W1
lowa Wesleyan Jackson State Kent State Kent State Kentucky <b>La Salle</b> Lewis Louisiana College Louisville	0 6 3 <b>8</b> 1 1 5	1 3 16 <b>14</b> 0 0 5	2/1/69 3/10/71 <b>1/16/93</b> 1/12/80 3/21/80 2/4/78	12/1/79 12/6/97 <b>2/13/05</b> 1/12/80 3/21/80 1/26/95	3-1 2-6 <b>5-6</b> 0-0 0-0 3-2	3-1 1-10 <b>3-8</b> 0-0 0-0 2-3	W4 L1 W1 W1 W1 L1
lowa Wesleyan Jackson State Kent State Kent State Kentucky <b>La Salle</b> Lewis Louisiana College Louisville Loyola-Chicago	0 6 3 8 1 1 5	1 3 16 14 0 0 5 8	2/1/69 3/10/71 1/16/93 1/12/80 3/21/80 2/4/78 1/16/82	12/1/79 12/6/97 <b>2/13/05</b> 1/12/80 3/21/80 1/26/95 1/2/00	3-1 2-6 <b>5-6</b> 0-0 0-0 3-2 6-3	3-1 1-10 3-8 0-0 0-0 2-3 4-5	W4 L1 W1 W1 W1 L1 W4
lowa Wesleyan Jackson State Kent State Kentucky La Salle Lewis Louisiana College Louisville Loyola-Chicago Manhattan	0 6 3 8 1 1 5 10	1 3 16 14 0 0 5 8	2/1/69 3/10/71 1/16/93 1/12/80 3/21/80 2/4/78 1/16/82 12/6/92	12/1/79 12/6/97 <b>2/13/05</b> 1/12/80 3/21/80 1/26/95 1/2/00 12/6/92	3-1 2-6 <b>5-6</b> 0-0 0-0 3-2 6-3 0-0	3-1 1-10 <b>3-8</b> 0-0 0-0 2-3 4-5 0-0	W4 L1 W1 W1 W1 L1 W4
lowa Wesleyan Jackson State Kent State Kentucky La Salle Lewis Louisiana College Louisville Loyola-Chicago Manhattan Marietta Marquette	0 6 3 8 1 1 5 10 1 1	1 3 16 14 0 0 5 8 0 0	2/1/69 3/10/71 1/16/93 1/12/80 3/21/80 2/4/78 1/16/82 12/6/92 3/3/77 2/5/83	12/1/79 12/6/97 <b>2/13/05</b> 1/12/80 3/21/80 1/26/95 1/2/00 12/6/92 3/3/77 12/29/03	3-1 2-6 <b>5-6</b> 0-0 0-0 3-2 6-3 0-0 0-0 8-7	3-1 1-10 3-8 0-0 0-0 2-3 4-5 0-0 0-0 4-7	W4 L1 W1 W1 W1 L1 W4 W1 L1 L1 L1 L1
lowa Wesleyan Jackson State Kent State Kentucky La Salle Lewis Louisiana College Louisville Loyola-Chicago Manhattan Marietta Marquette Marshall	0 6 3 8 1 1 5 10 1 1 12 5	1 3 16 14 0 0 5 8 0 0 14	2/1/69 3/10/71 1/16/93 1/12/80 3/21/80 2/4/78 1/16/82 12/6/92 3/3/77 2/5/83 2/4/80	12/1/79 12/6/97 <b>2/13/05</b> 1/12/80 3/21/80 1/26/95 1/2/00 12/6/92 3/3/77 12/29/03 12/19/89	3-1 2-6 5-6 0-0 0-0 3-2 6-3 0-0 0-0 8-7 2-0	3-1 1-10 3-8 0-0 0-0 2-3 4-5 0-0 0-0 4-7 3-0	W4 L1 W1 W1 W1 L1 W4 W1 W1 W1 W1 W5
lowa Wesleyan Jackson State Kent State Kent Loky La Salle Lewis Louisiana College Louisville Loujola-Chicago Manhattan Marietta Marquette Marshall Maryland	0 6 3 8 1 1 5 10 1 1 1 12 5	1 3 16 14 0 0 5 8 0 0 14 0	2/1/69 3/10/71 1/16/93 1/12/80 3/21/80 2/4/78 1/16/82 12/6/92 3/3/77 2/5/83 2/4/80 11/29/00	12/1/79 12/6/97 2/13/05 1/12/80 3/21/80 1/26/95 1/2/00 12/6/92 3/3/77 12/29/03 12/19/89 11/28/01	3-1 2-6 5-6 0-0 0-0 3-2 6-3 0-0 0-0 8-7 2-0 1-0	3-1 1-10 3-8 0-0 0-0 2-3 4-5 0-0 0-0 4-7 3-0 0-1	W4 L1 W1 W1 L1 W4 W1 L1 W4 W1 W1 W1 W1 W1 W1 W1 U1 W5
lowa Wesleyan Jackson State Kent State Kent State Kentucky La Salle Lewis Louisiana College Louisville Louyola-Chicago Manhattan Marietta Marquette Maryland Massachusetts	0 6 3 8 1 1 5 10 1 1 1 12 5 1 3	1 3 16 14 0 0 5 8 0 0 14 0 1	2/1/69 3/10/71 1/16/93 1/12/80 3/21/80 2/4/78 1/16/82 12/6/92 3/3/77 2/5/83 2/4/80 11/29/00 2/21/96	12/1/79 12/6/97 2/13/05 1/12/80 3/21/80 1/26/95 1/2/00 12/6/92 3/3/77 12/29/03 12/19/89 11/28/01 2/11/05	3-1 2-6 5-6 0-0 0-0 3-2 6-3 0-0 0-0 8-7 2-0 1-0	3-1 1-10 3-8 0-0 0-0 2-3 4-5 0-0 0-0 4-7 3-0 0-1 2-4	W4 L1 W1 W1 L1 W4 W1 L1 W4 W1 W1 L1 W5 W1
lowa Wesleyan Jackson State Kent State Kent Loky La Salle Lewis Louisiana College Louisville Loujola-Chicago Manhattan Marietta Marquette Marshall Maryland	0 6 3 8 1 1 5 10 1 1 1 12 5	1 3 16 14 0 0 5 8 0 0 14 0	2/1/69 3/10/71 1/16/93 1/12/80 3/21/80 2/4/78 1/16/82 12/6/92 3/3/77 2/5/83 2/4/80 11/29/00	12/1/79 12/6/97 2/13/05 1/12/80 3/21/80 1/26/95 1/2/00 12/6/92 3/3/77 12/29/03 12/19/89 11/28/01	3-1 2-6 5-6 0-0 0-0 3-2 6-3 0-0 0-0 8-7 2-0 1-0	3-1 1-10 3-8 0-0 0-0 2-3 4-5 0-0 0-0 4-7 3-0 0-1	W4 L1 W1 W1 L1 W4 W1 L1 W4 W1 W1 W1 W1 W1 W1 W1 U1 W5

97

<u>Opponent</u>	<u>W</u>	<u>L</u>	First Game	Most Recent	<u>Home</u>	<u>Away</u>	Stream
Miami (Fla.)	0	3	2/15/81	12/3/94	0-0	0-2	L3
Michigan Michigan State	5 2	2	1/8/79	12/7/85	3-1 2-1	2-1 0-3	W:
Michigan State Midland Lutheran	0	5 1	12/20/85 3/22/78	12/17/00 3/22/78	0-0	0-3	W.
Minnesota	0	2	12/1/01	12/30/02	0-0	0-0	L2
Mississippi	0	1	11/25/94	11/25/94	0-0	0-0	L
Mississippi State	1	0	12/28/81	12/28/81	0-0	0-0	W
Missouri	0	1	12/31/92	12/31/92	0-1	0-0	L
Monmouth	0	1	12/28/82	, ,	0-0	0-0	L:
Morehead State	6	4	2/5/77	12/4/95	4-1	2-3	L:
Mount St. Joseph	13	4	2/26/69	1/28/81	0-0	0-0	W
Mount Union	1 1	0	3/1/79	3/1/79	0-0	0-0	W
Niagara North Carolina-Greensboro	1	0	3/22/79 12/30/93	3/22/79	0-0 1-0	0-0	W
North Carolina State	0	1	11/25/89	12/30/93 11/25/89	0-0	0-0	L
North Dakota State	1	0	12/29/83	12/29/83	0-0	0-0	W
Northeast Louisiana	1	0	12/29/81	12/29/81	0-0	0-0	W
Northern Illinois	2	3	2/11/87	12/15/02	2-1	0-2	W
Northern Kentucky	6	3	2/16/76	2/2/84	0-0	0-0	W
Northern Michigan	1	0	3/7/80	3/7/80	0-0	0-0	W
Northwest Missouri State	1	0	3/10/84	3/10/84	0-0	0-0	W
Northwestern	2	3	1/26/80	11/26/03	1-1	1-2	L
Notre Dame	6	22	3/6/83	12/9/04	3-11	3-10	L
Oakland Ohio Dominican	1 8	0	3/12/83	3/12/83	0-0	1-0 0-0	W
Ohio Northern	9	1	3/3/69 2/8/73	1/31/78	0-0	0-0	W
Ohio State	3	10	2/4/69	12/4/04	1-4	2-5	L
Ohio	10	3	2/27/71	12/22/94	7-0	3-3	<del>-</del> L
Ohio Wesleyan	3	0	3/1/73	3/2/78	0-0	0-0	W
Oklahoma	0	1	1/3/86	1/3/86	0-0	0-0	L
Old Dominion	0	1	12/29/87	12/29/87	0-0	0-1	L
Pennsylvania	0	1	12/20/03	12/20/03	0-0	0-0	L
Pittsburgh	1	0	12/30/82	, ,	0-0	0-0	W
Princeton	0	1	12/21/98		0-0	0-1	L
Purdue	5	4	2/2/79	11/19/99	3-2	2-2	L
Quinnipiac	1	0	11/21/98	11/21/98	1-0	0-0	W
Radford Rhode Island	1 9	0 <b>4</b>	12/5/92	12/5/92	0-0 <b>5-0</b>	0-0 <b>4-3</b>	W
Rice	1	1	1/15/96 12/20/86	1/16/05 1/29/94	1-0	0-0	W
Richmond	2	6	1/17/02	2/27/05	1-3	1-3	- i
Robert Morris	2	0	12/29/90	12/7/91	1-0	1-0	W
Saginaw Valley	1	0	3/11/77	3/11/77	0-0	0-0	W
St. Bonaventure	5	6	1/21/96	2/25/05	4-2	1-4	W
St. Cloud State	1	0	3/15/84	3/15/84	0-0	0-0	W
St. Francis (Pa.)	2	0	12/20/92	, ,	1-0	1-0	W
St. John's	1	0	12/29/84		0-0	0-0	W
Saint Joseph's	<b>5</b>	<b>9</b>	12/9/79	1/9/05	1-4	2-3	W
St. Joseph's College Saint Louis	10	6	n/a 1/19/89	n/a 11/22/02	n/a 6-2	n/a 4-4	L
St. Mary's (Calif.)	0	1	11/19/01	11/19/01	0-2	0-0	L
Salisbury State	1	0	3/23/77	3/23/77	0-0	0-0	W
San Diego	0	2	11/27/99	1/3/03	0-1	0-1	<del></del>
Seton Hall	1	0	3/23/78	3/23/78	0-0	0-0	W
Slippery Rock	1	0	12/31/81	12/31/81	0-0	0-0	W
South Carolina State	1	1	3/23/79	12/1/90	0-0	0-0	W
Southeastern Louisiana	0	2	2/22/77	3/24/78	0-0	0-0	L
Southern Illinois Edwardsville	1	0	1/28/84	1/28/84	0-0	0-0	W
Southwest Texas State	1	0	1/5/86	1/5/86	0-0	0-0	W
Syracuse	1	0	12/21/91	12/21/91	1-0	0-0	W
[emple	<b>8</b>	4	1/13/96	2/20/05	4-2	4-2	L
Tennessee		1	12/4/86	12/4/86	0-0	0-1	L
Texas-El Paso (UTEP) Toledo	1 7	<b>7</b>	11/25/00 <b>12/27/80</b>	11/25/00 <b>11/27/04</b>	0-0 <b>3-4</b>	0-0 <b>4-3</b>	W W
Tuskegee	0	1	3/20/81	3/20/81	0-0	0-0	L
/alparaiso	2	0	1/9/88	2/15/88	1-0	1-0	W
/anderbilt	0	4	12/19/87	12/30/99	0-2	0-2	<u>``</u>
/irginia Union	0	1	3/22/84	3/22/84	0-0	0-0	ī
/irginia Tech	2	11	1/25/92	2/27/00	1-5	1-5	L
Vestern Kentucky	1	10	12/9/80	2/11/91	0-6	1-4	L
West Virginia	1	0	12/8/79	12/8/79	0-0	0-0	W
Vilmington	6	0	2/8/69	1/19/76	0-0	0-0	V
Wisconsin-Green Bay	1	0	2/5/87	2/5/87	1-0	0-0	W
Wisconsin-Milwaukee	1	1	12/21/96	12/21/97	1-1	0-0	L
Wittenberg	2	1	3/4/69	1/16/78	0-0	0-0	W
	6	1	3/28/71	3/3/78	0-0	0-0	W1
		-	2/4/74				
Wright State	27	3	2/4/74	12/7/04	16-0	9-3	
Wooster Wright State Wyoming Xavier		3 0 19	2/4/74 11/26/99 2/23/72	12/7/04 11/26/99 1/27/05	0-0 <b>17-7</b>	1-0 12-8	W





# •

# **ALL-TIME SERIES RESULTS**



Air Force 1-0 Date Location UD Op W/L	Bradley 2-2 Date Location UD Op W/L	Jan 7, 1989 Cincinnati, Ohio 56 60 L Dec 16, 1989 UD Arena 67 54 W
Mar 20, 1979 Fargo, N.D. AIAW 84 71 W	Nov 30, 1987 UD Arena 88 69 W	Dec 8, 1990 Cincinnati, Ohio 72 62 W
AIAW / Association for Intercollegiate Sports for Women Tournament	Dec 30, 1988 Peoria, III. 63 77 L	Jan 11, 1992 UD Arena 76 67 W
	Feb 4, 1992 Peoria, III. 68 70 L	Jan 9, 1993 Cincinnati, Ohio 68 66 W
Akron 4-1	Dec 1, 1992 UD Arena 75 56 W	Jan 7, 1994 Cincinnati, Ohio 58 61 L
Date         Location         UD         Op W/L           Mar 27, 1971         Dayton, Ohio         35         29         W	Brown 1-0	Mar 1, 1994 UD Arena 92 71 W Jan 13, 1995 Cincinnati, Ohio 60 56 W
Mar 2, 1973 Dayton, Ohio 35 29 W	Date Location UD Op W/L	Mar 4, 1995 UD Arena 57 69 L
Jan 12, 1979 Dayton, Ohio 110 26 W	Dec 28, 2005 Miami, Fla. FSC 63 51 W	Feb 13, 1996 UD Arena 75 64 W
Feb 29, 1980 Cincinnati, Ohio OAISW 99 59 W	FSC / Florida International Sun & Fun Classic	Dec 14, 1996 Cincinnati, Ohio 55 69 L
Nov 19, 2004 Akron, Ohio 66 56 W		Dec 14, 1997 UD Arena 67 64 W
OAISW / Ohio Association for Intercollegiate Sports	Butler 13-8	Nov 28, 1998         Cincinnati, Ohio         53         71         L           Dec 1, 1999         UD Arena         63         50         W
for Women Tournament	Date Location UD Op W/L Mar 13, 1981 Franklin, Ohio MAIAW 74 70 W	Dec 1, 1999 UD Arena 63 50 W Dec 20, 2000 Cincinnati, Ohio 69 79 L
Alabama-Birmingham (UAB) 1-3	Mar 2, 1983 Dayton, Ohio 78 67 W	Nov 16, 2001 UD Arena 58 70 L
Date Location UD Op W/L	Mar 11, 1983 Oakland, Mich. NCAA 71 69 W	Nov 27, 2002 Cincinnati, Ohio 48 73 L
Feb 15, 1994 UD Arena 70 93 L	Feb 15, 1984 Indianapolis, Ind. 103 66 W	Dec 6, 2003 UD Arena 40 62 L
Feb 21, 1994 Birmingham, Ala. 62 83 L	Jan 22, 1985 UD Arena 70 51 W	Dec 1, 2004 Cincinnati, Ohio 54 65 L
Jan 22, 1995       Birmingham, Ala.       67       71       L         Feb 12, 1995       UD Arena       74       56       W	Feb 20, 1985 Indianapolis, Ind. 79 70 W Jan 23, 1986 UD Arena 83 60 W	OVLT / Ohio Valley League Tournament
74 30 W	Feb 19, 1986 Indianapolis, Ind. 78 55 W	Cleveland State 6-1
Arizona State 0-1	Mar 3, 1987 UD Arena 53 69 L	Date Location UD Op W/L
Date Location UD Op W/L	Jan 26, 1989 Indianapolis, Ind. 61 58 W	Dec 29, 1982 Miami, Fla. DC 60 73 L
Nov 30, 1997 Tempe, Ariz. 55 68 L	Feb 25, 1989 UD Arena 54 47 W	Jan 17, 1984 UD Arena ot 103 100 W
Arkancae O-A	Jan 25, 1990       UD Arena       55       63       L         Feb 22, 1990       Indianapolis, Ind.       67       65       W	Mar 2, 1985 Cleveland, Ohio 76 67 W Feb 1, 1986 UD Arena 95 51 W
Arkansas 0-4 Date Location UD Op W/L	Feb 22, 1990         Indianapolis, Ind.         67         65         W           Jan 24, 1991         Indianapolis, Ind.         61         75         L	Feb 7, 1986 OD Arena 95 51 W Feb 7, 1987 Cleveland, Ohio 84 73 W
Jan 12, 1994 UD Arena 59 76 L	Feb 21, 1991 UD Arena 82 76 W	Dec 12, 1987 UD Arena 77 72 W
Jan 2, 1996 Fayetteville, Ark. 53 70 L	Jan 4, 1992 UD Arena 70 62 W	Nov 23, 2004 Cleveland, Ohio 73 62 W
Dec 7, 2000 UD Arena 77 80 L	Mar 7, 1992 Indianapolis, Ind. 78 84 L	DC / Dial Classic
Dec 21, 2001 Fayetteville, Ark. 55 73 L	Jan 23, 1993 UD Arena 65 72 L	Onlawedo O 4
Auburn 1-0	Feb 25, 1993 UD Arena 71 82 L Jan 25, 1994 Indianapolis, Ind. 62 72 L	Colorado 0-1 Date Location UD Op W/L
Date Location UD Op W/L	Feb 15, 1995 UD Arena 44 58 L	Nov 25, 1988 Boulder, Colo. UCCC 53 86 L
Dec 16, 1978 Lexington, Ky. UKIT 75 54 W	MAIAW / Midwest Association for Intercollegiate Athletics for	UCCC / University of Colorado Coors Classic
UKIT / University of Kentucky Invitation Tournament	Women Tournament	
	NCAA / NCAA Division II Tournament	DePaul 9-7 Date Location UD Op W/L
Ball State 5-1	California State-Fullerton 0-1	Date         Location         UD         Op W/L           Feb 9, 1980         Chicago, III.         77         71         W
Date Location UD Op W/L	Date Location UD Op W/L	Feb 9, 1981 Dayton, Ohio 85 78 W
Feb 25, 1979 Dayton, Ohio 95 47 W	Dec 4, 1987 Champaign, III. ICT 33 64 L	Jan 9, 1982 Chicago, III. 63 84 L
Feb 8, 1980 Muncie, Ind. 102 60 W	ICT / Illini Classic	Feb 25, 1984 Dayton, Ohio 75 66 W
Feb 7, 1981 Dayton, Ohio 99 73 W	Out to I Florida A O	Jan 19, 1985 UD Arena 72 51 W Feb 17, 1985 Chicago, III. 67 61 W
Feb 5, 1982 Muncie, Ind. 53 56 L Dec 1, 1982 Dayton, Ohio 74 67 W	Central Florida 1-0 Date Location UD Op W/L	Feb 17, 1985 Chicago, III. 67 61 W Jan 19, 1986 Chicago, III. 68 61 W
Dec 3, 1983 Muncie, Ind. 93 66 W	Feb 13, 1981 Orlando, Fla. 101 72 W	Feb 16, 1986 UD Arena 74 66 W
		Feb 14, 1987 Chicago, III. 58 68 L
Boise State 1-0	Central Michigan 1-4	Feb 28, 1987 UD Arena 57 69 L
Date Location UD Op W/L	Date Location UD Op W/L	Jan 16, 1988 Chicago, III. 60 91 L
Nov 21, 2003 Colorado Springs, Colo. AFC 73 71 W  AFC/Air Force Classic	Mar 21, 1969 West Chester, Pa. NIT 43 49 L Feb 21, 1987 UD Arena 59 80 L	Mar 5, 1988 UD Arena 69 68 W Jan 9, 1994 Chicago, III. 68 64 W
AI O/ AII I DICE CIASSIC	Jan 13, 1988 Mt. Pleasant, Mich. 64 73 L	Feb 13, 1994 UD Arena 54 69 L
Boston College 0-1	Dec 20, 1994 Mt. Pleasant, Mich. 67 77 L	Feb 3, 1995 UD Arena 79 95 L
Date Location UD Op W/L	Nov 11, 1996 UD Arena 73 68 W	Feb 26, 1995 Chicago, III. 69 99 L
Dec 21, 1986 Berkeley, Calif. CIT 59 61 L	NIT / National Invitational Tournament	Debug 4 4 0 4 0
CIT / California Invitational	Chicago State 0-1	Detroit 18-12           Date         Location         UD Op W/L
Bowling Green 10-12	Date Location UD Op W/L	Dec 18, 1978 Detroit, Mich. 74 88 L
Date Location UD Op W/L	Nov 21, 2004 UD Arena 55 56 L	Feb 13, 1980 Detroit, Mich. 86 65 W
Mar 8, 1969 Dayton, Ohio 50 38 W		Jan 31, 1981 Detroit, Mich. 60 77 L
Feb 28, 1970 Dayton, Ohio 39 45 L	Cincinnati 21-21	Jan 30, 1982 Dayton, Ohio 73 82 L Feb 16, 1983 Detroit, Mich. 83 66 W
Feb 27, 1971 Dayton, Ohio 47 40 W Mar 26, 1971 Dayton, Ohio ST 30 52 L	Date Location UD Op W/L Mar 6, 1971 Cincinnati, Ohio 42 36 W	Feb 16, 1983 Detroit, Mich. 83 66 W Feb 8, 1984 UD Arena 91 77 W
Feb 26, 1972 Dayton, Ohio 36 50 L	Feb 29, 1972 Cedarville, Ohio OVLT 47 25 W	Feb 9, 1985 Detroit, Mich. 56 54 W
Feb 25, 1973 Dayton, Ohio 35 38 L	Feb 5, 1973 Dayton, Ohio 39 34 W	Mar 9, 1985 UD Arena 65 57 W
Feb 23, 1974 Dayton, Ohio 46 56 L	Feb 12, 1974 Cincinnati, Ohio OVLT 43 56 L	Feb 8, 1986 UD Arena 56 52 W
Feb 22, 1975 Dayton, Ohio 59 68 L	Feb 19, 1974 Cincinnati, Ohio 45 41 W	Mar 5, 1986 Detroit, Mich. ot 75 78 L
Feb 14, 1976 Bowling Green, Ohio 49 69 L Feb 12, 1977 Dayton, Ohio 72 62 W	Feb 18, 1975         Cincinnati, Ohio         57         41         W           Feb 10, 1976         Dayton, Ohio         OVLT         70         76         L	Jan 3, 1987 UD Arena 76 73 W Jan 27, 1988 Detroit, Mich. 71 60 W
Feb 18, 1978 Bowling Green, Ohio 80 57 W	Feb 17, 1976 Cincinnati, Ohio 64 85 L	Jan 12, 1989 Detroit, Mich. 71 60 W
Jan 27, 1979 Dayton, Ohio 75 35 W	Mar 9, 1976 Dayton, Ohio 67 71 L	Feb 9, 1989 UD Arena 69 59 W
Jan 11, 1980 Bowling Green, Ohio 74 53 W	Jan 12, 1977 Cincinnati, Ohio 77 74 W	Jan 27, 1990 UD Arena 78 56 W
Feb 20, 1981 Dayton, Ohio 77 70 W	Feb 8, 1977 Cincinnati, Ohio OVLT 72 79 L Feb 11, 1978 Dayton, Ohio 82 71 W	Feb 24, 1990 Detroit, Mich. 86 68 W
Mar 1, 1982 Bowling Green, Ohio ot 71 77 L Dec 11, 1982 Dayton, Ohio 72 68 W	Feb 11, 1978         Dayton, Ohio         82         71         W           Dec 11, 1978         Dayton, Ohio         75         45         W	Jan 26, 1991 Detroit, Mich. 78 84 L Feb 23, 1991 UD Arena 81 64 W
Dec 10, 1983 Bowling Green, Ohio 69 52 W	Jan 6, 1979 Cincinnati, Ohio 63 48 W	Mar 3, 1991 UD Arena MCC 70 63 W
Dec 1, 1984 Dayton, Ohio 71 60 W	Jan 9, 1980 Dayton, Ohio 59 42 W	Jan 2, 1992 UD Arena 82 80 W
Dec 9, 1989 Bowling Green, Ohio 71 74 L	Dec 30, 1981 Cincinnati, Ohio 92 89 W	Mar 5, 1992 Detroit, Mich. 67 89 L
Nov 24, 1990 UD Arena 77 85 L	Jan 6, 1982 Dayton, Ohio 49 62 L	Jan 30, 1993 Detroit, Mich. 57 43 W
Dec 4, 1991         Bowling Green, Ohio         82         103         L           Dec 12, 1992         UD Arena         68         94         L	Jan 12, 1983       Cincinnati, Ohio       50       70       L         Jan 11, 1984       Dayton, Ohio       63       68       L	Mar 4, 1993 UD Arena 67 64 W Feb 10, 1994 Detroit, Mich. 59 79 L
ST/ State Tournament	Jan 15, 1985 Cincinnati, Ohio 66 67 L	Feb 22, 1995 UD Arena 73 90 L
'	Nov 30, 1985 UD Arena 80 64 W	Dec 7, 1995 UD Arena 64 85 L
	Jan 17, 1987 Cincinnati, Ohio 53 63 L	Dec 20, 1995 Detroit, Mich. 66 79 L
	Feb 20, 1988 UD Arena 49 62 L	Dec 3, 1996 Detroit, Mich. 70 85 L







# **ALL-TIME SERIES RESULTS**

Nov 13, 1997 UD Arena 71	65 V	Eastern Michigan 4-0		Jan 14, 2005 Frericks Center	41 69 L
Dec 18, 2004 UD Arean 87	55 V	Date Location	UD Op W/L	Feb 6, 2005 Washington, D.C.	59 71 L
MCC / Midwestern Collegiate Conference Tournament		Dec 19, 1978 Ypsilanti, Mich.	65 60 W		
Drake 1-1		Feb 19, 1980 Dayton, Ohio Dec 30, 1991 UD Arena	96 52 W 82 79 W	High Point 1-0 Date Location	UD Op W/L
Date Location UD	Op W/	Nov 30, 2002 Reno, Nev. JANC	73 68 W	Mar 21, 1979 Fargo, N.D. AIAW	75 65 W
Dec 7, 2002 Des Moines, Iowa 79	72 V	JANC / John Ascuaga's Nugget Classic	10 00 11	AIAW / Association for Intercollegiate Athletics for	
Nov 29, 2003 UD Arena 46	54 I	, 0 50		Tournament	
		Eastern Washington 1-0			
Duke 1-0		Date Location	UD Op W/L	Holy Cross 0-1	
Date Location UD Jan 3, 1981 Dayton, Ohio 99	Op W/1	Dec 1, 2002 Reno, Nev. JANC	67 63 W	Date Location Nov 28, 1987 UD Arena	UD Op W/L 69 82 L
Jan 3, 1981 Dayton, Ohio 99	78 V	JANC / John Ascuaga's Nugget Classic		110V 28, 1987 OD Aleila	09 62 L
Duquesne 8-15		Evansville 7-8		Idaho State 1-0	
Date Location UD	Op W/	Date Location	UD Op W/L	Date Location	UD Op W/L
Jan 14, 1993 Pittsburgh, Pa. 71	67 V	Feb 20, 1984 Evansville, Ind.	99 67 W	Nov 24, 2000 San Antonio, Texas SAT	60 50 W
Feb 20, 1993 UD Arena 69	45 V	Jan 26, 1985 Evansville, Ind.	63 60 W	SAT / San Antonio Tippoff Classic	
Nov 27, 1994 UD Arena 82 Jan 24, 1996 Pittsburgh, Pa. 38	89 I 74 I	Feb 23, 1985 UD Arena Jan 25, 1986 UD Arena	80 56 W 78 51 W	Illinois 2-0	
Feb 11, 1996 UD Arena 58	63 I	Feb 22, 1986 Evansville, Ind.	78 51 W	Date Location	UD Op W/L
Jan 9, 1997 Pittsburgh, Pa. 69	76 I	Jan 21, 1989 UD Arena	62 63 L	Dec 29, 1979 UD Arena	98 64 W
Feb 8, 1997 UD Arena 64	72 I	Feb 18, 1989 Evansville, Ind.	54 52 W	Jan 17, 1981 Champaign, III.	81 74 W
Jan 8, 1998 UD Arena 74	87 I	Jan 20, 1990 Evansville, Ind.	51 60 L		
Feb 11, 1998 Pittsburgh, Pa. 71	85 I	Feb 17, 1990 UD Arena	60 65 L	Illinois-Chicago 4-0	UD 0: W/I
Jan 29, 1999 UD Arena 64 Feb 7, 1999 Pittsburgh, Pa. 60	62 V 61 I	Jan 19, 1991 UD Arena Feb 16, 1991 Evansville, Ind.	74 86 L 80 89 L	Date Location Feb 10, 1983 Chicago, III.	UD Op W/L 77 64 W
Jan 30, 2000 Pittsburgh, Pa. 65	66 I	Jan 30, 1992 Evansville, Ind.	81 62 W	Feb 11, 1984 Dayton, Ohio	83 60 W
Feb 16, 2000 UD Arena 76	68 V	Feb 27, 1992 UD Arena	57 84 L	Jan 10, 1987 UD Arena	86 63 W
Feb 7, 2001 Pittsburgh, Pa. ot 67	71 I	Jan 21, 1993 UD Arena	65 57 L	Jan 18, 1988 Chicago, III.	75 50 W
Feb 16, 2001 UD Arena 82	63 V	Feb 27, 1993 Evansville, Ind.	55 59 L		
Jan 6, 2002 Pittsburgh, Pa. 64	78 I			Illinois State 2-1	
Feb 24, 2002 UD Arena ot 71	69 V	Florida 0-1 Date Location	IID 0- W/I	Date Location	UD Op W/L 86 64 W
Jan 12, 2003 UD Arena 67 Feb 2, 2003 Pittsburgh, Pa. 59	55 V 72 I	Date Location Mar 15, 2000 UD Arena WNIT	UD Op W/L 93 97 L	Jan 15, 1980 Dayton, Ohio Jan 19, 1981 Normal, III.	53 80 L
Jan 9, 2004 Pittsburgh, Pa. 59	75 I	WNIT / Women's National Invitation Tournament	55 51 L	Feb 10, 1982 Dayton, Ohio	55 53 W
Feb 19, 2004 UD Arena 58	74 1	,			
Jan 30, 2005 UD Arena 55	54 V	Florida International 1-1		Indiana 2-5	
Feb 18, 2005 Pittsburgh, Pa. 51	59 I	Date Location	UD Op W/L	Date Location	UD Op W/L
Foot Occaling 0.0		Dec 31, 1983 Miami, Fla. MC	75 61 W	Dec 2, 1978 Dayton, Ohio	74 62 W
East Carolina 0-2 Date Location UD	Op W/	Dec 29, 2004 Miami, Fla. FSC MC / Massonic Classic	44 68 L	Nov 29, 1979 Bloomington, Ind. Nov 29, 1980 Dayton, Ohio	67 48 W 50 67 L
Dec 30, 1987 Norfolk, Va. RRC 54	64 I	FSC / Fun & Sun Classic		Dec 9, 1981 Bloomington, Ind.	52 73 L
	100	,		Dec 4, 1984 UD Arena	53 70 L
RRC / Reebok Roundball Classic		Florida State 0-2		Nov 26, 1985 Bloomington, Ind.	58 67 L
ECC/East Carolina Lady Pirate Classic		Date Location	UD Op W/L	Nov 29, 1986 Bloomington, Ind. IUCC	42 68 L
Foot Tonnesson State 0 1		Dec 4, 1993 Tallahassee, Fla. DC	65 78 L 60 63 L	IUCC / Indiana University Coca-Cola Classic	
East Tennessee State 0-1 Date Location UD	Op W/	Nov 20, 2001 St. Thomas, Virgin Is. PJ DC / Dial Classic	60 63 L	Indiana State 5-2	
Dec 31, 1984 Miami, Fla. WCC 68	76 I	PJ / University of Virgin Islands Paradise Jam		Date Location	UD Op W/L
WCC / Women's Court Classic		13) dimensity of thigh rolander diadices and		Dec 19, 1979 Terre Haute, Ind.	80 64 W
		Fordham 10-4		Feb 4, 1981 Terre Haute, Ind.	65 57 W
Eastern Illinois 3-4		Date Location	UD Op W/L	Dec 2, 1981 Terre Haute, Ind.	82 71 W
Date Location UD	Op W/I	Jan 18, 1996 UD Arena	61 56 W	Feb 19, 1983 Dayton, Ohio	65 57 W
Dec 18, 1979 Charleston, III. 81 Dec 1, 1980 Dayton, Ohio 71	63 V 68 V	Jan 23, 1997 Bronx, N.Y. Feb 25, 1997 UD Arena A10	60 49 W 65 68 L	Nov 28, 1986 Bloomington, Ind. IUCC Dec 28, 1997 UD Arena	62 57 W 68 70 L
Mar 14, 1981 Franklin, Ohio MAIAW 77	73 V	Jan 22, 1998 UD Arena	66 62 W	Dec 2, 1998 Terre Haute, Ind.	54 56 L
Dec 19, 1981 Charleston, III. 54	69	Jan 15, 1999 Bronx, N.Y.	61 48 W	IUCC / Indiana University Coca-Cola Classic	
Feb 26, 1983 Dayton, Ohio 65	72 I	Feb 11, 2000 UD Arena	71 60 W		
Dec 17, 1988 Charleston, III. 48	89 I	Mar 3, 2000 Philadelphia, Pa. A10	89 51 W	IUPUI 2-0	
Dec 18, 1989 UD Arena 74	82 I	Jan 7, 2000 Bronx, N.Y.	39 41 L	Date Location	UD Op W/L
MAIAW / Midwest Association for Intercollegiate Athlet Women Tournament	CS 101	Jan 13, 2002 UD Arena Mar 1, 2002 Philadelphia, Pa. A10	68 63 W 49 66 L	Dec 13, 1998 UD Arena Jan 2, 2001 UD Arena	76 63 W 73 70 W
		Jan 31, 2003 Bronx, N.Y.	78 67 W	34 2, 2001 OD AIGIN	10 10 W
Eastern Kentucky 8-12		Jan 16, 2004 UD Arena ot	70 67 W	Jackson State 0-1	
Date Location UD	Op W/	Jan 23, 2005 Bronx, N.Y.	63 50 W	Date Location	UD Op W/L
Feb 15, 1969 Richmond, Ky. 30	42 I	Mar 4, 2005 Washington, D.C. A10	45 49 L	Dec 28, 1984 Miami, Fla. WCC	74 75 L
Feb 15, 1971 Dayton, Ohio 42 Feb 13, 1972 Richmond, Ky ot 45	49 I 54 I	A10 / Atlantic 10 Tournament		WCC / Women's Court Classic	
Feb 13, 1972 Richmond, Ky ot 45 Feb 26, 1973 Dayton, Ohio 36	67 I	George Washington 0-19		Kent State 6-3	
Feb 8, 1974 Richmond, Ky. 45	52 i	Date Location	UD Op W/L	Date Location	UD Op W/L
Feb 13, 1975 Dayton, Ohio 53	59 i	Jan 6, 1996 UD Arena	69 75 L	Feb 1, 1969 Kent, Ohio	40 39 W
Jan 31, 1976 Richmond, Ky. 38	79 I	Feb 7, 1996 Washington, D.C.	60 87 L	Feb 21, 1970 Dayton, Ohio	32 57 L
Feb 19, 1977 Dayton, Ohio 60	85 I	Jan 16, 1997 UD Arena	60 74 L	Feb 20, 1971 Kent, Ohio	51 52 L
Jan 7, 1978 Richmond, Ky. 85 Feb 14, 1979 Dayton, Ohio 74	82 V 57 V	Jan 4, 1998 Washington, D.C. Jan 24, 1998 UD Arena	59 73 L 62 87 L	Feb 19, 1972 Dayton, Ohio Mar 3, 1972 Cedarville, Ohio ST	39 32 W 35 46 L
Feb 14, 1979 Dayton, Ohio 74 Feb 16, 1980 Richmond, Ky. 72	57 V 58 V	Feb 5, 1999 Washington, D.C.	57 67 L	Feb 17, 1973 Kent, Ohio	50 43 W
Dec 6, 1980 Richmond, Ky. 77	68 V	Feb 12, 1999 UD Arena	52 77 L	Feb 16, 1974 Dayton, Ohio	70 57 W
	00 V	Jan 20, 2000 UD Arena	66 82 L	Feb 15, 1975 Kent, Ohio	66 32 W
Feb 16, 1982 Dayton, Ohio 68	67 V				
Jan 19, 1983 Richmond, Ky. 75	67 V 52 V	Feb 24, 2000 Washington, D.C.	77 86 L	Dec 1, 1979 Dayton, Ohio	81 64 W
Jan 19, 1983       Richmond, Ky.       75         Jan 7, 1984       Dayton, Ohio       62	67 V 52 V 60 V	Feb 24, 2000 Washington, D.C. Feb 2, 2001 UD Arena	77 86 L 58 61 L	Dec 1, 1979 Dayton, Ohio ST / State Tournament	81 64 W
Jan 19, 1983       Richmond, Ky.       75         Jan 7, 1984       Dayton, Ohio       62         Nov 26, 1984       Richmond, Ky.       59	67 V 52 V 60 V 72 I	Feb 24, 2000 Washington, D.C. Feb 2, 2001 UD Arena Jan 11, 2002 UD Arena	77 86 L 58 61 L 57 80 L	ST / State Tournament	81 64 W
Jan 19, 1983     Richmond, Ky.     75       Jan 7, 1984     Dayton, Ohio     62       Nov 26, 1984     Richmond, Ky.     59       Nov 23, 1985     UD Arena     72	67 V 52 V 60 V 72 I 76 I	Feb 24, 2000 Washington, D.C. Feb 2, 2001 UD Arena Jan 11, 2002 UD Arena Feb 15, 2002 Washington, D.C.	77 86 L 58 61 L 57 80 L 56 63 L	ST / State Tournament  Kentucky 3-16	
Jan 19, 1983       Richmond, Ky.       75         Jan 7, 1984       Dayton, Ohio       62         Nov 26, 1984       Richmond, Ky.       59	67 V 52 V 60 V 72 I	Feb 24, 2000 Washington, D.C. Feb 2, 2001 UD Arena Jan 11, 2002 UD Arena	77 86 L 58 61 L 57 80 L	ST / State Tournament  Kentucky 3-16	81 64 W UD Op W/L 40 46 L
Jan 19, 1983     Richmond, Ky.     75       Jan 7, 1984     Dayton, Ohio     62       Nov 26, 1984     Richmond, Ky.     59       Nov 23, 1985     UD Arena     72       Jan 7, 1987     Richmond, Ky.     ot     75	67 V 52 V 60 V 72 I 76 I 78 I	Feb 24, 2000 Washington, D.C. Feb 2, 2001 UD Arena Jan 11, 2002 UD Arena Feb 15, 2002 Washington, D.C. Feb 7, 2003 UD Arena Feb 20, 2003 Washington, D.C. Jan 5, 2004 UD Arena	77 86 L 58 61 L 57 80 L 56 63 L 53 80 L 52 89 L 51 71 L	ST/ State Tournament  Kentucky 3-16 Date Location Mar 10, 1971 Lexington, Ky. Feb 12, 1972 Dayton, Ohio	UD Op W/L 40 46 L 36 45 L
Jan 19, 1983     Richmond, Ky.     75       Jan 7, 1984     Dayton, Ohio     62       Nov 26, 1985     Richmond, Ky.     59       Nov 23, 1985     UD Arena     72       Jan 7, 1987     Richmond, Ky.     ot 75       Jan 5, 1991     UD Arena     84	67 V 52 V 60 V 72 I 76 I 78 I 75 V	Feb 24, 2000 Washington, D.C. Feb 2, 2001 UD Arena Jan 11, 2002 UD Arena Feb 15, 2002 Washington, D.C. Feb 7, 2003 UD Arena Feb 20, 2003 Washington, D.C.	77 86 L 58 61 L 57 80 L 56 63 L 53 80 L 52 89 L	ST/ State Tournament  Kentucky 3-16  Date Location Mar 10, 1971 Lexington, Ky.	UD Op W/L 40 46 L



# •

# **ALL-TIME SERIES RESULTS**



Ш									
ш	Feb 9, 1974	Lexington, Ky.		43	49	L	an 5, 1985 UD Arena 77 39	Nov 30, 1983 UD Arena 98 64	W
ш	Jan 18, 1975	Dayton, Ohio		46	52	L	an 24, 1987 UD Arena 60 55	Dec 14, 1984 Oxford, Ohio ot 75 73	W
ш	Jan 30, 1976	Lexington, Ky.		49	63	L	eb 16, 1987 Milwaukee, Wis. 68 53	Dec 11, 1985 UD Arena 84 55	W
ш	Jan 15, 1977	Dayton, Ohio		66	69	L	an 23, 1988 UD Arena 63 58	Jan 31, 1987 Oxford, Ohio 50 67	L
ш	Dec 21, 1977			64	98	L	eb 27, 1988 Milwaukee, Wis. 69 57	Feb 3, 1988 UD Arena 79 63	W
ш	Dec 17, 1978	Lexington, Ky.	UKIT	72	65	W	Mar 2, 1989 UD Arena 92 72	Dec 19, 1988 Oxford, Ohio 58 67	L
ш	Jan 20, 1984	Lexington, Ky.		59	77	Ĺ	an 11, 1990 UD Arena 70 74	Dec 2, 1989 UD Arena 50 68	L
ш	Jan 9, 1985	Lexington, Ky.		61	69	Ĺ	eb 8, 1990 Milwaukee, Wis. 58 66	Nov 27, 1990 Oxford, Ohio 73 67	W
ш	Jan 14, 1986	UD Arena		64	84	Ĺ	an 10, 1991 Milwaukee, Wis. 70 64	Nov 30, 1991 UD Arena 71 82	Ĺ
ш	Feb 24, 1987	Lexington, Ky.		57	73	Ĺ	eb 7, 1991 UD Arena 89 69	Dec 21, 1992 Oxford, Ohio 50 83	Ĺ
ш	Feb 10, 1988	UD Arena		68	58	W	an 27, 1992 UD Arena 79 90	Dec 11, 1993 UD Arena 60 78	Ĺ
ш				68	95	L	•	The state of the s	Ĺ
ш	Dec 6, 1988	Lexington, Ky.					•		
ш	Dec 30, 1989			58	88	L	Mar 5, 1994 Milwaukee, Wis. 62 103	Dec 2, 1995 UD Arena 77 69	W
ш	Dec 15, 1990			68	95	L	eb 5, 1995 UD Arena 75 82	Nov 25, 1996 Oxford, Ohio 51 57	L
ш	Nov 30, 1996			55	53	W	eb 24, 1995 Milwaukee, Wis. 67 78	Nov 23, 1998 Oxford, Ohio 60 64	L
ш	Dec 6, 1997	Lexington, Ky.		67	73	L	Mar 9, 1995 Milwaukee, Wis. GMC 66 77	Dec 7, 1999 UD Arena 76 46	W
ш	UKIT / University	of Kentucky Invitationa	al Tournam	ent			an 2, 1997 UD Arena 62 73	OAISW / Ohio Association for Intercollegiate Sports for Women	
ш							ec 19, 1997 UD Arena 50 71	Tournament	
ш	La Salle 8-14						lec 6, 1998 UD Arena 59 68		
ш	Date	Location		UD	0p	W/L	ec 4, 1999 Milwaukee, Wis. ot 60 67	Miami (Florida) 0-3	
ш	Jan 16, 1993	Philadelphia, Pa.		67	100	L	ec 5, 2000 UD Arena 62 57		V/L
ш	Feb, 18 1993	UD Arena		81	65	W	ec 16, 2001 Milwaukee, Wis. 63 91	Feb 15, 1981 Miami, Fla. 58 62	L
ш	Jan 27, 1996	UD Arena		66	71	L	lov 24, 2002 UD Arena 80 62	Jan 4, 1986 Miami, Fla. BKC 62 76	L
ш	Feb 17, 1996	Philadelphia, Pa.		50	85	Ĺ	pec 29, 2003 Milwaukee, Wis. 61 73	Dec 3, 1993 Tallahassee, Fla. DC 53 67	L
ш	Jan 12, 1997	Philadelphia, Pa.		70	83	Ĺ	MC / Great Midwest Conference Tournament	BKC / Burger King Classic	
ш	Feb 6, 1997	UD Arena		57	66	Ĺ	mo, areat manest comercine reamanent	DC / Dial Classic	
Ш	Jan 2, 1998	Philadelphia, Pa.		62	70	Ĺ	Marshall 5-0	,	
Ш	Feb 8, 1998	UD Arena		62	74	Ĺ	ate Location UD Op W/	Michigan 5-2	
Ш	Jan 17, 1999	Philadelphia, Pa.		66	61	W	pec 21, 1978 Huntington, W.Va. 77 56		V/L
Ш	,							·	
ш	Feb 14, 1999	UD Arena		62	71	L	eb 4, 1980 Dayton, Ohio 91 74	'	W
ш	Jan 22, 2000	UD Arena		88	58	W	an 10, 1981 Huntington, W.Va. 89 68		W
ш	Feb 3, 2000	Philadelphia, Pa.		64	38	W	eb 13, 1982 Dayton, Ohio 88 41	Feb 20, 1982 Ann Arbor, Mich. ot 79 82	L
ш	Jan 5, 2001	Philadelphia, Pa.	ot	75	72	W	an 15, 1983 Huntington, W.Va. 61 53	Dec 21, 1982 Dayton, Ohio 102 75	W
ш	Feb 10, 2001	UD Arena		66	61	W		Dec 19, 1983 Ann Arbor, Mich. 70 60	W
ш	Jan 20, 2002	UD Arena		82	72	W	laryland 1-1	Nov 24, 1984 UD Arena 71 74	L
ш	Feb 17, 2002	Philadelphia, Pa.	ot	76	77	L	ate Location UD Op W/	Dec 7, 1985 UD Arena 73 69	W
ш	Jan 10, 2003	UD Arena		61	72	L	lov 29, 2000 College Park, Md. 55 69	, ,	
ш		Philadelphia, Pa.		69	70	Ĺ	lov 28, 2001 UD Arena 56 53	Michigan State 2-5	
ш	Feb 8, 2004	UD Arena		62	65	Ĺ	00 00		V/L
ш	Feb 22, 2004	Philadelphia, Pa.		63	81	Ĺ	lassachusetts 3-8	Dec 20, 1985 East Lansing, Mich. 67 79	L
ш				61	67	L			W
ш	Jan 21, 2005	Philadelphia, Pa.						The state of the s	
ш	Feb 13, 2005	UD Arena		75	65	W	eb 21, 1996 UD Arena 53 65	Nov 26, 1988 Boulder, Colo. UCCC 54 80	L
ш							eb 22, 1997 Amherst, Mass. 55 62	Dec 18, 1993 East Lansing, Mich. 62 70	L
ш	Louisville 5-5						an 31, 1998 Amherst, Mass. 67 55	Dec 3, 1994 UD Arena 67 90	L
ш	Date	Location		UD	Op	W/L	an 22, 1999 UD Arena 56 63	Dec 17, 1999 East Lansing, Mich. 68 83	L
ш	Feb 4, 1978	Dayton, Ohio		80	84	L	an 16, 2000 Amherst, Mass. 65 71	Dec 17, 2000 UD Arena 61 57	W
ш	Jan 16, 1979	Dayton, Ohio		81	58	W	an 14, 2001 UD Arena 57 69	UCCC / University of Colorado Coors Classic	
ш	Jan 22, 1980	Louisville, Ky.		85	55	W	eb 25, 2001 Amherst, Mass. 59 55		
ш	Feb 24, 1986			65	53	W	an 31, 2002 Amherst, Mass. ot 58 65	Minnesota 0-2	
ш	Dec 10, 1986			68	76	Ĺ	an 26, 2003 UD Arena 68 60		V/L
ш	Jan 2, 1988	Louisville, Ky.		59	77	Ĺ	an 11, 2004 Amherst, Mass. 68 78		
	Dec 10, 1988				11	W	eb 11, 2005 UD Arena 30 52		
	Dec 10, 1988 Dec 6, 1989				40			Dec 1, 2001 Minneapolis, Minn. 56 83	L
Ш	Dec b. 1989			59	49		eb 11, 2003 OD Aleila 50 52		L
l		Louisville, Ky.		59 54	60	L		Dec 1, 2001       Minneapolis, Minn.       56       83         Dec 30, 2002       UD Arena       64       83	
	Feb 5, 1994	Louisville, Ky. UD Arena		59 54 69	60 54		lemphis 0-5	Dec 1, 2001 Minneapolis, Minn. 56 83 Dec 30, 2002 UD Arena 64 83  Mississippi 0-1	L
		Louisville, Ky. UD Arena		59 54	60	L	<b>1emphis 0-5</b> late Location UD Op W/	Dec 1, 2001   Minneapolis, Minn.   56   83	L V/L
	Feb 5, 1994 Jan 26, 1995	Louisville, Ky. UD Arena Louisville, Ky.		59 54 69	60 54	L	Memphis 0-5         Location         UD         Op         W/           an 27, 1994         UD Arena         62         74	Dec 1, 2001   Minneapolis, Minn.   56   83	L
	Feb 5, 1994	Louisville, Ky. UD Arena Louisville, Ky.		59 54 69 54	60 54 68	L W L	Demphis 0-5         UD         Op W/           late         Location         UD Op W/           an 27, 1994         UD Arena         62 74           eb 24, 1994         Memphis, Tenn.         66 69	Dec 1, 2001   Minneapolis, Minn.   56   83	L V/L
	Feb 5, 1994 Jan 26, 1995 <b>Loyola-Chicago</b> Date	Louisville, Ky. UD Arena Louisville, Ky. 10-8 Location		59 54 69 54 UD	60 54 68 Op	L W L	Memphis 0-5         Location         UD         Op         W/           an 27,1994         UD Arena         62         74           eb 24,1994         Memphis,Tenn.         66         69           dar 9,1994         Cincinnati, Ohio         GMC         57         91	Dec 1, 2001   Minneapolis, Minn.   56   83     Dec 30, 2002   UD Arena   64   83     Mississippi 0-1     Date	L V/L
	Feb 5, 1994 Jan 26, 1995 <b>Loyola-Chicago</b>	Louisville, Ky. UD Arena Louisville, Ky.		59 54 69 54	60 54 68	L W L	Demphis 0-5         UD         Op W/           late         Location         UD Op W/           an 27, 1994         UD Arena         62 74           eb 24, 1994         Memphis, Tenn.         66 69	Dec 1, 2001   Minneapolis, Minn.   56   83	L V/L
	Feb 5, 1994 Jan 26, 1995 <b>Loyola-Chicago</b> Date	Louisville, Ky. UD Arena Louisville, Ky.  10-8 Location Dayton, Ohio		59 54 69 54 UD	60 54 68 Op	L W L	Memphis 0-5         Location         UD         Op         W/           an 27,1994         UD Arena         62         74           eb 24,1994         Memphis,Tenn.         66         69           dar 9,1994         Cincinnati, Ohio         GMC         57         91	Dec 1, 2001   Minneapolis, Minn.   56   83     Dec 30, 2002   UD Arena   64   83      Mississippi 0-1     Date	V/L L
	Feb 5, 1994 Jan 26, 1995 <b>Loyola-Chicago</b> Date Jan 16, 1982	Louisville, Ky. UD Arena Louisville, Ky.  10-8 Location Dayton, Ohio		59 54 69 54 UD 82	60 54 68 Op 68	L W L W/L W	Memphis 0-5         Location         UD         Op         W/           an 27,1994         UD Arena         62         74           eb 24,1994         Memphis,Tenn.         66         69           lar 9, 1994         Cincinnati, Ohio         GMC         57         91           an 20, 1995         Memphis,Tenn.         43         89	Dec 1, 2001   Minneapolis, Minn.   56   83     Dec 30, 2002   UD Arena   64   83      Mississippi 0-1     Date	L V/L L
	Feb 5, 1994 Jan 26, 1995 <b>Loyola-Chicago</b> Date Jan 16, 1982 Feb 12, 1983	Louisville, Ky. UD Arena Louisville, Ky.  10-8 Location Dayton, Ohio Chicago, III. UD Arena		59 54 69 54 UD 82 65	60 54 68 Op 68 63	L W L W/L W W	Memphis 0-5           late         Location         UD         Op         W/           an 27,1994         UD Arena         62         74           eb 24,1994         Memphis,Tenn.         66         69           far 9, 1994         Cincinnati, Ohio         GMC         57         91           an 20, 1995         Memphis, Tenn.         43         89           eb 10, 1995         UD Arena         66         98	Dec 1, 2001   Minneapolis, Minn.   56   83     Dec 30, 2002   UD Arena   64   83	V/L L
	Feb 5, 1994 Jan 26, 1995 <b>Loyola-Chicago</b> Date Jan 16, 1982 Feb 12, 1983 Jan 17, 1985 Feb 15, 1985	Louisville, Ky. UD Arena Louisville, Ky. 10-8 Location Dayton, Ohio Chicago, III. UD Arena Chicago, III.		59 54 69 54 UD 82 65 66 63	60 54 68 0p 68 63 56 70	L W L W/L W W	Memphis 0-5           late         Location         UD         Op         W/           an 27,1994         UD Arena         62         74           eb 24,1994         Memphis,Tenn.         66         69           far 9, 1994         Cincinnati, Ohio         GMC         57         91           an 20, 1995         Memphis, Tenn.         43         89           eb 10, 1995         UD Arena         66         98	Dec 1, 2001   Minneapolis, Minn.   56   83     Dec 30, 2002   UD Arena   64   83      Mississippi 0-1     Date	V/L L
	Feb 5, 1994 Jan 26, 1995 <b>Loyola-Chicago</b> Date Jan 16, 1982 Feb 12, 1983 Jan 17, 1985 Feb 15, 1985 Jan 17, 1986	Louisville, Ky. UD Arena Louisville, Ky. 10-8 Location Dayton, Ohio Chicago, III. UD Arena Chicago, III. Chicago, III.		59 54 69 54 UD 82 65 66 63 71	60 54 68 0p 68 63 56 70 83	L W L W/L W W U L	Memphis 0-5 late Location UD Op W/ an 27, 1994 UD Arena 62 74 eb 24, 1994 Memphis, Tenn. 66 69 Mar 9, 1994 Cincinnati, Ohio GMC 57 91 an 20, 1995 Memphis, Tenn. 43 89 eb 10, 1995 UD Arena 66 98 MMC / Great Midwest Conference Tournament	Dec 1, 2001   Minneapolis, Minn.   56   83     Dec 30, 2002   UD Arena   64   83      Mississippi 0-1     Date   Location   UD   Op   W     Nov 25, 1994   Bowling Green, Ky.   BGBC   42   76     BGBC / Bowling Green Bank Classic   Wississippi State 1-0     Date   Location   UD   Op   W     Dec 28, 1981   Miami, Fla.   HCC   66   64     HCC / Hurricane Christmas Classic   67     HCC / HURRICANE CLASSIC   67     HCC / HURRI	V/L L
	Feb 5, 1994 Jan 26, 1995 <b>Loyola-Chicago</b> Date Jan 16, 1982 Feb 12, 1983 Jan 17, 1985 Feb 15, 1985 Jan 17, 1986 Feb 14, 1986	Louisville, Ky. UD Arena Louisville, Ky.  10-8 Location Dayton, Ohio Chicago, III. UD Arena Chicago, III. UD Arena UD Arena		59 54 69 54 UD 82 65 66 63 71 68	60 54 68 0p 68 63 56 70 83 64	L W L W/L W W L L	Name	Dec 1, 2001   Minneapolis, Minn.   56   83     Dec 30, 2002   UD Arena   64   83	V/L L V/L W
	Feb 5, 1994 Jan 26, 1995 <b>Loyola-Chicago</b> Date Jan 16, 1982 Feb 12, 1983 Jan 17, 1985 Feb 15, 1985 Jan 17, 1986 Feb 14, 1986 Jan 14, 1989	Louisville, Ky. UD Arena Louisville, Ky.  10-8 Location Dayton, Ohio Chicago, III. UD Arena Chicago, III. UD Arena Chicago, III.		59 54 69 54 UD 82 65 66 63 71 68 76	60 54 68 0p 68 63 56 70 83 64 78	W/L W W W W L L	Nemphis 0-5	Dec 1, 2001   Minneapolis, Minn.   56   83     Dec 30, 2002   UD Arena   64   83	V/L L V/L W
	Feb 5, 1994 Jan 26, 1995 <b>Loyola-Chicago</b> Date Jan 16, 1982 Feb 12, 1983 Jan 17, 1985 Feb 15, 1985 Jan 17, 1986 Feb 14, 1986 Jan 14, 1989 Feb 11, 1989	Louisville, Ky. UD Arena Louisville, Ky.  10-8 Location Dayton, Ohio Chicago, III. UD Arena Chicago, III. Chicago, III. UD Arena Chicago, III. UD Arena Chicago, III. UD Arena Chicago, III. UD Arena	۸۵	59 54 69 54 UD 82 65 66 63 71 68 76 69	60 54 68 0p 68 63 56 70 83 64 78 73	L W L W/L W W L L L	Name	Dec 1, 2001   Minneapolis, Minn.   56   83     Dec 30, 2002   UD Arena   64   83	V/L L V/L W
	Feb 5, 1994 Jan 26, 1995 Loyola-Chicago Date Jan 16, 1982 Feb 12, 1983 Jan 17, 1985 Feb 15, 1985 Jan 17, 1986 Feb 14, 1986 Jan 14, 1989 Feb 11, 1989 Jan 13, 1990	Louisville, Ky. UD Arena Louisville, Ky.  10-8 Location Dayton, Ohio Chicago, III. UD Arena Chicago, III. UD Arena Chicago, III. UD Arena UD Arena UD Arena	ot	59 54 69 54 UD 82 65 66 63 71 68 76 69 73	60 54 68 0p 68 63 56 70 83 64 78 73 68	L W L W/L W W L L W	Nemphis 0-5	Dec 1, 2001   Minneapolis, Minn.   56   83     Dec 30, 2002   UD Arena   64   83	V/L L V/L W
	Feb 5, 1994 Jan 26, 1995 Loyola-Chicago Date Jan 16, 1982 Feb 12, 1983 Jan 17, 1985 Feb 15, 1985 Jan 17, 1986 Feb 14, 1986 Jan 14, 1989 Jan 13, 1990 Feb 10, 1990	Louisville, Ky. UD Arena Louisville, Ky.  10-8 Location Dayton, Ohio Chicago, III. UD Arena Chicago, III. UD Arena Chicago, III. UD Arena UD Arena UD Arena UD Arena Chicago, III.	ot	59 54 69 54 UD 82 65 66 63 71 68 76 69 73 58	60 54 68 0p 68 63 56 70 83 64 78 73 68 67	W/L W/L W W L L W L L	Nemphis 0-5   Location   UD	Dec 1, 2001   Minneapolis, Minn.   56   83     Dec 30, 2002   UD Arena   64   83	L V/L L W
	Feb 5, 1994 Jan 26, 1995 <b>Loyola-Chicago</b> Date Jan 16, 1982 Feb 12, 1983 Jan 17, 1985 Feb 15, 1985 Jan 17, 1986 Feb 14, 1989 Jan 14, 1989 Jan 13, 1990 Feb 10, 1990 Jan 12, 1991	Louisville, Ky. UD Arena Louisville, Ky.  10-8 Location Dayton, Ohio Chicago, III. UD Arena Chicago, III. UD Arena Chicago, III. UD Arena UD Arena Chicago, III. UD Arena Chicago, III. UD Arena Chicago, III. UD Arena Chicago, III.	ot	59 54 69 54 UD 82 65 66 63 71 68 76 69 73 58	60 54 68 0p 68 63 56 70 83 64 78 73 68 67 61	W/L W/L W W U L U W U U W U U W U U W U W U U W U W	Name	Dec 1, 2001   Minneapolis, Minn.   56   83     Dec 30, 2002   UD Arena   64   83	L V/L UV/L W
	Feb 5, 1994 Jan 26, 1995 <b>Loyola-Chicago</b> Date Jan 16, 1982 Feb 12, 1983 Jan 17, 1985 Feb 15, 1985 Jan 17, 1986 Feb 14, 1989 Jan 14, 1989 Jan 13, 1990 Feb 10, 1990 Jan 12, 1991 Feb 9, 1991	Louisville, Ky. UD Arena Louisville, Ky.  10-8 Location Dayton, Ohio Chicago, III. UD Arena UD Arena UD Arena UD Arena UD Arena Chicago, III. UD Arena	ot	59 54 69 54 UD 82 65 66 63 71 68 76 69 73 58 66 69	60 54 68 0p 68 63 56 70 83 64 78 73 68 67 61 85	W/L W/L W W L L W L W L W L	Nemphis 0-5	Dec 1, 2001   Minneapolis, Minn.   56   83     Dec 30, 2002   UD Arena   64   83	L V/L L W
	Feb 5, 1994 Jan 26, 1995 Loyola-Chicago Date Jan 16, 1982 Feb 12, 1983 Jan 17, 1985 Feb 15, 1985 Jan 17, 1986 Feb 14, 1986 Jan 14, 1989 Feb 11, 1989 Jan 13, 1990 Feb 10, 1990 Jan 12, 1991 Feb 9, 1991 Jan 23, 1992	Louisville, Ky. UD Arena Louisville, Ky.  10-8 Location Dayton, Ohio Chicago, III. UD Arena Chicago, III. UD Arena Chicago, III. UD Arena UD Arena Chicago, III. UD Arena	ot	59 54 69 54 UD 82 65 66 63 71 68 76 69 73 58 66 69 60	60 54 68 0p 68 63 56 70 83 64 78 73 68 67 61 85 61	W/L W W L L W L L W L L L W L L L W L L L W L L W L L W L L W L L W L L W L L W L L W L L L W L L L W L L L W L L L W L L L W L L L W L L L W L L L W L L L W L L L W L L L W L L L W L L L W M L L L W M L L L W M L L L W M L L L W M L L L W M L L L W M L L L W M L L L W M L L L W M L L L W M L L L W M L L L W M L L L W M L L L W M L L L W M L L M M M M	Nemphis 0-5	Dec 1, 2001   Minneapolis, Minn.   56   83     Dec 30, 2002   UD Arena   64   83	L V/L UV/L W
	Feb 5, 1994 Jan 26, 1995 Loyola-Chicago Date Jan 16, 1982 Feb 12, 1983 Jan 17, 1985 Feb 15, 1985 Jan 17, 1986 Feb 14, 1986 Jan 14, 1989 Jan 13, 1990 Feb 10, 1990 Jan 12, 1991 Jan 23, 1992 Feb 20, 1992	Louisville, Ky. UD Arena Louisville, Ky.  10-8 Location Dayton, Ohio Chicago, III. UD Arena Chicago, III. UD Arena Chicago, III. UD Arena UD Arena Chicago, III. UD Arena	ot	59 54 69 54 UD 82 65 66 63 71 68 76 69 73 58 66 69	60 54 68 0p 68 63 56 70 83 64 73 68 67 61 85 61 61	W/L W W L L W L L W L L L L L L L	Nemphis 0-5	Dec 1, 2001   Minneapolis, Minn.   56   83     Dec 30, 2002   UD Arena   64   83	L V/L UV/L W
	Feb 5, 1994 Jan 26, 1995 Loyola-Chicago Date Jan 16, 1982 Feb 12, 1983 Jan 17, 1985 Feb 15, 1985 Jan 17, 1986 Feb 14, 1986 Jan 14, 1989 Feb 11, 1989 Jan 13, 1990 Feb 10, 1990 Jan 12, 1991 Feb 9, 1991 Jan 23, 1992	Louisville, Ky. UD Arena Louisville, Ky.  10-8 Location Dayton, Ohio Chicago, III. UD Arena Chicago, III. UD Arena Chicago, III. UD Arena UD Arena Chicago, III. UD Arena	ot	59 54 69 54 UD 82 65 66 63 71 68 76 69 73 58 66 69 60	60 54 68 0p 68 63 56 70 83 64 78 73 68 67 61 85 61	W/L W W L L W L L W L L L W L L L W L L L W L L W L L W L L W L L W L L W L L W L L W L L L W L L L W L L L W L L L W L L L W L L L W L L L W L L L W L L L W L L L W L L L W L L L W L L L W M L L L W M L L L W M L L L W M L L L W M L L L W M L L L W M L L L W M L L L W M L L L W M L L L W M L L L W M L L L W M L L L W M L L L W M L L L W M L L M M M M	Nemphis 0-5	Dec 1, 2001   Minneapolis, Minn.   56   83     Dec 30, 2002   UD Arena   64   83	L V/L UV/L W
	Feb 5, 1994 Jan 26, 1995 Loyola-Chicago Date Jan 16, 1982 Feb 12, 1983 Jan 17, 1985 Feb 15, 1985 Jan 17, 1986 Feb 14, 1986 Jan 14, 1989 Jan 13, 1990 Feb 10, 1990 Jan 12, 1991 Jan 23, 1992 Feb 20, 1992	Louisville, Ky. UD Arena Louisville, Ky.  10-8 Location Dayton, Ohio Chicago, III. UD Arena Chicago, III. UD Arena Chicago, III. UD Arena UD Arena Chicago, III. UD Arena UD Arena Chicago, III. UD Arena UD Arena Chicago, III. UD Arena UD Arena UD Arena Chicago, III.	ot	59 54 69 54 UD 82 65 66 63 71 68 73 58 66 69 60 50	60 54 68 0p 68 63 56 70 83 64 73 68 67 61 85 61 61	W/L W W L L W L L W L L L L L L L	Nemphis 0-5	Dec 1, 2001   Minneapolis, Minn.   56   83     Dec 30, 2002   UD Arena   64   83	L V/L UV/L W
	Feb 5, 1994 Jan 26, 1995  Loyola-Chicago Date Jan 16, 1982 Feb 12, 1983 Jan 17, 1985 Feb 15, 1985 Jan 17, 1986 Feb 14, 1986 Jan 14, 1989 Feb 11, 1989 Jan 13, 1990 Feb 10, 1990 Jan 12, 1991 Feb 9, 1991 Jan 23, 1992 Feb 20, 1992 Jan 28, 1993 Mar 6, 1993	Louisville, Ky. UD Arena Louisville, Ky.  10-8 Location Dayton, Ohio Chicago, III. UD Arena Chicago, III. UD Arena Chicago, III. UD Arena UD Arena UD Arena UD Arena UD Arena Chicago, III. Chicago, III. Chicago, III. UD Arena UD Arena UD Arena Chicago, III. UD Arena Chicago, III. Chicago, III. UD Arena UD Arena UD Arena Chicago, III.	ot	59 54 69 54 UD 82 65 66 63 71 68 76 69 60 50 84	60 54 68 0p 68 63 56 70 83 64 78 73 68 67 61 85 61 61 80	W/L W/L W W L L W L W L W L W L	Nemphis 0-5   Nate   Location   UD   Op   W/	Dec 1, 2001   Minneapolis, Minn.   56   83     Dec 30, 2002   UD Arena   64   83	L V/L L W/L W
	Feb 5, 1994 Jan 26, 1995  Loyola-Chicago Date Jan 16, 1982 Feb 12, 1983 Jan 17, 1985 Feb 15, 1985 Jan 17, 1986 Feb 14, 1986 Jan 14, 1989 Jan 13, 1990 Feb 10, 1990 Jan 12, 1991 Feb 9, 1991 Jan 23, 1992 Feb 20, 1992 Jan 28, 1993 Nov 17, 1998	Louisville, Ky. UD Arena Louisville, Ky.  10-8 Location Dayton, Ohio Chicago, III. UD Arena Chicago, III. UD Arena Chicago, III. UD Arena Chicago, III. UD Arena	ot	59 54 69 54 UD 82 65 66 63 71 68 76 69 73 58 66 69 50 84 70 84	60 54 68 0p 68 63 56 70 83 64 77 61 85 61 61 80 63 63	W/L W W W L L W L W L L W W L L L W W W W	Nemphis 0-5	Dec 1, 2001   Minneapolis, Minn.   56   83     Dec 30, 2002   UD Arena   64   83	L V/L V/L W V/L L V/L W V/L U V/L W
	Feb 5, 1994 Jan 26, 1995  Loyola-Chicago Date Jan 16, 1982 Feb 12, 1983 Jan 17, 1985 Feb 15, 1985 Jan 17, 1986 Feb 14, 1986 Jan 14, 1989 Feb 11, 1989 Jan 13, 1990 Feb 10, 1990 Jan 12, 1991 Feb 9, 1991 Jan 23, 1992 Feb 20, 1992 Jan 28, 1993 Mar 6, 1993	Louisville, Ky. UD Arena Louisville, Ky.  10-8 Location Dayton, Ohio Chicago, III. UD Arena Chicago, III. UD Arena Chicago, III. UD Arena Chicago, III. UD Arena	ot	59 54 69 54 UD 82 65 66 63 71 68 76 69 73 58 66 69 50 84 70	60 54 68 0p 68 63 65 67 0 83 64 78 73 61 61 85 61 61 80 63	W/L W/L W W L L W L W L W U W W W W W W W W W	Nemphis 0-5	Dec 1, 2001   Minneapolis, Minn.   56   83     Dec 30, 2002   UD Arena   64   83	L  V/L  W  V/L  V/L  W  L
	Feb 5, 1994 Jan 26, 1995  Loyola-Chicago Date Jan 16, 1982 Feb 12, 1983 Jan 17, 1985 Feb 15, 1985 Jan 17, 1986 Feb 14, 1986 Jan 14, 1989 Jan 13, 1990 Feb 10, 1990 Jan 12, 1991 Jan 23, 1992 Feb 20, 1992 Jan 28, 1993 Mar 6, 1993 Nov 17, 1998 Jan 2, 2000	Louisville, Ky. UD Arena Louisville, Ky.  10-8 Location Dayton, Ohio Chicago, III. UD Arena Chicago, III. UD Arena Chicago, III. UD Arena Chicago, III. UD Arena	ot	59 54 69 54 UD 82 65 66 63 71 68 76 69 73 58 66 69 50 84 70 84	60 54 68 0p 68 63 56 70 83 64 77 61 85 61 61 80 63 63	W/L W W W L L W L W L L W W L L L W W W W	Nemphis 0-5	Dec 1, 2001   Minneapolis, Minn.   56   83     Dec 30, 2002   UD Arena   64   83     Mississippi 0-1   Date   Location   UD   Op   W     BGBC / Bowling Green Bank Classic   Mississippi State 1-0     Date   Location   UD   Op   W     Dec 28, 1981   Miami, Fla.   HCC   66   64     HCC / Hurricane Christmas Classic     Missouri 0-1   Date   Location   UD   Op   W     Dec 31, 1992   UD Arena   57   68     Monmouth 0-1   Date   Location   UD   Op   W     Dec 28, 1982   Miami, Fla.   DC   65   76     DC / Dial Classic   DC   Date   Location   Dec 28, 1982   Miami, Fla.   DC   65   76     DC / Dial Classic   DC   Date   Location   Dec 28, 1982   Miami, Fla.   DC   65   76     Date   Location   UD   Op   W     Dec 28, 1982   Miami, Fla.   DC   65   76     DC / Dial Classic   DC   Date   Location   UD   Op   W     Table   Location   UD   Op   W     Ta	L  V/L  W/L  V/L  W  W  W  W  W
	Feb 5, 1994 Jan 26, 1995  Loyola-Chicago Date Jan 16, 1982 Feb 12, 1983 Jan 17, 1985 Feb 15, 1985 Jan 17, 1986 Feb 14, 1986 Jan 14, 1989 Jan 13, 1990 Feb 10, 1990 Jan 12, 1991 Feb 9, 1991 Jan 23, 1992 Feb 20, 1992 Jan 28, 1993 Mar 6, 1993 Nov 17, 1998 Jan 2, 2000  Manhattan 1-0	Louisville, Ky. UD Arena Louisville, Ky.  10-8 Location Dayton, Ohio Chicago, III. UD Arena Chicago, III. UD Arena Chicago, III. UD Arena Chicago, IIII. UD Arena	ot	59 54 69 54 UD 82 65 66 63 71 68 76 69 73 58 66 69 60 50 84 70 84 84 84	60 54 68 0p 68 63 566 70 83 64 78 73 61 85 61 80 63 60 74	W/L W W W L L W L L W W W W W W W W W W	Nemphis 0-5	Dec 1, 2001   Minneapolis, Minn.   56   83     Dec 30, 2002   UD Arena   64   83	L V/L V/L W V/L L W/L W W W
	Feb 5, 1994 Jan 26, 1995  Loyola-Chicago Date Jan 16, 1982 Feb 12, 1983 Jan 17, 1985 Feb 15, 1985 Jan 17, 1986 Feb 14, 1989 Jan 13, 1990 Feb 10, 1990 Jan 12, 1991 Feb 9, 1991 Jan 23, 1992 Feb 20, 1992 Jan 28, 1993 Mar 6, 1993 Nov 17, 1998 Jan 2, 2000  Manhattan 1-0 Date	Louisville, Ky. UD Arena Louisville, Ky.  10-8 Location Dayton, Ohio Chicago, III. UD Arena Chicago, III. UD Arena Chicago, III. UD Arena Chicago, III. UD Arena		59 54 69 54 UD 82 65 66 66 371 68 76 69 60 50 84 70 84 84	60 54 68 0p 68 63 56 70 70 83 64 78 73 68 67 61 85 61 61 61 63 63 64 74	W/L W W W L L W W L L L W W W W W W W W	Nemphis 0-5	Dec 1, 2001   Minneapolis, Minn.   56   83     Dec 30, 2002   UD Arena   64   83	L V/L W V/L W V/L W W W W
	Feb 5, 1994 Jan 26, 1995  Loyola-Chicago Date Jan 16, 1982 Feb 12, 1983 Jan 17, 1985 Feb 15, 1985 Jan 17, 1986 Feb 14, 1986 Jan 14, 1989 Feb 11, 1989 Jan 13, 1990 Feb 10, 1990 Jan 12, 1991 Jan 23, 1992 Feb 20, 1992 Jan 28, 1993 Mar 6, 1993 Nov 17, 1998 Jan 2, 2000  Manhattan 1-0 Date Dec 6, 1992	Louisville, Ky. UD Arena Louisville, Ky.  10-8 Location Dayton, Ohio Chicago, III. UD Arena Chicago, III. UD Arena Chicago, III. UD Arena UD Arena UD Arena UD Arena Chicago, III. UD Arena UD Arena UD Arena Chicago, III. UD Arena Chicago, III.	ot	59 54 69 54 UD 82 65 66 63 71 68 76 69 73 58 66 69 60 50 84 70 84 84 84	60 54 68 0p 68 63 566 70 83 64 78 73 61 85 61 80 63 60 74	W/L W W W L L W L L W W W W W W W W W W	Nemphis 0-5	Dec 1, 2001   Minneapolis, Minn.   56   83     Dec 30, 2002   UD Arena   64   83	L
	Feb 5, 1994 Jan 26, 1995  Loyola-Chicago Date Jan 16, 1982 Feb 12, 1983 Jan 17, 1985 Feb 15, 1985 Jan 17, 1986 Feb 14, 1986 Jan 14, 1989 Feb 11, 1989 Jan 13, 1990 Feb 10, 1990 Jan 12, 1991 Jan 23, 1992 Feb 20, 1992 Jan 28, 1993 Mar 6, 1993 Nov 17, 1998 Jan 2, 2000  Manhattan 1-0 Date Dec 6, 1992	Louisville, Ky. UD Arena Louisville, Ky.  10-8 Location Dayton, Ohio Chicago, III. UD Arena Chicago, III. UD Arena Chicago, III. UD Arena Chicago, III. UD Arena		59 54 69 54 UD 82 65 66 66 371 68 76 69 60 50 84 70 84 84	60 54 68 0p 68 63 56 70 70 83 64 78 73 68 67 61 85 61 61 61 63 63 64 74	W/L W W W L L W W L L L W W W W W W W W	Nemphis 0-5   Nemphis 0-5   Nemphis 0-5   Nemphis 0-7	Dec 1, 2001   Minneapolis, Minn.   56   83     Dec 30, 2002   UD Arena   64   83	L  V/L  W  V/L  W  W  W  W  L  L
	Feb 5, 1994 Jan 26, 1995  Loyola-Chicago Date Jan 16, 1982 Feb 12, 1983 Jan 17, 1985 Feb 15, 1985 Jan 17, 1986 Feb 14, 1986 Jan 14, 1989 Jan 13, 1990 Feb 10, 1990 Jan 12, 1991 Feb 9, 1991 Jan 23, 1992 Feb 20, 1992 Jan 28, 1993 Mar 6, 1993 Nov 17, 1998 Jan 2, 2000  Manhattan 1-0 Date Dec 6, 1992 SCC / Syracuse	Louisville, Ky. UD Arena Louisville, Ky.  10-8 Location Dayton, Ohio Chicago, III. UD Arena Chicago, III. UD Arena Chicago, III. UD Arena UD Arena UD Arena Chicago, III. UD Arena Chicago, III. UD Arena UD Arena Chicago, III. UD Arena Chicago, III. UD Arena Chicago, III. Location Syracuse, N.Y. e Carrier Classic		59 54 69 54 UD 82 65 66 66 371 68 76 69 60 50 84 70 84 84	60 54 68 0p 68 63 56 70 70 83 64 78 73 68 67 61 85 61 61 61 63 63 64 74	W/L W W W L L W W L L L W W W W W W W W	Nemphis 0-5     Nemphis 7-5   Nemphis 7-7   Nemphis 7-7	Dec 1, 2001   Minneapolis, Minn.   56   83     Dec 30, 2002   UD Arena   64   83	V/L V/L W W W L L W
	Feb 5, 1994 Jan 26, 1995  Loyola-Chicago Date Jan 16, 1982 Feb 12, 1983 Jan 17, 1985 Feb 15, 1985 Jan 17, 1986 Feb 14, 1986 Jan 14, 1989 Feb 11, 1989 Jan 13, 1990 Feb 10, 1990 Jan 12, 1991 Jan 23, 1992 Feb 20, 1992 Jan 28, 1993 Mar 6, 1993 Nov 17, 1998 Jan 2, 2000  Manhattan 1-0 Date Dec 6, 1992	Louisville, Ky. UD Arena Louisville, Ky.  10-8 Location Dayton, Ohio Chicago, III. UD Arena Chicago, III. UD Arena Chicago, III. UD Arena Chicago, III. UD Arena		59 54 69 66 63 71 68 76 69 73 58 66 69 60 50 84 70 84 84	60 54 68 0p 68 63 56 70 70 83 64 78 73 68 67 61 85 61 61 61 63 63 64 74	W/L W W W L L W W L L L W W W W W W W W	Nate	Dec 1, 2001   Minneapolis, Minn.   56   83     Dec 30, 2002   UD Arena   64   83	L  V/L  W/L  W/L  W  W  W  W  W  W  W  W
	Feb 5, 1994 Jan 26, 1995  Loyola-Chicago Date Jan 16, 1982 Feb 12, 1983 Jan 17, 1985 Feb 15, 1985 Jan 17, 1986 Feb 14, 1986 Jan 14, 1989 Jan 13, 1990 Feb 10, 1990 Jan 12, 1991 Feb 9, 1991 Jan 23, 1992 Feb 20, 1992 Jan 28, 1993 Mar 6, 1993 Nov 17, 1998 Jan 2, 2000  Manhattan 1-0 Date Dec 6, 1992 SCC / Syracuse	Louisville, Ky. UD Arena Louisville, Ky.  10-8 Location Dayton, Ohio Chicago, III. UD Arena Chicago, III. UD Arena Chicago, III. UD Arena UD Arena UD Arena Chicago, III. UD Arena Chicago, III. UD Arena UD Arena Chicago, III. UD Arena Chicago, III. UD Arena Chicago, III. Location Syracuse, N.Y. e Carrier Classic		59 54 69 54 UD 82 65 66 66 371 68 76 69 60 50 84 70 84 84	60 54 68 0p 68 63 56 70 83 64 77 61 85 61 61 63 60 74	W/L W W W L L W W L L L W W W W W W W W	Nemphis 0-5     Nemphis 7-5   Nemphis 7-7   Nemphis 7-7	Dec 1, 2001   Minneapolis, Minn.   56   83     Dec 30, 2002   UD Arena   64   83	V/L V/L W W W L L W
	Feb 5, 1994 Jan 26, 1995  Loyola-Chicago Date Jan 16, 1982 Feb 12, 1983 Jan 17, 1985 Feb 15, 1985 Jan 17, 1986 Feb 14, 1986 Jan 14, 1989 Jan 13, 1990 Feb 10, 1990 Jan 12, 1991 Feb 9, 1991 Jan 23, 1992 Feb 20, 1992 Jan 28, 1993 Mar 6, 1993 Nov 17, 1998 Jan 2, 2000  Manhattan 1-0 Date Dec 6, 1992 SCC / Syracuse Marquette 12-Date	Louisville, Ky. UD Arena Louisville, Ky.  10-8 Location Dayton, Ohio Chicago, III. UD Arena Chicago, III. UD Arena Chicago, III. UD Arena UD Arena Chicago, III. UD Arena		59 54 69 66 63 71 68 76 69 73 58 66 69 60 50 84 84 84	60 54 68 0p 68 63 56 70 83 64 77 61 61 80 63 60 74 0p 70	W/L W W L L W L L W W W W W W W W W W W	Nemphis 0-5	Dec 1, 2001   Minneapolis, Minn.   56   83     Dec 30, 2002   UD Arena   64   83	L  V/L  W/L  W/L  W  W  W  W  W  W  W  W
	Feb 5, 1994 Jan 26, 1995  Loyola-Chicago Date Jan 16, 1982 Feb 12, 1983 Jan 17, 1985 Feb 15, 1985 Jan 17, 1986 Feb 14, 1986 Jan 14, 1989 Jan 13, 1990 Feb 10, 1990 Jan 12, 1991 Jan 23, 1992 Feb 20, 1992 Jan 28, 1993 Mar 6, 1993 Mar 6, 1993 Mor 17, 1998 Jan 27, 2000  Manhattan 1-0 Date Dec 6, 1992 SCC / Syracuse Marquette 12-Date Feb 5, 1983	Louisville, Ky. UD Arena Louisville, Ky.  10-8 Location Dayton, Ohio Chicago, III. UD Arena Chicago, III. UD Arena Chicago, III. UD Arena Chicago, III. UD Arena		59 54 69 66 63 71 68 76 69 73 58 66 69 60 50 84 70 84 84	60 54 68 0p 68 63 56 70 83 64 77 61 85 61 61 63 60 74	W/L W W L L W L L W W W W W W W W W W W	Nemphis 0-5   Nemphis 0-5   Nemphis 0-7	Dec 1, 2001   Minneapolis, Minn.   56   83     Dec 30, 2002   UD Arena   64   83	L  V/L  W/L  W/L  W  W  W  W  W  W  W  W







# **ALL-TIME SERIES RESULTS**

Niagara 1-0					
Date	Location		UD	Op	W/L
Mar 22, 1979		AIAW	76	57	W
	tion for Intercollegiate	Athletics fo	r Wom	en	
Tournament					
North Carolina	-Greensboro 1-0				
Date	Location		UD	Op	W/L
Dec 30, 1993	UD Arena		82	65	W
North Carolina	State 0-1				
Date	Location		UD	Op	W/L
Nov 25, 1989 SC / Sunshine		SC	66	105	L
SC/ Surisilile	Classic				
Northern Illinoi	s 2-3				
Date	Location		UD	0p	W/L
Feb 11, 1987 Jan 30, 1988			66 78	73 75	L W
Feb 29, 1988			61	99	Ľ
Dec 8, 2001			52	61	L
Dec 15, 2002	UD Arena		78	67	W
Northwestern 2	0.3				
Date	Location		UD	Ор	W/L
Jan 26, 1980	Evanston, III.		64	67	L
Jan 24, 1981	Dayton, Ohio		74	71	W
Jan 23, 1982 Dec 17, 2002		ot	59 56	75 49	L W
Nov 26, 2003	,	Ü	47	49	L
			-	-	٠
Notre Dame 6- Date			UD	0	\A/ /I
Mar 6, 1983	Location Notre Dame, Ind.		64	Ор 68	W/L L
Mar 3, 1984	UD Arena		57	63	Ĺ
Feb 5, 1985	UD Arena		66	81	L
Mar 6, 1985	Notre Dame, Ind.		57	72	L
Feb 5, 1986 Mar 8, 1986	Notre Dame, Ind. UD Arena		61 62	58 88	W L
Jan 28, 1987	Notre Dame, Ind.		55	54	W
Mar 7, 1987	UD Arena		48	59	L
Feb 13, 1988			58	60	L
Mar 12, 1988 Jan 28, 1989	UD Arena Notre Dame, Ind.		64 57	77 72	L L
Feb 23, 1989	UD Arena		67	55	W
Jan 23, 1990			60	85	Ĺ
Mar 1, 1990	Notre Dame, Ind.		47	76	L
Mar 9, 1990	UD Arena	MCC	59 49	67 79	L L
Jan 21, 1991 Feb 28, 1991			79	76	W
Mar 8, 1991	UD Arena	MCC	61	68	L
Jan 9, 1992	Notre Dame, Ind.	2ot	70	76	L
Feb 8, 1992	UD Arena	MOO	63	62	W
Mar 12, 1992 Jan 7, 1993	Cincinnati, Ohio UD Arena	MCC	55 60	74 72	L
Feb 13, 1993	Notre Dame, Ind.		80	92	Ĺ
Mar 8, 1993	Notre Dame, Ind.	MCC	78	74	W
Jan 4, 1994	UD Arena		55	63	L
Jan 2, 1995 Dec 13, 2003	Notre Dame, Ind. Notre Dame, Ind.		63 41	80 78	L L
Dec 9, 2004	UD Arena		39	65	Ĺ
MCC / Midweste	ern Collegiate Confere	nce Tourna	ment		
Oakland 1-0					
Date	Location		UD	Ор	W/L
Mar 12, 1983	Oakland, Mich.	NCAA	73	72	W
NCAA / NCAA D	ivision II Tournament				
Ohio 10-3				_	
Date Mar 27 1971	Location Dayton Ohio	ST	UD 44	Ор 36	W/L W
Mar 27, 1971 Jan 17, 1975	Dayton, Ohio Dayton, Ohio	51	58	36 41	W
Jan 24, 1976	Athens, Ohio		63	66	Ľ
Jan 22, 1977	Dayton, Ohio		78	60	W
Feb 15, 1978	Athens, Ohio		106	63	W
Jan 20, 1979 Jan 19, 1980	Dayton, Ohio Athens, Ohio		76 83	63 62	W
Dec 13, 1980	Dayton, Ohio		92	73	W
Feb 27, 1982	Athens, Ohio		64	68	L
Jan 3, 1983	Dayton, Ohio		81	76	W
Dec 7, 1983 Jan 4, 1993	Athens, Ohio UD Arena		85 61	82 45	W
Dec 22, 1993	Athens, Ohio		61	72	L
ST / State Tourn					

101

			117		
Ohio State 3-1 Date Feb 4, 1969	O Location Columbus, Ohio		UD 48	0p 54	W/L L
Feb 7, 1970 Feb 6, 1971 Feb 5, 1972	Dayton, Ohio Columbus, Ohio Dayton, Ohio		50 46 27 42	62 40 35	L W L
Feb 3, 1973 Feb 28, 1975 Feb 19, 1979 Feb 2, 1980	Columbus, Ohio Ada, Ohio Columbus, Ohio Dayton, Ohio	OAISW	36 60 89	82 70 68 53	L L W
Feb 28, 1981 Jan 12, 1982 Dec 4, 1982	Columbus, Ohio Dayton, Ohio Columbus, Ohio Columbus, Ohio		78 61 57 67	73 68 90 85	W L L
Nov 25, 1991 Dec 4, 2004 OAISW / Ohio A	UD Arena ssociation for Interco	ollegiate Spo	42	75	L
<b>Oklahoma 0-1</b> Date Jan 3, 1986 BKC / Burger K	Location Miami, Fla. ing Classic	ВКС	UD 46	Op 64	W/L L
Old Dominion O Date Dec 29, 1987	Location	RRC	UD 55	Ор 79	W/L L
RRC / Reebok I	Roundball Classic				
Date Dec 20, 2003 BC / Buckeye 0	Location Columbus, Ohio Classic	ВС	UD 69	Ор 90	W/L L
Pittsburgh 1-0 Date Dec 30, 1982 DC / Dial Class	Location Miami, Fla.	DC	UD 71	Op 61	W/L W
Princeton 0-1 Date Dec 21, 1998	Location UD Arena		UD 44	Ор 57	W/L L
Purdue 5-4 Date Feb 2, 1979 Jan 17, 1980 Jan 7, 1981 Jan 2, 1982 Nov 27, 1982 Nov 26, 1983 Dec 13, 1986 Dec 28, 1988 Nov 19, 1999	Location West Lafayette, Ind Dayton, Ohio West Lafayette, Ind Dayton, Ohio West Lafayette, Ind Dayton, Ohio West Lafayette, Ind UD Arena UD Arena		UD 67 85 65 71 69 81 60 53 58	0p 56 55 62 68 71 68 98 90 60	W/L W W W L W L
<b>Quinnipiac 1-0</b> Date Nov 21, 1998	Location UD Arena		UD 66	Op 44	W/L W
Radford 1-0 Date Dec 5, 1992 SCC / Syracuse	Location Syracuse, N.Y, e Carrier Classic	2ot SCC	UD 92	Op 90	W/L W
Rhode Island 8 Date Jan 15, 1996 Feb 19, 1997 Jan 29, 1998	Location Kingston, R.I. UD Arena Kingston, R.I.		UD 72 83 82	Op 87 55 69	W/L L W
Jan 24, 1999 Jan 14, 2000 Jan 12, 2001 Feb 23, 2001 Jan 17, 2002	UD Arena Kingston, R.I. UD Arena Kingston, R.I. Kingston, RI		95 89 82 64 91	75 65 74 59 84	W W W W
Jan 24, 2003 Mar 6, 2003 Jan 23, 2004 Mar 5, 2004 Jan 16, 2005	UD Arena Kingston, R.I. Kingston, R.I. Philadelphia, Pa. Frericks Center	A10 A10	56 57 43 49 66	53 62 48 69 61	W L L W
A10 / Atlantic 1  Rice 1-1  Date	O Conference Tourna  Location	ament	UD	Ор	W/L
Dec 20, 1986 Nov 29, 1994	Berkeley, Calif. UD Arena Invitational Tourname	CIT ent	63 79	72 59	L W

Richmond 2-6				
Date	Location		UD	Op W/L
Jan 17, 2002	Richmond, Va.		91	84 W
Feb 22, 2002			87 60	89 L 79 L
Jan 19, 2003 Feb 9, 2003	Richmond, Va. UD Arena		61	79 L 59 W
Jan 3, 2004	UD Arena		51	66 L
Feb 13, 2004			44	67 L
Jan 7, 2005			57	65 L
Feb 27, 2005	UD Arena	ot	77	78 L
Robert Morris			ш	0- 14/4
Date	Location		UD 97	Op W/L
Dec 29, 1990	Pittsburgh, Pa.		87 92	35 W 54 W
Dec 7, 1991	i ittsbuigh, i a.		32	34 W
St. Bonaventui	re 5-6			
Date	Location		UD	Op W/L
Jan 21, 1996	St. Bonaventure, N.Y.		64	75 L
Jan 26, 1997	UD Arena		86	70 W
Jan 17, 1998	St. Bonaventure, N.Y.		64	71 L
Feb 24, 1998		ot	69	82 L
Feb 9, 1999			57	72 L
Feb 20, 2000			95 77	71 W 63 W
Jan 28, 2001 Jan 23, 2002	St. Bonaventure, N.Y.		74	63 W 85 L
Feb 23, 2003			71	66 W
Jan 25, 2004			63	74 L
Feb 25, 2005			55	41 W
St. Francis (Pa			1.05	0. 11
Date	Location		UD	Op W/L
Dec 20, 1992 Nov 28, 1993			66 69	50 W 52 W
NUV 26, 1995	Loretto, Pa.		09	32 W
St. John's 1-1				
Date	Location		UD	Op W/L
Dec 29, 1984	Miami, Fla.	WCC	91	77 W
	Columbus, Ohio	BC	61	73 L
WCC / Women'				
BC / Buckeye (	Classic			
0.1.4.1	F 0			
Saint Joseph's			IID	On W/I
Date	Location	PI	UD 68	Op W/L
Date Dec 9, 1979	Location Pittsburgh, Pa.	PI	68	58 W
Date Dec 9, 1979 Jan 10, 1996 Mar 1, 1996	Location Pittsburgh, Pa. UD Arena Blacksburg, Va.	PI A10		
Date Dec 9, 1979 Jan 10, 1996 Mar 1, 1996 Jan 29, 1997	Location Pittsburgh, Pa. UD Arena Blacksburg, Va. Philadelphia, Pa.		68 64	58 W 73 L
Date Dec 9, 1979 Jan 10, 1996	Location Pittsburgh, Pa. UD Arena Blacksburg, Va. Philadelphia, Pa.		68 64 73	58 W 73 L 84 L
Date Dec 9, 1979 Jan 10, 1996 Mar 1, 1996 Jan 29, 1997 Feb 19, 1998 Feb 19, 1999	Location Pittsburgh, Pa. UD Arena Blacksburg, Va. Philadelphia, Pa. UD Arena		68 64 73 71 59 53	58 W 73 L 84 L 76 L
Date Dec 9, 1979 Jan 10, 1996 Mar 1, 1996 Jan 29, 1997 Feb 19, 1998 Feb 19, 1999 Jan 7, 2000	Location Pittsburgh, Pa. UD Arena Blacksburg, Va. Philadelphia, Pa. UD Arena Philadelphia, Pa. UD Arena	A10	68 64 73 71 59 53 60	58 W 73 L 84 L 76 L 57 W 62 L 62 L
Date Dec 9, 1979 Jan 10, 1996 Mar 1, 1996 Jan 29, 1997 Feb 19, 1998 Feb 19, 1999 Jan 7, 2000 Mar 4, 2000	Location Pittsburgh, Pa. UD Arena Blacksburg, Va. Philadelphia, Pa. UD Arena Philadelphia, Pa. UD Arena Philadelphia, Pa.		68 64 73 71 59 53 60 61	58 W 73 L 84 L 76 L 57 W 62 L 62 L 66 L
Date Dec 9, 1979 Jan 10, 1996 Mar 1, 1996 Jan 29, 1997 Feb 19, 1998 Feb 19, 1999 Jan 7, 2000 Mar 4, 2000 Jan 19, 2001	Location Pittsburgh, Pa. UD Arena Blacksburg, Va. Philadelphia, Pa. UD Arena Philadelphia, Pa. UD Arena Philadelphia, Pa. Philadelphia, Pa.	A10	68 64 73 71 59 53 60 61 72	58 W 73 L 84 L 76 L 57 W 62 L 62 L 66 L 63 W
Date Dec 9, 1979 Jan 10, 1996 Mar 1, 1996 Jan 29, 1997 Feb 19, 1998 Feb 19, 1999 Jan 7, 2000 Mar 4, 2000 Jan 19, 2001 Mar 3, 2001	Location Pittsburgh, Pa. UD Arena Blacksburg, Va. Philadelphia, Pa. UD Arena Philadelphia, Pa. UD Arena Philadelphia, Pa. Philadelphia, Pa. Philadelphia, Pa. Philadelphia, Pa.	A10	68 64 73 71 59 53 60 61 72	58 W 73 L 84 L 76 L 57 W 62 L 62 L 66 L 63 W 56 W
Date Dec 9, 1979 Jan 10, 1996 Mar 1, 1996 Jan 29, 1997 Feb 19, 1998 Feb 19, 1999 Jan 7, 2000 Mar 4, 2000 Jan 19, 2001 Mar 3, 2001 Feb 10, 2002	Location Pittsburgh, Pa. UD Arena Blacksburg, Va. Philadelphia, Pa. UD Arena Philadelphia, Pa. UD Arena Philadelphia, Pa. Philadelphia, Pa. Philadelphia, Pa. UD Arena	A10	68 64 73 71 59 53 60 61 72 71 48	58 W 73 L 84 L 76 L 57 W 62 L 62 L 66 L 63 W 56 W 56 L
Date Dec 9, 1979 Jan 10, 1996 Mar 1, 1996 Jan 29, 1997 Feb 19, 1998 Feb 19, 1999 Jan 7, 2000 Mar 4, 2000 Jan 19, 2001 Mar 3, 2001 Feb 10, 2002 Jan 17, 2003	Location Pittsburgh, Pa. UD Arena Blacksburg, Va. Philadelphia, Pa. UD Arena Philadelphia, Pa. UD Arena Philadelphia, Pa. Philadelphia, Pa. Philadelphia, Pa. UD Arena Philadelphia, Pa. UD Arena Philadelphia, Pa.	A10	68 64 73 71 59 53 60 61 72 71 48 60	58 W 73 L 84 L 76 L 57 W 62 L 62 L 66 L 63 W 56 W 56 L 61 L
Date Dec 9, 1979 Jan 10, 1996 Mar 1, 1996 Jan 29, 1997 Feb 19, 1998 Feb 19, 1999 Jan 7, 2000 Mar 4, 2000 Jan 19, 2001 Mar 3, 2001 Feb 10, 2002 Jan 17, 2003 Jan 18, 2004	Location Pittsburgh, Pa. UD Arena Blacksburg, Va. Philadelphia, Pa. UD Arena Philadelphia, Pa. UD Arena Philadelphia, Pa. Philadelphia, Pa. Philadelphia, Pa. UD Arena Philadelphia, Pa. UD Arena Philadelphia, Pa. UD Arena UD Arena	A10	68 64 73 71 59 53 60 61 72 71 48	58 W 73 L 84 L 76 L 57 W 62 L 62 L 66 L 63 W 56 W 56 L
Date Dec 9, 1979 Jan 10, 1996 Mar 1, 1996 Jan 29, 1997 Feb 19, 1998 Feb 19, 1999 Jan 7, 2000 Mar 4, 2000 Jan 19, 2001 Mar 3, 2001 Feb 10, 2002 Jan 17, 2003	Location Pittsburgh, Pa. UD Arena Blacksburg, Va. Philadelphia, Pa. UD Arena Philadelphia, Pa. UD Arena Philadelphia, Pa. Philadelphia, Pa. Philadelphia, Pa. UD Arena Philadelphia, Pa. UD Arena Philadelphia, Pa. UD Arena Philadelphia, Pa.	A10	68 64 73 71 59 53 60 61 72 71 48 60 59	58 W 73 L 84 L 76 L 57 W 62 L 62 L 66 L 63 W 56 W 56 L 61 L 68 L
Date Dec 9, 1979 Jan 10, 1996 Mar 1, 1996 Jan 29, 1997 Feb 19, 1998 Feb 19, 1999 Jan 7, 2000 Mar 4, 2000 Jan 19, 2001 Feb 10, 2002 Jan 17, 2003 Jan 18, 2004 Jan 9, 2005 PI / Pittsburgh II	Location Pittsburgh, Pa. UD Arena Blacksburg, Va. Philadelphia, Pa. UD Arena Philadelphia, Pa. UD Arena Philadelphia, Pa. Philadelphia, Pa. Philadelphia, Pa. UD Arena Philadelphia, Pa. UD Arena Philadelphia, Pa. UD Arena Philadelphia, Pa.	A10 A10 A10	68 64 73 71 59 53 60 61 72 71 48 60 59	58 W 73 L 84 L 76 L 57 W 62 L 62 L 66 L 63 W 56 W 56 L 61 L 68 L
Date Dec 9, 1979 Jan 10, 1996 Mar 1, 1996 Jan 29, 1997 Feb 19, 1998 Feb 19, 1999 Jan 7, 2000 Mar 4, 2000 Jan 19, 2001 Mar 3, 2001 Feb 10, 2002 Jan 17, 2003 Jan 18, 2004 Jan 9, 2005 Pl / Pittsburgh I A10 / Atlantic 1	Location Pittsburgh, Pa. UD Arena Blacksburg, Va. Philadelphia, Pa. UD Arena Philadelphia, Pa. UD Arena Philadelphia, Pa. Philadelphia, Pa. Philadelphia, Pa. UD Arena Philadelphia, Pa. UD Arena Philadelphia, Pa. UD Arena Philadelphia, Pa. UD Arena Philadelphia, Pa. und Arena Philadelphia, Pa. O Conference Tourname	A10 A10 A10	68 64 73 71 59 53 60 61 72 71 48 60 59	58 W 73 L 84 L 76 L 57 W 62 L 62 L 66 L 63 W 56 W 56 L 61 L 68 L
Date Dec 9, 1979 Jan 10, 1996 Mar 1, 1996 Jan 29, 1997 Feb 19, 1998 Feb 19, 1999 Jan 7, 2000 Mar 4, 2000 Jan 19, 2001 Mar 3, 2001 Feb 10, 2002 Jan 17, 2003 Jan 18, 2004 Jan 9, 2005 Pl/ Pittsburgh I A10 / Atlantic 1	Location Pittsburgh, Pa. UD Arena Blacksburg, Va. Philadelphia, Pa. UD Arena Philadelphia, Pa. UD Arena Philadelphia, Pa. Philadelphia, Pa. Philadelphia, Pa. Philadelphia, Pa. UD Arena Philadelphia, Pa. UD Arena Philadelphia, Pa. UD Arena Philadelphia, Pa. UD Conference Tourname	A10 A10 A10	68 64 73 71 59 53 60 61 72 71 48 60 59 78	58 W 73 L 84 L 76 L 57 W 62 L 62 L 63 W 56 W 56 L 61 L 68 L 70 W
Date Dec 9, 1979 Jan 10, 1996 Mar 1, 1996 Jan 29, 1997 Feb 19, 1998 Feb 19, 1999 Jan 7, 2000 Mar 4, 2000 Jan 19, 2001 Mer 3, 2001 Feb 10, 2002 Jan 17, 2003 Jan 18, 2004 Jan 9, 2005 PI/ Pittsburgh I A10 / Atlantic 10 Date	Location Pittsburgh, Pa. UD Arena Blacksburg, Va. Philadelphia, Pa. UD Arena Philadelphia, Pa. UD Arena Philadelphia, Pa. Philadelphia, Pa. Philadelphia, Pa. Philadelphia, Pa. UD Arena Philadelphia, Pa. UD Arena Philadelphia, Pa. UD Arena Philadelphia, Pa. UD Arena Philadelphia, Pa. O Conference Tourname O Conference Tourname Location	A10 A10 A10	68 64 73 71 59 53 60 61 72 71 48 60 59 78	58 W 73 L 84 L 76 L 57 W 62 L 62 L 63 W 56 W 56 L 61 L 68 L 70 W
Date Dec 9, 1979 Jan 10, 1996 Mar 1, 1996 Jan 29, 1997 Feb 19, 1998 Feb 19, 1999 Jan 7, 2000 Mar 4, 2000 Jan 19, 2001 Feb 10, 2002 Jan 17, 2003 Jan 18, 2004 Jan 9, 2005 PI / Pittsburgh I A10 / Atlantic 10 Date Jan 19, 1989	Location Pittsburgh, Pa. UD Arena Blacksburg, Va. Philadelphia, Pa. UD Arena Philadelphia, Pa. UD Arena Philadelphia, Pa. Philadelphia, Pa. Philadelphia, Pa. UD Arena Philadelphia, Pa. UD Arena Philadelphia, Pa. UD Arena Philadelphia, Pa. und Arena Philadelphia, Pa. Invitational O Conference Tourname Location UD Arena	A10 A10 A10	68 64 73 71 59 53 60 61 72 71 48 60 59 78	58 W 73 L 84 L 76 L 57 W 62 L 62 L 66 L 63 W 56 W 56 L 61 L 70 W  Op W/L 57 W
Date Dec 9, 1979 Jan 10, 1996 Mar 1, 1996 Jan 29, 1997 Feb 19, 1998 Feb 19, 1999 Jan 7, 2000 Mar 4, 2000 Jan 19, 2001 Mar 3, 2001 Feb 10, 2002 Jan 17, 2003 Jan 18, 2004 Jan 9, 2005 Pl / Pittsburgh II A10 / Atlantic 1 Date Jan 19, 1989 Feb 16, 1989	Location Pittsburgh, Pa. UD Arena Blacksburg, Va. Philadelphia, Pa. UD Arena Philadelphia, Pa. Do Conference Tourname O Conference Tourname Location UD Arena St. Louis, Mo.	A10 A10 A10	68 64 73 71 59 53 60 61 72 71 48 60 59 78	58 W 73 L 84 L 76 L 57 W 62 L 62 L 66 L 63 W 56 L 61 L 68 L 70 W  Op W/L 57 W 58 L
Date Dec 9, 1979 Jan 10, 1996 Mar 1, 1996 Jan 29, 1997 Feb 19, 1998 Feb 19, 1999 Jan 7, 2000 Mar 4, 2000 Jan 19, 2001 Mar 3, 2001 Feb 10, 2002 Jan 17, 2003 Jan 18, 2004 Jan 9, 2005 Pl/Pittsburgh I A10/Atlantic 1  Saint Louis 10 Date Jan 19, 1989 Feb 16, 1989 Jan 18, 1990	Location Pittsburgh, Pa. UD Arena Blacksburg, Va. Philadelphia, Pa. UD Arena Philadelphia, Pa. UD Arena Philadelphia, Pa. Philadelphia, Pa. Philadelphia, Pa. UD Arena Philadelphia, Pa. UD Arena Philadelphia, Pa. UD Arena Philadelphia, Pa. UD Arena Philadelphia, Pa. nvitational O Conference Tourname  6 Location UD Arena St. Louis, Mo. St. Louis, Mo.	A10 A10 A10	68 64 73 71 59 53 60 61 72 71 48 60 59 78	58 W 73 L 84 L 76 L 57 W 62 L 62 L 66 L 63 W 56 W 56 L 61 L 70 W  Op W/L 57 W
Date Dec 9, 1979 Jan 10, 1996 Mar 1, 1996 Jan 29, 1997 Feb 19, 1998 Feb 19, 1999 Jan 7, 2000 Mar 4, 2000 Jan 19, 2001 Mar 3, 2001 Feb 10, 2002 Jan 17, 2003 Jan 18, 2004 Jan 9, 2005 Pl / Pittsburgh II A10 / Atlantic 1 Date Jan 19, 1989 Feb 16, 1989	Location Pittsburgh, Pa. UD Arena Blacksburg, Va. Philadelphia, Pa. UD Arena Philadelphia, Pa. Do Conference Tourname O Conference Tourname Location UD Arena St. Louis, Mo.	A10 A10 A10	68 64 73 71 59 53 60 61 72 71 48 60 59 78 UD 65 53 66	58 W 73 L 84 L 76 L 57 W 62 L 62 L 63 W 56 W 56 L 61 L 68 L 70 W  Op W/L 57 W 58 L 54 W
Date Dec 9, 1979 Jan 10, 1996 Mar 1, 1996 Jan 29, 1997 Feb 19, 1998 Feb 19, 1999 Jan 7, 2000 Mar 4, 2000 Jan 19, 2001 Mar 3, 2001 Feb 10, 2002 Jan 17, 2003 Jan 18, 2004 Jan 9, 2005 Pl/Pittsburghl A10/Atlantic 1 Date Jan 19, 1989 Feb 16, 1989 Jan 18, 1990 Feb 15, 1990 Jan 17, 1991 Feb 14, 1991	Location Pittsburgh, Pa. UD Arena Blacksburg, Va. Philadelphia, Pa. UD Arena Philadelphia, Pa. UD Arena Philadelphia, Pa. Philadelphia, Pa. Philadelphia, Pa. UD Arena Philadelphia, Pa. UD Arena Philadelphia, Pa. UD Arena Philadelphia, Pa. UD Arena Philadelphia, Pa. O Conference Tourname O Conference Tourname St. Louis, Mo. St. Louis, Mo. UD Arena UD Arena UD Arena UD Arena	A10 A10 A10	68 64 73 71 59 60 61 72 71 48 60 59 78 UD 65 53 66 75	58 W 73 L 84 L 76 L 57 W 62 L 66 L 66 L 66 W 56 W 56 L 61 L 70 W  Op W/L 57 W 58 L 54 W 62 W
Date Dec 9, 1979 Jan 10, 1996 Mar 1, 1996 Jan 29, 1997 Feb 19, 1998 Feb 19, 1999 Jan 7, 2000 Mar 4, 2000 Jan 19, 2001 Mar 3, 2001 Feb 10, 2002 Jan 17, 2003 Jan 18, 2004 Jan 9, 2005 Pl / Pittsburgh I A10 / Atlantic 1  Saint Louis 10 Date Jan 19, 1989 Feb 16, 1989 Jan 18, 1990 Feb 15, 1990 Jan 17, 1991 Feb 14, 1991 Feb 7, 1994	Location Pittsburgh, Pa. UD Arena Blacksburg, Va. Philadelphia, Pa. UD Arena Philadelphia, Pa. UD Arena Philadelphia, Pa. Philadelphia, Pa. Philadelphia, Pa. UD Arena Philadelphia, Pa. Do Arena Philadelphia, Pa. Do Arena St. Louis, Mo. UD Arena UD Arena St. Louis, Mo. UD Arena	A10 A10 A10	68 64 73 71 59 53 60 61 72 71 48 60 59 78 UD 65 53 66 75 85 83 85	58 W 73 L 84 L 76 L 57 W 62 L 62 L 66 L 63 W 56 L 61 L 68 L 70 W  Op W/L 57 W 58 L 54 W 62 W 59 W 42 W 55 W
Date Dec 9, 1979 Jan 10, 1996 Mar 1, 1996 Jan 29, 1997 Feb 19, 1998 Feb 19, 1999 Jan 7, 2000 Mar 4, 2000 Jan 19, 2001 Mar 3, 2001 Feb 10, 2002 Jan 17, 2003 Jan 18, 2004 Jan 9, 2005 PI/Pittsburgh I A10/Atlantic 1  Saint Louis 10 Date Jan 19, 1989 Feb 16, 1989 Jan 18, 1990 Feb 15, 1990 Jan 17, 1991 Feb 14, 1991 Feb 7, 1994 Feb 26, 1994	Location Pittsburgh, Pa. UD Arena Blacksburg, Va. Philadelphia, Pa. UD Arena Philadelphia, Pa. UD Arena Philadelphia, Pa. Philadelphia, Pa. Philadelphia, Pa. Philadelphia, Pa. UD Arena Philadelphia, Pa. UD Arena Philadelphia, Pa. UD Arena Philadelphia, Pa. UD Arena Philadelphia, Pa. VICTURE TOURNAME  6 Location UD Arena St. Louis, Mo. UD Arena UD Arena St. Louis, Mo.	A10 A10 A10	68 64 73 71 59 53 60 61 72 71 48 60 59 78 UD 65 53 66 75 85 85 85 73	58 W 73 L 84 L 76 L 57 W 62 L 66 L 66 L 66 L 61 L 70 W  Op W/L 57 W 58 L 54 W 62 W 59 W 42 W 55 W 61 W
Date Dec 9, 1979 Jan 10, 1996 Mar 1, 1996 Jan 29, 1997 Feb 19, 1998 Feb 19, 1999 Jan 7, 2000 Mar 4, 2000 Jan 19, 2001 Mar 3, 2001 Feb 10, 2002 Jan 17, 2003 Jan 18, 2004 Jan 9, 2005 PI/ Pittsburgh I A10 / Atlantic 1  Saint Louis 10 Date Jan 19, 1989 Feb 16, 1989 Jan 18, 1990 Feb 15, 1990 Jan 17, 1991 Feb 14, 1991 Feb 14, 1991 Feb 7, 1994 Feb 26, 1994 Jan 29, 1995	Location Pittsburgh, Pa. UD Arena Blacksburg, Va. Philadelphia, Pa. UD Arena Philadelphia, Pa. UD Arena Philadelphia, Pa. Philadelphia, Pa. Philadelphia, Pa. Philadelphia, Pa. UD Arena St. Louis, Mo.	A10 A10 A10	68 64 73 71 59 53 60 61 72 71 48 60 59 78 UD 65 53 66 75 85 83 85 83 85 85 85 86 86 86 86 86 86 86 86 86 86 86 86 86	58 W 73 L 84 L 76 L 57 W 62 L 662 L 663 W 566 W 566 L 611 L 688 L 70 W  Op W/L 57 W 588 L 54 W 62 W 59 W 42 W 59 W 42 W 59 W 470 W
Date Dec 9, 1979 Jan 10, 1996 Mar 1, 1996 Jan 29, 1997 Feb 19, 1998 Feb 19, 1999 Jan 7, 2000 Mar 4, 2000 Jan 19, 2001 Mer 3, 2001 Feb 10, 2002 Jan 17, 2003 Jan 18, 2004 Jan 9, 2005 PI/Pittsburgh I A10/Atlantic 1  Saint Louis 10 Date Jan 19, 1989 Feb 16, 1989 Jan 18, 1990 Feb 15, 1990 Jan 17, 1991 Feb 7, 1994 Feb 26, 1994 Feb 29, 1995 Feb 19, 1995	Location Pittsburgh, Pa. UD Arena Blacksburg, Va. Philadelphia, Pa. UD Arena Philadelphia, Pa. UD Arena Philadelphia, Pa. Philadelphia, Pa. Philadelphia, Pa. UD Arena Philadelphia, Pa. UD Arena Philadelphia, Pa. UD Arena Philadelphia, Pa. UD Arena Philadelphia, Pa. O Conference Tourname  Conference Tou	A10 A10 A10	68 64 73 71 59 53 60 61 72 71 48 60 59 78 UD 65 53 66 65 85 85 85 83 85 73 81 49	58 W 73 L 84 L 76 L 57 W 62 L 62 L 66 L 63 W 56 L 61 L 70 W  Op W/L 57 W 58 L 54 W 59 W 42 W 59 W 42 W 59 W 41 W 51 W 51 W 51 W 52 W 53 W 54 W 55 W 61 W 57 L
Date Dec 9, 1979 Jan 10, 1996 Mar 1, 1996 Jan 29, 1997 Feb 19, 1998 Feb 19, 1999 Jan 7, 2000 Mar 4, 2000 Jan 19, 2001 Mar 3, 2001 Feb 10, 2002 Jan 17, 2003 Jan 18, 2004 Jan 9, 2005 Pl / Pittsburgh I A10 / Atlantic 1  Saint Louis 10 Date Jan 19, 1989 Feb 16, 1989 Jan 18, 1990 Feb 15, 1990 Jan 17, 1991 Feb 7, 1994 Feb 26, 1994 Jan 29, 1995 Feb 19, 1995 Nov 29, 1995	Location Pittsburgh, Pa. UD Arena Blacksburg, Va. Philadelphia, Pa. UD Arena Philadelphia, Pa. novitational O Conference Tourname  6 Location UD Arena St. Louis, Mo. UD Arena	A10 A10 A10	68 64 73 71 59 53 60 61 72 71 48 60 59 78 UD 65 53 66 75 85 83 85 73 81 49 79	58 W 73 L 84 L 76 L 57 W 62 L 662 L 663 W 566 L 61 L 68 L 70 W  Op W/L 57 W 58 L 54 W 62 W 55 W 61 W 70 W 55 W 61 W 70 W 57 L 64 W
Date Dec 9, 1979 Jan 10, 1996 Mar 1, 1996 Jan 29, 1997 Feb 19, 1998 Feb 19, 1999 Jan 7, 2000 Mar 4, 2000 Jan 19, 2001 Mar 3, 2001 Feb 10, 2002 Jan 17, 2003 Jan 18, 2004 Jan 9, 2005 Pl/Pittsburgh I A10/Atlantic 1  Saint Louis 10 Date Jan 19, 1989 Feb 16, 1989 Jan 18, 1990 Feb 15, 1990 Jan 17, 1991 Feb 7, 1994 Feb 26, 1994 Jan 29, 1995 Feb 19, 1995 Nov 29, 1995 Dec 29, 1997	Location Pittsburgh, Pa. UD Arena Blacksburg, Va. Philadelphia, Pa. UD Arena Philadelphia, Pa. UD Arena Philadelphia, Pa. Philadelphia, Pa. Philadelphia, Pa. UD Arena St. Louis, Mo.	A10 A10 A10	68 64 73 71 59 53 60 61 72 71 48 60 59 78 UD 65 53 66 75 85 85 73 81 49 79 70	58 W 73 L 84 L 76 L 57 W 62 L 63 W 56 W 56 L 61 L 68 L 70 W  Op W/L 57 W 62 W 59 W 42 W 59 W 41 W 70 W 55 W 61 W 70 W 58 W
Date Dec 9, 1979 Jan 10, 1996 Mar 1, 1996 Mar 1, 1997 Feb 19, 1998 Feb 19, 1999 Jan 7, 2000 Mar 4, 2000 Jan 19, 2001 Mar 3, 2001 Feb 10, 2002 Jan 17, 2003 Jan 18, 2004 Jan 9, 2005 PI/Pittsburgh I A10/Atlantic 1  Saint Louis 10 Date Jan 19, 1989 Feb 16, 1989 Jan 18, 1990 Feb 15, 1990 Jan 17, 1991 Feb 7, 1994 Feb 26, 1994 Jan 29, 1995 Feb 19, 1995 Nov 29, 1995 Nov 29, 1997 Nov 22, 1999	Location Pittsburgh, Pa. UD Arena Blacksburg, Va. Philadelphia, Pa. UD Arena Philadelphia, Pa. UD Arena Philadelphia, Pa. Philadelphia, Pa. Philadelphia, Pa. Philadelphia, Pa. UD Arena St. Louis, Mo. UD Arena	A10 A10 A10	68 64 73 71 59 53 60 61 72 71 48 60 59 78 UD 65 53 85 85 85 85 85 87 87 97 97 97 97 97 97 97 97 97 97 97 97 97	58 W 73 L 84 L 76 L 57 W 62 L 66 L 66 L 66 L 67 W 56
Date Dec 9, 1979 Jan 10, 1996 Mar 1, 1996 Jan 29, 1997 Feb 19, 1998 Feb 19, 1999 Jan 7, 2000 Mar 4, 2000 Jan 19, 2001 Mar 3, 2001 Feb 10, 2002 Jan 17, 2003 Jan 18, 2004 Jan 9, 2005 Pl/Pittsburgh I A10/Atlantic 1  Saint Louis 10 Date Jan 19, 1989 Feb 16, 1989 Jan 18, 1990 Feb 15, 1990 Jan 17, 1991 Feb 7, 1994 Feb 26, 1994 Jan 29, 1995 Feb 19, 1995 Nov 29, 1995 Dec 29, 1997	Location Pittsburgh, Pa. UD Arena Blacksburg, Va. Philadelphia, Pa. UD Arena Philadelphia, Pa. UD Arena Philadelphia, Pa. Philadelphia, Pa. Philadelphia, Pa. UD Arena St. Louis, Mo.	A10 A10 A10	68 64 73 71 59 53 60 61 72 71 48 60 59 78 UD 65 53 66 75 85 85 73 81 49 79 70	58 W 73 L 84 L 76 L 57 W 62 L 63 W 56 W 56 L 61 L 68 L 70 W  Op W/L 57 W 62 W 59 W 42 W 59 W 41 W 70 W 55 W 61 W 70 W 58 W
Date Dec 9, 1979 Jan 10, 1996 Mar 1, 1996 Jan 29, 1997 Feb 19, 1998 Feb 19, 1999 Jan 7, 2000 Mar 4, 2000 Jan 19, 2001 Mar 3, 2001 Feb 10, 2002 Jan 17, 2003 Jan 18, 2004 Jan 9, 2005 PI/Pittsburgh I A10/Atlantic 1  Saint Louis 10 Date Jan 19, 1989 Feb 16, 1989 Jan 18, 1990 Feb 15, 1990 Jan 17, 1991 Feb 7, 1991 Feb 7, 1994 Feb 26, 1994 Jan 29, 1995 Feb 19, 1995 Dec 29, 1995 Dec 29, 1997 Nov 22, 1999 Dec 2, 2000	Location Pittsburgh, Pa. UD Arena Blacksburg, Va. Philadelphia, Pa. UD Arena St. Louis, Mo. UD Arena	A10 A10 A10	68 64 73 71 59 53 60 61 72 71 48 60 59 78 UD 65 53 66 85 85 85 85 87 87 70 69 69 53	58 W 73 L 84 L 76 L 57 W 62 L 662 L 663 W 56 L 611 L 688 L 70 W  Op W/L 57 W 588 L 59 W 42 W 59 L 61 W 57 L 64 W 58 W 58 L 56 L
Date Dec 9, 1979 Jan 10, 1996 Mar 1, 1996 Mar 1, 1997 Feb 19, 1998 Feb 19, 1999 Jan 7, 2000 Mar 4, 2000 Jan 19, 2001 Mar 3, 2001 Feb 10, 2002 Jan 17, 2003 Jan 18, 2004 Jan 9, 2005 PI/Pittsburgh I A10/Atlantic 1  Saint Louis 10 Date Jan 19, 1989 Feb 16, 1989 Jan 18, 1990 Feb 15, 1990 Jan 17, 1991 Feb 7, 1994 Feb 26, 1994 Jan 29, 1995 Feb 19, 1995 Nov 29, 1995 Dec 29, 1997 Nov 22, 1999 Dec 2, 2000 Dec 4, 2001 Nov 22, 2002	Location Pittsburgh, Pa. UD Arena Blacksburg, Va. Philadelphia, Pa. UD Arena Philadelphia, Pa. UD Arena Philadelphia, Pa. Philadelphia, Pa. Philadelphia, Pa. Philadelphia, Pa. UD Arena Philadelphia, Pa. UD Arena Philadelphia, Pa. UD Arena Philadelphia, Pa. UD Arena St. Louis, Mo.	A10 A10 A10	68 64 73 71 59 53 60 61 72 71 48 60 59 78 UD 65 53 66 65 75 85 83 85 73 81 49 70 69 69 69 69 69 69 69 69 69 69 69 69 69	58 W 73 L 84 L 76 L 57 W 62 L 66 L 663 W 56 L 61 L 68 L 70 W  Op W/L 57 W 58 L 54 W 62 W 55 W 61 L 64 W 55 L
Date Dec 9, 1979 Jan 10, 1996 Mar 1, 1996 Mar 1, 1997 Feb 19, 1998 Feb 19, 1999 Jan 7, 2000 Mar 4, 2000 Jan 19, 2001 Mar 3, 2001 Feb 10, 2002 Jan 17, 2003 Jan 18, 2004 Jan 9, 2005 PI/Pittsburgh I A10/Atlantic 1  Saint Louis 10 Date Jan 19, 1989 Feb 16, 1989 Jan 18, 1990 Feb 15, 1990 Jan 17, 1991 Feb 7, 1994 Feb 26, 1994 Jan 29, 1995 Feb 19, 1995 Nov 29, 1995 Nov 29, 1995 Dec 29, 1997 Nov 22, 1999 Dec 2, 2000 Dec 4, 2001 Nov 22, 2002  St. Mary's (Cal	Location Pittsburgh, Pa. UD Arena Blacksburg, Va. Philadelphia, Pa. UD Arena Philadelphia, Pa. UD Arena Philadelphia, Pa. Philadelphia, Pa. Philadelphia, Pa. Philadelphia, Pa. UD Arena St. Louis, Mo.	A10 A10 A10	68 64 73 71 59 53 60 61 72 71 48 60 59 78 UD 65 53 85 85 87 87 87 97 97 96 95 95 95 95 95 95 95 95 95 95 95 95 95	58 W 73 L 84 L 76 L 57 W 62 L 662 L 663 W 566 L 611 L 68 L 70 W  Op W/L 57 W 58 L 54 W 59 W 42 L 61 W 70 W
Date Dec 9, 1979 Jan 10, 1996 Mar 1, 1996 Jan 29, 1997 Feb 19, 1998 Feb 19, 1999 Jan 7, 2000 Mar 4, 2000 Jan 19, 2001 Mer 3, 2001 Feb 10, 2002 Jan 17, 2003 Jan 18, 2004 Jan 9, 2005 Pl/Pittsburghl A10/Atlantic 1  Saint Louis 10 Date Jan 19, 1989 Feb 16, 1989 Jan 18, 1990 Feb 15, 1990 Jan 17, 1991 Feb 7, 1994 Feb 26, 1994 Jan 29, 1995 Feb 19, 1995 Nov 29, 1995 Nov 29, 1997 Nov 22, 1999 Dec 2, 2000 Dec 4, 2001 Nov 22, 2002  St. Mary's (Cal	Location Pittsburgh, Pa. UD Arena Blacksburg, Va. Philadelphia, Pa. UD Arena St. Louis, Mo.	A10 A10 A10	68 64 73 71 59 53 60 61 72 71 48 60 59 78 UD 65 53 66 67 75 85 83 85 85 87 79 70 69 69 70 69 70 70 70 70 70 70 70 70 70 70 70 70 70	58 W 73 L 84 L 76 L 57 W 62 L 66 L 663 W 56 L 61 L 68 L 70 W  Op W/L 57 W 58 L 54 W 59 W 42 W 59 W 42 W 55 W 61 W 70 W 57 L 64 W 58 W 83 L 56 L 52 L 74 L
Date Dec 9, 1979 Jan 10, 1996 Mar 1, 1996 Mar 1, 1997 Feb 19, 1998 Feb 19, 1999 Jan 7, 2000 Jan 19, 2001 Mar 3, 2001 Feb 10, 2002 Jan 17, 2003 Jan 18, 2004 Jan 9, 2005 Pl / Pittsburgh II A10 / Atlantic 1  Saint Louis 10 Date Jan 19, 1989 Feb 16, 1989 Jan 19, 1989 Feb 16, 1989 Jan 18, 1990 Feb 15, 1990 Jan 17, 1991 Feb 7, 1994 Feb 26, 1994 Jan 29, 1995 Feb 19, 1995 Feb 19, 1995 Nov 29, 1995 Dec 29, 1997 Nov 22, 1999 Dec 2, 2000 Dec 4, 2001 Nov 22, 2002  St. Mary's (Cal Date Nov 19, 2001	Location Pittsburgh, Pa. UD Arena Blacksburg, Va. Philadelphia, Pa. UD Arena Philadelphia, Pa. UD Arena Philadelphia, Pa. Philadelphia, Pa. Philadelphia, Pa. Philadelphia, Pa. UD Arena St. Louis, Mo.	A10 A10 A10 ant	68 64 73 71 59 53 60 61 72 71 48 60 59 78 UD 65 53 85 85 87 87 87 97 97 96 95 95 95 95 95 95 95 95 95 95 95 95 95	58 W 73 L 84 L 76 L 57 W 62 L 662 L 663 W 566 L 611 L 68 L 70 W  Op W/L 57 W 58 L 54 W 59 W 42 L 61 W 70 W

2005-06 Dayton Basketball 101





05-2107\_gut



# **ALL-TIME SERIES RESULTS**



San Diego 0-2					
Date	Location		UD	On	W/L
Nov 27, 1999	San Diego, Calif.		51	54	, L
Jan 3, 2003	UD Arena		66	76	L
Seton Hall 1-0	Leading		ш	0	14//1
Date	Location	ALA\A/	UD 105		W/L
	Florence, S.C. tion for Intercollegiate Ath	AIAW latics for	105	97	W
Tournament	ion for interconegiate Aut	ictics it	n wonn	,11	
Southeastern L	ouisiana 0-2				
	Location		UD		W/L
		AIAW	50	91	
	Florence, S.C.	AIAW	96	100	L
Tournament	tion for Intercollegiate Ath	ieucs it	JI VVOIII	711	
roumament					
Southwest Texa	as State 1-0				
Date	Location		UD	Op	
Jan 5, 1986		BKC	70	62	W
BKC / Burger K	ing Classic				
Syracuse 1-0					
Date	Location		UD	Ωn	W/L
Dec 21, 1991			74	66	W
Temple 8-4					
Date	Location		UD		W/L
Jan 13, 1996	UD Arena		65	55	W
	Philadelphia, Pa.		81	65 01	
Feb 21, 1998	Philadelphia, Pa.		88 68	81 54	W
	Philadelphia, Pa.	A10	67	40	
Jan 9, 2000	UD Arena	7120	85	46	
Jan 9, 2001	UD Arena		65	69	L
Jan 21, 2001	Philadelphia, Pa. UD Arena		63	55	
			88	83	
Feb 15, 2003			51	63	
Feb 6, 2004	UD Arena		55 58	58 69	L L
	Philadelphia, Pa.  O Conference Tournament	t	56	09	L
71207 710071002	o comercinos roumanion				
Tennessee 0-1					
<b>Tennessee 0-1</b> Date	Location		UD	Ор	W/L
Date	Location Knoxville, Tenn.		UD 40	Ор 66	W/L L
Date Dec 4, 1986	Knoxville, Tenn.				L
Date Dec 4, 1986  Texas-El Paso 1	Knoxville, Tenn.	On	40		
Date Dec 4, 1986  Texas-El Paso 1 Location	Knoxville, Tenn. - <b>0</b> UD	Op SATC	40 W/L	66	L
Date Dec 4, 1986 Texas-El Paso 1 Location Nov 25, 2000	Knoxville, Tenn.	Op SATC	40		L Date
Date Dec 4, 1986 Texas-El Paso 1 Location Nov 25, 2000	Knoxville, Tenn.  -0  UD  San Antonio, Texas		40 W/L	66	L Date
Date Dec 4, 1986  Texas-El Paso 1 Location Nov 25, 2000 SATC / San Ant  Texas Pan-Ame	Knoxville, Tenn.  -0  UD  San Antonio, Texas onio Tipoff Classic rican 0-1		40 W/L 66	39	Date W
Date Dec 4, 1986  Texas-El Paso 1 Location Nov 25, 2000 SATC / San Ant  Texas Pan-Ame Date	Knoxville, Tenn.  -0  UD  San Antonio, Texas  onio Tipoff Classic  rican 0-1  Location	SATC	40 W/L 66	66 39 Op	Date W W/L
Date Dec 4, 1986  Texas-El Paso 1 Location Nov 25, 2000 SATC / San Ant  Texas Pan-Ame Date Nov 22, 2003	Knoxville, Tenn.  -0  UD  San Antonio, Texas  onio Tipoff Classic  rican 0-1  Location Colorado Springs, Colo.	SATC	40 W/L 66	66 39 Op	Date W
Date Dec 4, 1986  Texas-El Paso 1 Location Nov 25, 2000 SATC / San Ant  Texas Pan-Ame Date	Knoxville, Tenn.  -0  UD  San Antonio, Texas  onio Tipoff Classic  rican 0-1  Location Colorado Springs, Colo.	SATC	40 W/L 66	66 39 Op	Date W W/L
Date Dec 4, 1986  Texas-El Paso 1 Location Nov 25, 2000 SATC / San Ant  Texas Pan-Ame Date Nov 22, 2003 AFC / Air Force	Knoxville, Tenn.  -0  UD  San Antonio, Texas  onio Tipoff Classic  rican 0-1  Location Colorado Springs, Colo.	SATC	40 W/L 66	66 39 Op	Date W W/L
Date Dec 4, 1986  Texas-El Paso 1 Location Nov 25, 2000 SATC / San Ant  Texas Pan-Ame Date Nov 22, 2003	Knoxville, Tenn.  -0  UD  San Antonio, Texas  onio Tipoff Classic  rican 0-1  Location Colorado Springs, Colo.	SATC	40 W/L 66	66 39 Op	Date W W/L
Date Dec 4, 1986  Texas-El Paso 1 Location Nov 25, 2000 SATC / San Ant  Texas Pan-Ame Date Nov 22, 2003 AFC / Air Force  Toledo 7-7	Knoxville, Tenn.  -0  UD  San Antonio, Texas onio Tipoff Classic  rican 0-1  Location Colorado Springs, Colo. Classic	SATC	W/L 66 UD 57	66 39 Op 63	Date W W/L L
Date Dec 4, 1986  Texas-El Paso 1 Location Nov 25, 2000 SATC / San Ant  Texas Pan-Ame Date Nov 22, 2003 AFC / Air Force  Toledo 7-7 Date Dec 27, 1980 Dec 5, 1981	Knoxville, Tenn.  ••  UD  San Antonio, Texas  onio Tipoff Classic  rican 0-1  Location  Colorado Springs, Colo.  Classic  Location  Dayton, Ohio  Toledo, Ohio	SATC	W/L 66 UD 57	66 39 0p 63 0p 72 66	Date W W/L L
Date Dec 4, 1986  Texas-El Paso 1 Location Nov 25, 2000 SATC / San Ant  Texas Pan-Ame Date Nov 22, 2003 AFC / Air Force  Toledo 7-7 Date Dec 27, 1980 Dec 5, 1981 Dec 18, 1982	Knoxville, Tenn.  UD San Antonio, Texas onio Tipoff Classic  rican 0-1 Location Colorado Springs, Colo. Classic  Location Dayton, Ohio Toledo, Ohio Dayton, Ohio	SATC	W/L 66 UD 57 UD 75 54 68	66 39 0p 63 0p 72 66 69	Date W W/L L W/L L
Date Dec 4, 1986  Texas-El Paso 1 Location Nov 25, 2000 SATC / San Ant  Texas Pan-Ame Date Nov 22, 2003 AFC / Air Force  Toledo 7-7 Date Dec 27, 1980 Dec 5, 1981 Dec 18, 1982 Dec 17, 1983	Knoxville, Tenn.  -0  UD  San Antonio, Texas onio Tipoff Classic  rican 0-1  Location Colorado Springs, Colo. Classic  Location Dayton, Ohio Toledo, Ohio Dayton, Ohio Toledo, Ohio	SATC	W/L 66 UD 57 UD 75 54 68 78	66 39 Op 63 Op 72 66 69 63	Date W W/L L W/L W L L W
Date Dec 4, 1986  Texas-El Paso 1 Location Nov 25, 2000 SATC / San Ante  Texas Pan-Ame Date Nov 22, 2003 AFC / Air Force  Toledo 7-7 Date Dec 27, 1980 Dec 5, 1981 Dec 18, 1982 Dec 17, 1983 Dec 19, 1984	Knoxville, Tenn.  -0  UD  San Antonio, Texas onio Tipoff Classic  rican 0-1  Location Colorado Springs, Colo. Classic  Location Dayton, Ohio Toledo, Ohio UD Arena	SATC	W/L 66 UD 57 UD 75 54 68 78 86	66 39 Op 63 Op 72 66 69 63 67	W/L L W/L L W W
Date Dec 4, 1986  Texas-El Paso 1 Location Nov 25, 2000 SATC / San Ant  Texas Pan-Ame Date Nov 22, 2003 AFC / Air Force  Toledo 7-7 Date Dec 27, 1980 Dec 5, 1981 Dec 18, 1982 Dec 17, 1983 Dec 19, 1984 Dec 30, 1985	Knoxville, Tenn.  -0  UD  San Antonio, Texas onio Tipoff Classic  rican 0-1  Location Colorado Springs, Colo. Classic  Location Dayton, Ohio Toledo, Ohio UD Arena Toledo, Ohio	SATC	W/L 66 UD 57 UD 75 54 68 78 86 72	66 39 0p 63 0p 72 66 69 63 67 71	W/L L W L L W W W W
Date Dec 4, 1986  Texas-El Paso 1 Location Nov 25, 2000 SATC / San Ant  Texas Pan-Ame Date Nov 22, 2003 AFC / Air Force  Toledo 7-7 Date Dec 27, 1980 Dec 5, 1981 Dec 18, 1982 Dec 17, 1983 Dec 19, 1984 Dec 30, 1985 Dec 2, 1986	Knoxville, Tenn.  JO UD San Antonio, Texas onio Tipoff Classic  rican 0-1 Location Colorado Springs, Colo. Classic  Location Dayton, Ohio Toledo, Ohio UD Arena Toledo, Ohio UD Arena	SATC	W/L 66 UD 57 UD 75 54 68 78 86	66 39 Op 63 Op 72 66 69 63 67	W/L L W/L L W W
Date Dec 4, 1986  Texas-El Paso 1 Location Nov 25, 2000 SATC / San Ant  Texas Pan-Ame Date Nov 22, 2003 AFC / Air Force  Toledo 7-7 Date Dec 27, 1980 Dec 5, 1981 Dec 18, 1982 Dec 17, 1983 Dec 19, 1984 Dec 30, 1985 Dec 2, 1986 Dec 18, 1990 Nov 23, 1991	Knoxville, Tenn.  -0  UD  San Antonio, Texas onio Tipoff Classic  rican 0-1  Location Colorado Springs, Colo. Classic  Location Dayton, Ohio Toledo, Ohio UD Arena	SATC	40 W/L 66 UD 57 UD 75 54 68 78 86 72 65	66 39 Op 63 Op 72 66 69 63 67 71 56 83 76	W/L L W L L W W W W W
Date Dec 4, 1986  Texas-El Paso 1 Location Nov 25, 2000 SATC / San Ante  Texas Pan-Ame Date Nov 22, 2003 AFC / Air Force  Toledo 7-7 Date Dec 27, 1980 Dec 5, 1981 Dec 18, 1982 Dec 17, 1983 Dec 19, 1984 Dec 30, 1985 Dec 2, 1986 Dec 18, 1990 Nov 23, 1991 Dec 18, 1994	Knoxville, Tenn.  -0  UD  San Antonio, Texas onio Tipoff Classic  rican 0-1  Location Colorado Springs, Colo. Classic  Location Dayton, Ohio Toledo, Ohio UD Arena Toledo, Ohio	SATC	W/L 66 UD 57 UD 75 54 68 78 86 72 65 71 62 49	66 39 0p 63 0p 72 66 69 63 67 71 56 83 76 91	Date W/L W/L W W/L W W U U W W W U U U U W W W W U U U U
Date Dec 4, 1986  Texas-El Paso 1 Location Nov 25, 2000 SATC / San Ant  Texas Pan-Ame Date Nov 22, 2003 AFC / Air Force  Toledo 7-7 Date Dec 27, 1980 Dec 5, 1981 Dec 18, 1982 Dec 17, 1983 Dec 19, 1984 Dec 30, 1985 Dec 2, 1986 Dec 18, 1990 Nov 23, 1991 Dec 18, 1994 Nov 19, 2000	Knoxville, Tenn.  JO UD San Antonio, Texas onio Tipoff Classic  rican 0-1 Location Colorado Springs, Colo. Classic  Location Dayton, Ohio Toledo, Ohio Dayton, Ohio Toledo, Ohio UD Arena	SATC	W/L 666 UD 57 UD 75 54 68 72 65 71 62 49 58	0p 63 0p 63 0p 63 67 71 56 83 76 91	Date W/L L W/L L W W L L W W L L L L
Date Dec 4, 1986  Texas-El Paso 1 Location Nov 25, 2000 SATC / San Ant  Texas Pan-Ame Date Nov 22, 2003 AFC / Air Force  Toledo 7-7 Date Dec 27, 1980 Dec 5, 1981 Dec 18, 1982 Dec 17, 1983 Dec 19, 1984 Dec 30, 1985 Dec 2, 1986 Dec 18, 1990 Nov 23, 1991 Dec 18, 1990 Nov 23, 1991 Dec 18, 1990 Nov 19, 2000 Dec 29, 2001	Knoxville, Tenn.  -0  UD  San Antonio, Texas onio Tipoff Classic  rican 0-1  Location Colorado Springs, Colo. Classic  Location Dayton, Ohio Toledo, Ohio UD Arena Toledo, Ohio	SATC	W/L 666 UD 57 UD 75 54 68 78 866 72 65 71 62 49 58 83	0p 63 0p 63 0p 63 67 71 56 83 67 71 77	Date W/L UW/L W W U U W W W W W W W W W W W W W W W
Date Dec 4, 1986  Texas-El Paso 1 Location Nov 25, 2000 SATC / San Ant  Texas Pan-Ame Date Nov 22, 2003 AFC / Air Force  Toledo 7-7 Date Dec 27, 1980 Dec 5, 1981 Dec 18, 1982 Dec 17, 1983 Dec 19, 1984 Dec 30, 1985 Dec 2, 1986 Dec 18, 1990 Nov 23, 1991 Dec 18, 1990 Nov 23, 1991 Dec 18, 1990 Nov 19, 2000 Dec 29, 2001 Dec 3, 2003	Knoxville, Tenn.  -0  UD  San Antonio, Texas onio Tipoff Classic  rican 0-1  Location Colorado Springs, Colo. Classic  Location Dayton, Ohio Toledo, Ohio UD Arena	SATC	W/L 666 UD 57 57 UD 75 54 68 78 86 72 49 58 83 65	0p 63 0p 63 0p 63 66 69 71 56 83 76 91 77 73 73	Date W/L W/L W W U U U W U U W W W W W W U L U U U U
Date Dec 4, 1986  Texas-El Paso 1 Location Nov 25, 2000 SATC / San Ant  Texas Pan-Ame Date Nov 22, 2003 AFC / Air Force  Toledo 7-7 Date Dec 27, 1980 Dec 5, 1981 Dec 18, 1982 Dec 17, 1983 Dec 19, 1984 Dec 30, 1985 Dec 2, 1986 Dec 18, 1990 Nov 23, 1991 Dec 18, 1990 Nov 23, 1991 Dec 18, 1990 Nov 19, 2000 Dec 29, 2001	Knoxville, Tenn.  -0  UD  San Antonio, Texas onio Tipoff Classic  rican 0-1  Location Colorado Springs, Colo. Classic  Location Dayton, Ohio Toledo, Ohio UD Arena	SATC	W/L 666 UD 57 UD 75 54 68 78 866 72 65 71 62 49 58 83	0p 63 0p 63 0p 63 67 71 56 83 67 71 77	Date W/L UW/L W W U U W W W W W W W W W W W W W W W
Date Dec 4, 1986  Texas-El Paso 1 Location Nov 25, 2000 SATC / San Ant  Texas Pan-Ame Date Nov 22, 2003 AFC / Air Force  Toledo 7-7 Date Dec 27, 1980 Dec 5, 1981 Dec 18, 1982 Dec 17, 1983 Dec 19, 1984 Dec 30, 1985 Dec 2, 1986 Dec 18, 1990 Nov 23, 1991 Dec 18, 1990 Nov 23, 1991 Dec 18, 1990 Nov 19, 2000 Dec 29, 2001 Dec 3, 2003	Knoxville, Tenn.  -0  UD  San Antonio, Texas onio Tipoff Classic  rican 0-1  Location Colorado Springs, Colo. Classic  Location Dayton, Ohio Toledo, Ohio UD Arena Toledo, Ohio	SATC	W/L 666 UD 57 57 UD 75 54 68 78 86 72 49 58 83 65	0p 63 0p 63 0p 63 66 69 71 56 83 76 91 77 73 73	Date W/L W/L W W U U U W U U W W W W W W U L U U U U
Date Dec 4, 1986  Texas-El Paso 1 Location Nov 25, 2000 SATC / San Ant  Texas Pan-Ame Date Nov 22, 2003 AFC / Air Force  Toledo 7-7 Date Dec 27, 1980 Dec 18, 1981 Dec 18, 1982 Dec 17, 1983 Dec 19, 1984 Dec 30, 1985 Dec 2, 1986 Dec 18, 1990 Nov 23, 1991 Dec 18, 1990 Nov 23, 1991 Dec 18, 1994 Nov 19, 2000 Dec 29, 2001 Dec 3, 2003 Nov 30, 2004  Valparaiso 2-0 Date	Knoxville, Tenn.  -0  UD  San Antonio, Texas onio Tipoff Classic  rican 0-1  Location Colorado Springs, Colo. Classic  Location Dayton, Ohio Toledo, Ohio UD Arena Toledo, Ohio	SATC	W/L 666 UD 57 57 UD 75 54 68 78 86 72 49 58 83 65 62 UD	0p 63 0p 72 66 69 63 67 71 56 83 73 50 0p 0p	Date W/L W/L W W U U U W W W W W W W W W W W W W W
Date Dec 4, 1986  Texas-El Paso 1 Location Nov 25, 2000 SATC / San Ant  Texas Pan-Ame Date Nov 22, 2003 AFC / Air Force  Toledo 7-7 Date Dec 27, 1980 Dec 5, 1981 Dec 18, 1982 Dec 17, 1983 Dec 19, 1984 Dec 30, 1985 Dec 2, 1986 Dec 18, 1990 Nov 23, 1991 Dec 18, 1994 Nov 19, 2000 Dec 29, 2001 Dec 3, 2003 Nov 30, 2004  Valparaiso 2-0 Date Jan 9, 1988	Knoxville, Tenn.  -0  UD  San Antonio, Texas onio Tipoff Classic  rican 0-1  Location Colorado Springs, Colo. Classic  Location Dayton, Ohio Toledo, Ohio UD Arena Toledo, Ohio	SATC	W/L 666 UD 57 UD 75 54 68 72 65 71 62 49 58 83 65 62 UD 79	Op 63 Op 63 Op 72 66 69 63 67 71 56 83 76 91 77 73 73 50 Op 59	Date W/L W/L W W W U U W W W W W W W W W W W W W W
Date Dec 4, 1986  Texas-El Paso 1 Location Nov 25, 2000 SATC / San Ant  Texas Pan-Ame Date Nov 22, 2003 AFC / Air Force  Toledo 7-7 Date Dec 27, 1980 Dec 18, 1981 Dec 18, 1982 Dec 17, 1983 Dec 19, 1984 Dec 30, 1985 Dec 2, 1986 Dec 18, 1990 Nov 23, 1991 Dec 18, 1990 Nov 23, 1991 Dec 18, 1994 Nov 19, 2000 Dec 29, 2001 Dec 3, 2003 Nov 30, 2004  Valparaiso 2-0 Date	Knoxville, Tenn.  -0  UD  San Antonio, Texas onio Tipoff Classic  rican 0-1  Location Colorado Springs, Colo. Classic  Location Dayton, Ohio Toledo, Ohio UD Arena Toledo, Ohio	SATC	W/L 666 UD 57 57 UD 75 54 68 78 86 72 49 58 83 65 62 UD	0p 63 0p 72 66 69 63 67 71 56 83 73 50 0p 0p	Date W/L W/L W W U U U W W W W W W W W W W W W W W
Date Dec 4, 1986  Texas-El Paso 1 Location Nov 25, 2000 SATC / San Ant  Texas Pan-Ame Date Nov 22, 2003 AFC / Air Force  Toledo 7-7 Date Dec 27, 1980 Dec 5, 1981 Dec 18, 1982 Dec 17, 1983 Dec 19, 1984 Dec 30, 1985 Dec 2, 1986 Dec 18, 1990 Nov 23, 1991 Dec 18, 1990 Nov 23, 1991 Dec 18, 1994 Nov 19, 2000 Dec 29, 2001 Dec 3, 2003 Nov 30, 2004  Valparaiso 2-0 Date Jan 9, 1988 Feb 15, 1988	Knoxville, Tenn.  JO UD San Antonio, Texas onio Tipoff Classic  rican 0-1 Location Colorado Springs, Colo. Classic  Location Dayton, Ohio Toledo, Ohio UD Arena Toledo, Ohio	SATC	W/L 666 UD 57 UD 75 54 68 72 65 71 62 49 58 83 65 62 UD 79	Op 63 Op 63 Op 72 66 69 63 67 71 56 83 76 91 77 73 73 50 Op 59	Date W/L W/L W W W U U W W W W W W W W W W W W W W
Date Dec 4, 1986  Texas-El Paso 1 Location Nov 25, 2000 SATC / San Ant  Texas Pan-Ame Date Nov 22, 2003 AFC / Air Force  Toledo 7-7 Date Dec 27, 1980 Dec 5, 1981 Dec 18, 1982 Dec 17, 1983 Dec 19, 1984 Dec 30, 1985 Dec 2, 1986 Dec 18, 1990 Nov 23, 1991 Dec 18, 1994 Nov 19, 2000 Dec 29, 2001 Dec 3, 2003 Nov 30, 2004  Valparaiso 2-0 Date Jan 9, 1988 Feb 15, 1988	Knoxville, Tenn.  -0  UD  San Antonio, Texas onio Tipoff Classic  rican 0-1  Location Colorado Springs, Colo. Classic  Location Dayton, Ohio Toledo, Ohio UD Arena Toledo, Ohio	SATC	W/L 666 UD 57 57 UD 75 54 68 78 86 72 49 58 83 65 62 UD 79 57	0p 63 0p 72 66 69 63 67 71 77 73 73 50 0p 59 55	Date W/L W/L W W W W W W W W W W W W W W W W
Date Dec 4, 1986  Texas-El Paso 1 Location Nov 25, 2000 SATC / San Ant  Texas Pan-Ame Date Nov 22, 2003 AFC / Air Force  Toledo 7-7 Date Dec 27, 1980 Dec 5, 1981 Dec 18, 1982 Dec 17, 1983 Dec 19, 1984 Dec 30, 1985 Dec 2, 1986 Dec 18, 1990 Nov 23, 1991 Dec 18, 1990 Nov 23, 1991 Dec 18, 1994 Nov 19, 2000 Dec 29, 2001 Dec 3, 2003 Nov 30, 2004  Valparaiso 2-0 Date Jan 9, 1988 Feb 15, 1988	Knoxville, Tenn.  -0  UD  San Antonio, Texas onio Tipoff Classic  rican 0-1  Location Colorado Springs, Colo. Classic  Location Dayton, Ohio Toledo, Ohio UD Arena Toledo, Ohio	SATC	W/L 666 UD 57 UD 75 54 68 72 65 71 62 49 58 83 65 62 UD 79	Op 63 Op 63 Op 72 66 69 63 67 71 56 83 76 91 77 73 73 50 Op 59	Date W/L W/L W W W U U W W W W W W W W W W W W W W
Date Dec 4, 1986  Texas-El Paso 1 Location Nov 25, 2000 SATC / San Ant  Texas Pan-Ame Date Nov 22, 2003 AFC / Air Force  Toledo 7-7 Date Dec 27, 1980 Dec 5, 1981 Dec 18, 1982 Dec 17, 1983 Dec 19, 1984 Dec 30, 1985 Dec 2, 1986 Dec 18, 1990 Nov 23, 1991 Dec 18, 1994 Nov 19, 2000 Dec 29, 2001 Dec 3, 2003 Nov 30, 2004  Valparaiso 2-0 Date Jan 9, 1988 Feb 15, 1988  Vanderbilt 0-4 Date Dec 19, 1987 Jan 3, 1989	Knoxville, Tenn.  JO UD San Antonio, Texas onio Tipoff Classic  rican 0-1 Location Colorado Springs, Colo. Classic  Location Dayton, Ohio Toledo, Ohio UD Arena Toledo, Ohio Location UD Arena Valparaiso, Ind.  Location Nashville, Tenn. UD Arena	SATC	W/L 666 UD 57 UD 75 54 86 72 65 71 62 49 58 83 65 62 UD 79 57	0p 63 0p 72 66 69 63 67 71 56 83 76 91 77 73 73 50 0p 59 55	Date W/L W/L W W W W W W W W W W W W W W W W
Date Dec 4, 1986  Texas-El Paso 1 Location Nov 25, 2000 SATC / San Ant  Texas Pan-Ame Date Nov 22, 2003 AFC / Air Force  Toledo 7-7 Date Dec 27, 1980 Dec 5, 1981 Dec 18, 1982 Dec 17, 1983 Dec 19, 1984 Dec 30, 1985 Dec 2, 1986 Dec 18, 1990 Nov 23, 1991 Dec 18, 1994 Nov 19, 2000 Dec 29, 2001 Dec 3, 2003 Nov 30, 2004  Valparaiso 2-0 Date Jan 9, 1988 Feb 15, 1988  Vanderbilt 0-4 Date Dec 19, 1987 Jan 3, 1989 Jan 19, 1999	Knoxville, Tenn.  -0  UD  San Antonio, Texas onio Tipoff Classic  rican 0-1  Location Colorado Springs, Colo. Classic  Location Dayton, Ohio Toledo, Ohio UD Arena Toledo, Ohio	SATC	W/L 666 UD 57 UD 75 54 68 78 86 62 49 58 83 65 62 UD 79 57	0p 63 0p 72 666 69 63 67 71 77 73 73 50 0p 59 55	Date W/L W/L W W U U U W W W W W W W U U U W W W W
Date Dec 4, 1986  Texas-El Paso 1 Location Nov 25, 2000 SATC / San Ant  Texas Pan-Ame Date Nov 22, 2003 AFC / Air Force  Toledo 7-7 Date Dec 27, 1980 Dec 5, 1981 Dec 18, 1982 Dec 17, 1983 Dec 19, 1984 Dec 30, 1985 Dec 2, 1986 Dec 18, 1990 Nov 23, 1991 Dec 18, 1994 Nov 19, 2000 Dec 29, 2001 Dec 3, 2003 Nov 30, 2004  Valparaiso 2-0 Date Jan 9, 1988 Feb 15, 1988  Vanderbilt 0-4 Date Dec 19, 1987 Jan 3, 1989 Jan 19, 1999	Knoxville, Tenn.  JO UD San Antonio, Texas onio Tipoff Classic  rican 0-1 Location Colorado Springs, Colo. Classic  Location Dayton, Ohio Toledo, Ohio UD Arena Toledo, Ohio Location UD Arena Valparaiso, Ind.  Location Nashville, Tenn. UD Arena	SATC	W/L 666 UD 57 UD 75 54 68 86 72 65 71 62 49 58 83 65 62 UD 79 57	0p 63 0p 72 66 69 63 77 77 73 73 50 0p 59 55	Date W/L W/L W W W W W W W W W W W W W W W W

Virginia Tech 2- Date	Location		UD	Ор	W/L
Jan 25, 1992	UD Arena		75	71	W
Feb 10, 1992	Blacksburg, Va.		55	71	L
Feb 15, 1996			59	66	L
Feb 24, 1996	Blacksburg, Va.	0.4	59	79	L
Jan 18, 1997 Feb 13, 1997	UD Arena Blacksburg, Va.	2ot	98 65	103 84	L L
Jan 10, 1998	UD Arena		64	76	Ĺ
Feb 5, 1998	Blacksburg, Va.		66	68	L
Jan 4, 1999	Blacksburg, Va.		59	76	L
Jan 31, 1999	UD Arena	2 at 110	60	68	L
Feb 27, 1999 Jan 28, 2000	Philadelphia, Pa. Blacksburg, Va.	3ot A10	72 69	73 65	L W
Feb 27, 2000	UD Arena		63	68	Ľ
	O Conference Tourna	ment			
Western Kentu Date	cky 1-10 Location		UD	Ор	W/L
Dec 9, 1980	Dayton, Ohio		77	85	L
Jan 26, 1982	Bowling Green, Ky.		59	73	Ĺ
Jan 24, 1983	Dayton, OH		53	60	L
Jan 25, 1984	Bowling Green, Ky.		82	72	W
Feb 2, 1985	UD Arena		47	86	L
Jan 10, 1986 Jan 13, 1987	Bowling Green, Ky. UD Arena		75 52	104 78	L L
Feb 6, 1988	Bowling Green, Ky.		46	73	Ĺ
Feb 2, 1989	UD Arena		53	55	Ĺ
Feb 1, 1990	Bowling Green, Ky.		46	81	L
Feb 11, 1991	UD Arena		80	87	L
West Virginia 1	_0				
Date	Location		UD	Ор	W/L
Dec 8, 1979	Pittsburgh, Pa.	PIT	72	39	W
PIT / Pittsburgh	-				
	<b>D</b> 4.0				
Wisconsin-Gre	•		UD	On	W/L
Date Feb 5, 1987	Location UD Arena		84	Ор 73	W/L
1000, 1001	OD Alleria		0.		
Wisconsin-Milv	vaukee 1-1				
Date	Location		UD	0p	W/L
Dec 21, 1996 Dec 21, 1997	UD Arena UD Arena		79 59	70 61	W L
DCC 21, 1337	OD AICHA		55	01	
Wright State 2	6-3				
Date	Location		UD		W/L
Feb 4, 1974 Feb 11, 1974	Fairborn, Ohio Cincinnati, Ohio	LT	53 53	35 22	W
Feb 3, 1975	Dayton, Ohio	LI	79	43	W
Feb 2, 1976	Fairborn, Ohio		76	71	W
Feb 9, 1976	Dayton, Ohio	OVLT	72	50	W
Jan 26, 1977	Dayton, Ohio		88	54	W
Feb 7, 1977	Dayton, Ohio	OVLT	79	35	W
Feb 28, 1978 Jan 3, 1979	Fairborn, Ohio Dayton, Ohio		77 76	71 25	W
Mar 1, 1980	Cincinnati, Ohio	OAISW	86	48	W
Feb 11, 1981	Fairborn, Ohio	07.11011	75	77	Ĺ
Mar 7, 1981	Dayton, Ohio	OAISW	87	58	W
Feb 24, 1983	Dayton, Ohio		72	57	W
Feb 4, 1984 Jan 4, 1990	UD Arena UD Arena		95 93	60 55	W
Jan 4, 1990 Jan 2, 1991	Fairborn, Ohio		63	76	L
Feb 6, 1992	UD Arena		80	66	W
Dec 17, 1992	Fairborn, Ohio		58	54	W
Dec 20, 1993	UD Arena		62	61	W
Jan 5, 1995	Fairborn, Ohio		71	73	L
Dec 29, 1995 Dec 10, 1996	UD Arena Fairborn, Ohio		61 68	55 54	W
Dec 10, 1990 Dec 10, 1997	UD Arena		71	59	W
Dec 9, 1998	Fairborn, Ohio		75	54	W
Nov 20, 1999	UD Arena		69	46	W
Nov 17, 2000	Fairborn, Ohio		73	59	W
Dec 18, 2001	UD Arena		89 94	34	W
Dec 4, 2002 Dec 9, 2003	Fairborn, Ohio UD Arena		84 70	72 58	W
Dec 9, 2003 Dec 7, 2004	Fairborn, Ohio	ot	65	55	W
	ssociation for Interco				
Tournament					
	ley League Tourname rnament	nt			
LT / League Tou	manient				
Wyoming 1-0					
Date	Location		UD	Op	W/L
Nov 26, 1999	Laramie, Wy.		79	59	W


(avier 28-19					
Date	Location		UD	Op	W/L
eb 23, 1972	Dayton, Ohio		53	14	W
Dec 12, 1979	Dayton, Ohio		101	46	W
eb 22, 1981	Dayton, Ohio		91	51	W
Mar 6, 1981	Dayton, Ohio	OAISW	111	73	W
Dec 12, 1981	Dayton, Ohio		79	68	W
eb 1, 1983	Dayton, Ohio		80	46	W
eb 29, 1984	Cincinnati, Ohio		92	70	W
an 31, 1985	Cincinnati, Ohio		100	74	W
eb 28, 1985	UD Arena		90	33	W
an 29, 1986	UD Arena		82	53	W
eb 27, 1986	CIncinnati, Ohio		78	42	W
eb 19, 1987	Cincinnati, Ohio		60	51	W
eb 24, 1988	UD Arena		62	49	W
eb 4, 1989	UD Arena		66	54	W
Mar 4, 1989	Cincinnati, Ohio		68	75	L
eb 3, 1990	Cincinnati, Ohio		73	61	W
Mar 3, 1990	UD Arena		82	77	W
eb 2, 1991	UD Arena		75	64	W
eb 26, 1991	Cincinnati, Ohio		70	60	W
an 18, 1992	UD Arena		56	71	L
eb 15, 1992	Cincinnati, OH		79	94	L
an 2, 1993	UD Arena		61	76	L
eb 6, 1993	Cincinnati, Ohio		65	78	L
Mar 9, 1993	Notre Dame, Ind.	MCC	57	67	L
eb 2, 1994	Cincinnati, Ohio		70	78	L
Dec 10, 1994 eb 3, 1996	UD Arena	ot	77 82	87 78	L W
eb 3, 1996 eb 27, 1996	Cincinnati, Ohio UD Arena		85	70	W
an 4, 1997	UD Arena		83	80	W
an 21, 1997	Cincinnati, Ohio		73	64	W
an 13, 1998	Cincinnati, Ohio		71	86	Ľ
eb 16, 1998	UD Arena		85	82	W
Dec 23, 1998	Cincinnati, Ohio		76	66	W
an 10, 1999	UD Arena		76	82	L
Dec 21, 1999	UD Arena		78	77	W
eb 6, 2000	Cincinnati, Ohio		64	77	Ĺ
an 24, 2001	UD Arena		76	89	L
eb 18, 2001	Cincinnati, Ohio		62	84	L
Mar 4, 2001	Philadelphia, Pa.	A10	71	80	L
an 2, 2002	UD Arena		77	66	W
an 28, 2002	Cincinnati, Ohio		80	68	W
an 7, 2003	UD Arena		82	65	W
Mar 2, 2003	Cincinnati, Ohio		64	72	L
an 30, 2004	UD Arena		67	71	L
eb 27, 2004	Cincinnati, Ohio		50	62	L
an 3, 2005	UD Arena		51	64	L
an 27, 2005	Cincinnati, Ohio		54	73	L
	ssociation for Intere	collegiate Spo	rts for V	Vomen	1
oumament					
	ern Collegiate Confi		ment		
110 / Atlantic 1	O Conference Touri	nament			

**Youngstown State 0-1**Date Location
Feb 22, 1992 UD Arena UD Op W/L 65 89 L











# U.S.News 2005 EDITION COLLEGES Getting in-the Latest Tips Targeting the Right Schools How to Fixed the Maniey

# a national leader

## UD is...

- Ranked as one of the nation's Top 100 universities by US News & World Report
- One of the nation's ten largest Catholic universities and Ohio's largest private university, with an enrollment of more than 10,000 students, including more than 6,500

full-time undergraduates.

- A university founded in 1850 by the Society of Mary (Marianists), a Roman Catholic teaching order of priests and brothers.
- A residential learning community with more than 70 academic programs in arts and sciences, business administration, education and allied professions, engineering and law.
- A diverse community committed to educating the whole person and to linking learning and scholarship with leadership and service.
- A vibrant living-learning environment, where modern campus housing blurs the line between living and learning.

300 College 1



# **A National Leader In Service**

- UD was selected by the Templeton Foundation as having one of the nation's best service-learning programs that encourages students to contribute and learn through volunteer activity.
- •UD boasts one of the world's largest campus ministry programs. It sponsors 30 student-run service clubs, spring breakout trips, retreats and a certificate program in community service. Outside the classroom, more than 1,000 students perform scheduled service each year.









# The class academics


- UD is ranked seventh among national Catholic universities, and among the top 100 national universities in the country, according to the 2004 issue of America's Best Colleges from *U.S. News & World Report*.
- Of the 232 Catholic colleges and universities in the United States, UD is one of only 16 that rank as national universities.
- Among Catholic national universities, only the Notre Dame and Georgetown boast higher average alumni giving rates. Philanthropic support from alumni and friends totaled nearly \$20 million, up more than \$3 million over last year.
- The Princeton Review included UD in its 2004 guide, The Best 351 Colleges, and named it "one of the best in the Midwest." UD is one of 150 schools profiled in the first edition of The Best Midwestern Colleges.
- Connected learning was made a reality as development of the general education program and its connection to professional education have been supported by several grants from the National Endowment for the Humanities (including matching grants to fund the

Alumni Chair in the Humanities and the Humanities Fellows).

- UD was first in the country to offer an undergraduate degree program in human rights.
- Professor Aparna Higgins received the 2005 Mathematical Association of America's most prestigious award for teaching.














- UD was named one of the most significant campus sites in the country as judged by the American Society of Landscape Architects. Just 22 campus sites made the final list. Other Centennial Medal winners included the U.S. Capitol grounds, New York's Central Park and San Francisco's Ghiradelli Square.
- UD was named one of the top "schools with the most beautiful campus in an urban setting" in the 2004 edition of *The Unofficial, Unbiased Guide to the 328 Most Interesting Colleges* from Kaplan Publishing.



# -

# Januastic facilities



- •Baseball
- Softball
- •Track & Field
- •Football

Located adjacent to the UD Arena, the state-of-the art UD Arena Sports Complex includes the \$4 million Time Warner Cable Stadium for baseball, the UD Softball Stadium, the Jerry Von Mohr Practice Field and the future site of the Courtyard by Marriott at the University of Dayton.

# Soccer

A \$1.2 million renovation was recently completed, which included a state-of-the-art grass playing surface and terraced seating, to make it one of the nation's most unique soccer venues. Women's soccer annually ranks among the top 25 in attendance.

# Golf (NCR South Course)

A Golf Digest Top 100 course, NCR's South Course has hosted the 1969 PGA Championship (won by Ray Floyd), the 1986 U.S. Women's Open (won by Jane Geddes) and the 2005 U.S. Senior Open (won by Allen Doyle). NCR Country Club also hosts numerous local and regional PGA events and played host to the 2003 Atlantic 10 Men's Golf Championship.



# ·Baseball

Part of the UD Arena Sports Complex, Time Warner Cable Stadium is a the \$4 million home to UD Baseball. The stadium features covered chair-back seating, a press box, concessions and restrooms. Located down the right field line is an indoor hitting cage, which also includes locker rooms. The playing surface is a natural grass field with state-of-art drainage and irrigation.

# •Volleyball

The third-largest volleyball-only venue in the NCAA, the Frericks Center features a Sport Court surface and seating for 5,000. An extensive seating renovation and environmental graphics package was completed during the summer of 2004. The facility is named for the late Thomas J. Frericks, the Flyers' longtime Director of Athletics, and was the former home of Dayton Basketball.

ERICKS CEN

# Football

Located adjacent to the UD Arena, the 11,000-seat
Welcome Stadium (named for the late Percival
Welcome, longtime Director of Athletics for the City
of Dayton Public Schools) features a video replay
scoreboard, lights and turf. The Flyers have won
nearly 85 percent of their games at Welcome
Stadium.

# •

# **ADMINISTRATION**



# **Dr. Daniel J. Curran**

### **President**



Daniel J. Curran leads one of the top 10 Catholic universities in the United States and the largest independent university in Ohio. The Philadelphia native became the University of Dayton's 18th president and first lay leader on July 1, 2002.

He's collaborating with administrators and faculty to craft Vision 2010: A Commitment

to Excellence, a long-range strategic plan that will expand the University of Dayton's reputation as a Catholic leader in higher education, extend its reach globally and improve diversity on campus.

Under Dr. Curran's leadership, the University of Dayton is enjoying tremendous momentum. For the past two years, UD attracted record applications for its first-year class and record sponsored research dollars. The University started new exchange programs in China, established centers of excellence in nanotechnology and fuels and combustion and opened a \$22 million science center. In addition, UD constructed two facilities that combine living and learning — Marianist Hall, a modern residence hall with learning spaces, and ArtStreet, an imaginative housing and arts education complex in the student neighborhood. RecPlex, a fitness and recreation complex, is expected to open in 2006.

As a member of the National Collegiate Athletic Association's Division I board of directors, he helped shape academic reforms designed to improve the graduation rate of student-athletes. He's currently serving on the NCAA's sports wagering task force.

He has quickly immersed himself in the region, focusing on economic development and high-tech issues. He chairs the Wright Brothers Institute board and serves on nearly two dozen others, including the Dayton Development Coalition, Dayton Area Chamber of Commerce, National Composite Center and Miami Valley Research Foundation. In the state, the governor tapped him for the Ohio Aerospace and Defense Advisory Council.

Colleagues praise him for his collegial leadership style, vision, energy, approachability and strong commitment to social justice.

A sociologist by training, Dr. Curran spent 23 years in various administrative and faculty positions at Saint Joseph's University in Philadelphia, most recently as executive vice president and vice president for academic affairs. He's a noted scholar in criminology, juvenile justice and social problems, with a deep interest in international issues.

His passion for social justice runs deep. At his presidential installation ceremony in April 2003, he noted that a Catholic university must be "a force for social change. As a community of learners and educators, we must analyze the causes of social injustice and educate professionals with a conscience."

He has served on the boards of Saint Joseph's Carpenter Society, a nonprofit organization that purchases and rehabilitates homes in Camden, N.J., and Philadelphia's Summerbridge Program, a college-prep program for minority middle-school students. For six years, he traveled with students to Tijuana, Mexico, on a service-learning project. He received the 2002 Eternal Flame Award, an international award given for "exceptional contribution to the field of Holocaust education."

Most of Dr. Curran's research has focused on ways to address social inequality. His prolific scholarly record includes eight books, most of which he co-authored with his wife, Claire M. Renzetti, former chair of the sociology department at Saint Joseph's University. Theories of Crime: A Reader was published in 2003, and the two are working on updated editions of Women, Men and Society: The Sociology of Gender and Social Problems: Society in Crisis. In 1993, the University of Pittsburgh Press published his Dead Laws for Dead Men, a historical analysis of coal mine health and safety legislation.

Before becoming a vice president at Saint Joseph's University, Dr. Curran served as dean of the College of Arts and Sciences for four years. He started his academic career there in 1979 with a series of faculty positions in the department of sociology, including chair from 1988 to 1992. As a professor of sociology, he has taught courses in criminology, social problems, juvenile justice and white-collar crime. Dr. Curran also served as president of the faculty senate at Saint Joseph's University.

In 1990, he served as a Fulbright Senior Scholar at the University of Melbourne in Australia. He holds a concurrent professorship at Nanjing University in China.

Dr. Curran earned a Ph.D. from the University of Delaware in 1980 after receiving a master's degree from Temple University in 1978 and a bachelor's degree from Saint Joseph's University in 1973—all in sociology. Dr. Curran and his wife, Claire, have two sons, Sean and Aidan.

# **Ted Kissell**

# 1

Ted Kissell begins his 13th year as Vice President/Director of Athletics at the University of Dayton. Kissell's tenure at UD has seen the Athletics Division transform into a widely-successful broad-based program to keep in step with the changing trends in college athletics.

As Kissell has implemented his strategic plan, championships have followed. In the last 2005), UD has won 22 conference championships

eight years (1998-2005), UD has won 22 conference championships and seen 16 teams reach post-season. In the eight years prior to that (1990-98), the Flyers only had seven conference championships and one tournament appearance.

Only the sixth AD in school history, Kissell is charged with the oversight of 17 intercollegiate athletics programs, the University of Dayton Arena and the surrounding Arena Sports Complex. As a University Vice President, Kissell serves on the University's President's Council and is a member of the President's Cabinet. Beyond the University, he is chair of Atlantic 10 Conference Finance Committee and a member of the A-10 Executive Committee.

A vital component of the Flyer master plan is a men's basketball program that is in consistent contention for a post-season bid. The progress of the men's basketball program in the last seven years toward greater national prominence has been marked by three NCAA bids; three NIT bids and an average of more than 20 wins a season. Annual basketball-related revenues have risen from \$1.8 million to \$8.8 million since Kissell came to UD in 1992.

The success of the men's basketball program has provided resources and allowed the operating budget to grow nearly \$10 million to support Kissell's strategy of building broad-based competitive results

throughout Flyer sports programs. Women's soccer has earned five NCAA tournament appearances including a berth in the "Sweet Sixteen" in 2001 and has won eight of the last nine A-10 regular season championships. Women's volleyball has earned two consecutive NCAA tournament appearances and has won five A-10 titles (regular season and/or tournament). Men's soccer has won four A-10 titles, and baseball has raised the school record for wins in a season three times in the last five years.

Kissell has also invested in UD football to maintain its position as the model for Division I non-scholarship football programs. A grass practice facility and charter flights have advanced UD's competitive position. UD football has gained nationwide attention with 28 consecutive winning seasons and won outright or shared the Pioneer Football League championship eight of the 12 years the league has been in existence. The Flyers also won the 2002 NCAA Division I-AA Mid-Major National Championship.

Strong performance on the field has not come at the expense of a high level of performance in the classroom. The Flyers' combined cumulative grade point average has steadily risen to 3.14, the best in school history. Ub has had 25 Academic All-Americans in the last five years. Only Nebraska, Rensselaer Poly and Rice had more. Dayton's 174 student-athletes on the Atlantic 10 Commissioner's Honor Roll were the third-most in the conference, even though the Flyers participate in fewer A-10 sports than all but one school.

Providing strong, positive experiences and support for student-athletes is paramount in developing competitive athletic programs. During the last eight years, the Athletics Division has added full-time staff in the areas of academic support, strength and conditioning and athletic training.

UD's student-athletes are also educated on the subjects of time management, better nutrition and even

### **Vice President/Director of Athletics**

public speaking. Travel to away athletics contests has been upgraded across the board to provide the better accommodations and itineraries for athletes to be able to focus on academics while on the road and minimize the amount of class time missed.

A high-water mark of Kissell's administration is the implementation of a gender equity plan that provides men and women student-athletes with equitable opportunities in line with the university's general population. A U.S. News & World Report ranks UD in the top 15 in Division I gender equity. Additionally, the Athletics Division has worked with the University to implement an aggressive program to increase minority opportunities for student-athletes.

Kissell's plan also includes improved facilities. Development of the Arena Sports Complex (a 25-acre project in full view of I-75 and an attractive southern gateway to the city of Dayton) began with a \$13 million renovation to the University of Dayton Arena, completed in 2002. Since then, the University has added a running track, the Jerry Von Mohr Football Practice Field, Time Warner Cable Stadium for baseball and a softball stadium that was completed for the 2005 season. The next ingredient will be the "Courtyard By Marriott at the University of Dayton" that will open during the 2005-06 school year. Along with the hotel, future plans include a restaurant, a multi-use field and farther down the Great Miami River, a boathouse for the rowing team.

The Arena Sports Complex is the most visible of the upgrades, but every locker room in the Frericks Center has also been renovated, along with venue upgrades for soccer and volleyball.

A native of Chicago, Kissell holds two history degrees - a B.A. from Elmhurst College in 1969 and an M.A. from Northern Illinois University in 1972. Ted's family includes his wife Deanna, four children - Ted Jr., Jennifer, Sarah and Katie, and one grandson, Teo.





# Tim Wabler

### **Associate Vice President for Athletics**



Tim Wabler begins his 11th year in athletics at the University of Dayton. A former Flyer student-athlete himself, Wabler's primary duties include the administration of all of UD's sports programs and support services

In the decade Wabler has been part of the Dayton Athletics Division, the Flyers have experienced significantly improved competitive success. In the last eight years, UD has had 22

conference championships and 16 teams reach the post-season. In the eight years prior to that, the Flyers only had seven conference championships and one tournament appearance

The highlights include a fourth-place finish in the 2001-02 Atlantic 10 Commissioner's Cup (all-sport) standings, its best-ever finish. In 2003-04, three Flyer teams advanced to the NCAA tournament in the same school year, the very first time that happened in UD history. Women's soccer has won the A-10 Championship seven years in a row and advanced to NCAA play five of the past six years. Men's basketball has averaged more than 20 wins a season over the last six years. The volleyball team earned its first NCAA bid in 2003 by winning the A-10 Tournament, and returned to the tournament with another conference title in 2004. Men's cross country has won the national cross country only championship the last two times it has entered the meet. The baseball team has reached or surpassed the UD record for wins in a season three times in the last five seasons. And the Flyer football team has won the Pioneer Football League championship eight times in the 12-year history of the league.

As success on the field has improved, UD student-athletes have also performed in the classroom. The Flyers' combined cumulative grade point average has steadily risen to 3.14, the best in school history LID has had 25 Academic All-Americans in the last five years Only Nebraska, Rensselaer Poly and Rice had more. Dayton's 174 student-athletes on the Atlantic 10 Commissioner's Honor Roll were the third-most in the conference, even though the Flyers participate in fewer A-10 sports than all but one school. UD had the most players on the PFL Academic Honor Roll for the fourth straight year in 2004.

Wabler managed the implementation of a gender equity plan that provides men and women student-athletes with equitable opportunities in line with the university's general population. A U.S. News & World Report ranks UD in the top 15 in Division I gender equity. Additionally, the Athletics Division has worked with the University to implement an aggressive program to increase minority opportunities for student-athletes.

Wabler is overseeing the Athletics' Division efforts to provide top-notch facilities for the next generation of Flyer student-athletes with the creation of the Arena Sports Complex. Development of the Arena Sports Complex began with a \$13 million renovation to the University of Dayton Arena, completed in 2002, Since then, the University has added a running track, the Jerry Von Mohr Football Practice Field, Time Warner Cable Stadium for baseball and a softball stadium that was completed for the 2005 season. The next ingredient will be the Courtyard By Marriott at the University of Dayton that will open during the 2005-06 school year. Along with the hotel, future plans include a restaurant, a multi-use field and farther down the Great Miami River, a boathouse for the rowing team.

Early in Wabler's tenure, the Athletics Division built the \$4.3 million Donoher Basketball Center, an addition to the UD Arena, to provide new facilities for men's and women's basketball and football. The entire facility, which was dedicated in June of 1998, was conceived, planned and completed in 20 months time. In those 20 months, the entire \$4.3 million cost was paid for by charitable gifts to the University. On campus, renovations to Baujan Field (soccer) and the Frericks Center (volleyball) have improved those facilities to among the best in the Midwest

Including the Arena Seating Plan, gifts to Athletics total over \$4.5 million annually.

Wabler, a Dayton native, is in charge of all coaches' contracts for the Athletics Division, and manages radio and TV agreements. Wabler is also the administrator who oversees UD's athletic fund-raising efforts and long-term finances. Radio and television agreements have been expanded to increase exposure for Flyer athletics. Dayton had a record 30 men's basketball games on television last year. Football and basketball games are heard internationally on the World Wide Web. UD women's basketball is also broadcast on News/Talk 1290 WHIO. In addition, Flyer basketball, football, volleyball and soccer games are broadcast in the Dayton area on Time Warner Cable.

Wabler has been actively involved in numerous A-10 Conference committees, including the Championships Review Committee, Baseball Committee and Soccer Committee.

A 1974 graduate of UD's School of Business Administration, Wabler has also completed the Sports Management Institute Executive Program. A former member of UD's Athletic Board, Wabler was a fouryear letterwinner and three-time Pitcher of the Year for UD. He served as team captain as a senior. Tim and his wife Arlene have two daughters. Sarah and Leigh Anne.

# Cindy Hartma

# Associate Director of Athletics/ Senior Woman Administrator



Cindy Hartmann, a member of the University of Dayton athletics staff for the past seven years, serves as associate director of athletics and senior woman administrator. She is responsible for the development, implementation and adherence to the University's policies and procedures in accordance with NCAA. Atlantic 10 and University regulations as well as managing the of-

fice of academic services for student-athletes. She manages the National Letter of Intent program along with allocation and distribution of athletic grant-in-aid, and also serves as sports program administrator for women's basketball, volleyball and softball.

In June 2002, Hartmann was selected to the NCAA Division I Women's Basketball Committee in which she is entering her last year of a four-year term. She is also a member of the Atlantic 10 Women's Basketball Committee. She is a member of the National Association of Collegiate Women Athletic Administrators. She currently serves on the University of Dayton Inclusion and Diversity Council and the University's Rector's Council. In 2001-02, she served as a representative to the NCAA Academic/Eligibility/Compliance Cabinet.

Before coming to Dayton, Hartmann worked at the University of Connecticut, where she served as compliance coordinator from 1996-1998. Prior to that, she was assistant compliance coordinator for one year. Hartmann served as sports information director at Georgia Perimeter College (known then as DeKalb College) from 1994-95. Hartmann has a Masters in Education-Sports Administration from Georgia State University and a Bachelor of Science degree in communication/photojournalism from Syracuse University. She was a fouryear basketball letterwinner for the Orangewomen. Cindy and her husband, Troy, reside in Springboro, Ohio, with their two children, Samuel and Olivia.

# Michael O'Hare<sub>rn.</sub>

## **Faculty Representative**



Dr. Michael O'Hare. Professor of Physics and Professor of Electro-Optics, was named faculty representative to the NCAA in 1998. Dr. O'Hare has been in the Department of Physics at the University of Dayton since 1966 and has served as chair of the department since 1983. Dr. O'Hare has Aphysics at all levels and has research experience in atomic, molecular, solid-state and opti-

He has served as a consultant and visiting scientist to the Wright-Patterson Air Force Materials Laboratory. Most recently, Dr. O'Hare was a co-prinicipal investigator on a NASA sponsored NOVA grant to design curricula for developing scientific literacy in preservice teachers.

 $\hbox{ Dr. O'Hare's duties as faculty representative to the NCAA include: }$ taking an active role in the institutional control of the intercollegiate athletics program; representing a faculty viewpoint and faculty oversight and advice in the administration of the athletics program; involvement in the assurance of academic integrity of the athletics program and the maintenance of the welfare of the student-athletes; and monitoring of performance of the student-athletes

Dr. O'Hare and his wife, Patricia, have four daughters, all of whom graduated from the University of Dayton.

# **Athletics Division Directory**

Ted Kissell	229-216
Vice-President/ Director of Athletics Tim Wabler	229-459
Associate Vice President for Athletics Cindy Hartmann	. 223-433
Cindy Hartmann  Associate Director of Athletics / Sr. Woman Adminis	229-376
Tim O'Connell	. 229-463
Associate Director of Athletics / Director of UD Arena Joe Owens	ı . 229-266;
Assoc. Dir. of Athletics / Dir. of Athletic Performance Mike Kelly	!
Assistant Director of Athletics / Head Football Coac	h
Ken Keck	
Kara Maicher	229-487
Assistant Director of Athletics  James Brothers	. 229-282
Assistant Director of Athletics  Dawn Mamula	220-455
Assistant Director of Athletics	. 223-433
Jeff Boeckman	. 229-465
Assistant Director of UD Arena Operations  Tony Caruso	
Equipment Manager	
Donna Cox Ticket Office Secretary	
Mollie Cummins	. 229-463
UD Arena Secretary Peggy D'Amico	229-455
Ticket Office Assistant  Mike DeGeorge	229-441
Athletic Publications Coordinator  Jason Dunn	225-441
Assistant to the Director of Athletics	229-XXX
Assistant to the Director of Athletics Steve Foster	. 229-440
Head Trainer  Margaret Gantt	229-371
Assistant Business Manager  Mark Geller	. 229-486
Marketing Assistant	
Vera Gomes	
Dave Harper	. 229-217
Director of Athletic Development  Rocky Houck	. 229-588
Assistant Director of UD Arena/Concessions <b>Doug Hauschild</b>	. 229-439
Director of Sports Information/Media Relations  Chris Kraft	
Accietant for Athletice Administration	
Evey Landis	
Gary McCans	229-487
Katv Monnette	229-500
Assistant Director of Marketing  Ted Moraites	. 229-486
Event Services Manager Todd Muckerheide	
Director of Corporate Sales	
Dick Netzley	
Megan Pease	229-370
Tom Ryan	229-371
Business Office Assistant  Debbie Seaman	229-216
Executive Assistant to Director of Athletics  Nate Seymour	220-443
Associate Head Trainer	
Cindy Siler	
Maggi Snider  Assistant Director of Ticketing Services	229-511
Julie Steinke	229-274
Academic Coordinator  Robyn Swensen	229-441
Ticket Office Assistant  Mark Thobe	
Coordinator of Strength & Conditioning	
Assistant Director of Athletics Communication	. 229-441
Sara Thomas	229-443
Assistant Trainer  Matt Uchtman	. 229-459
Assistant Director of UD Arena Operations Sue Wheeler	
Senior Secretary for Athletic Business	
Kevin Wilkinson Assistant Director of Sports Information	
Kaname Yamaguchi Assistant Trainer	229-443
Assistant name	

2005-06 Dayton Basketball





# SUPPORT SERVICES





# The mission of the Division of Intercollegiate Athletics at the University of Dayton reflects the mission of the University by using the laboratory of fields of play and arenas of competition to educate young people to "LEARN, LEAD AND SERVE."

# That mission is embodied in the following core purposes:

- To educate the total person by integrating the primary academic purposes with educational possibilities and opportunities for young people beyond the classroom;
- ·To teach the value of community and family through collaboration and teamwork;
  - ·To instill the fundamentals of sportsmanship, adhering to the values of respect, fairness, civility, honesty and responsibility;
- To teach the tools of achievement, including self-discipline, personal responsibility and the setting of high standards;
  - ·To develop the individual talents of our student-athletes within the context of shared team goals;
  - ·To enhance diversity and minority opportunity at the University of Dayton; and
    - · To advance the University of Dayton locally, regionally and nationally.

# **Academic Services**

The mission of Academic Services for Student-Athletes at the University of Dayton is to provide the services necessary to ensure that the student-athletes, while competing athletically, will progress academically towards a bachelors degree from the University of Dayton. Academic Services for Student-Athletes promotes a total person concept to the student-athletes, a concept that stresses the student-athletes' abilities to excel in athletic competition, attain academic achievement and develop positive character traits that will be of sustaining value to the individual and society.

Athletic accomplishments do not come at the expense of academic performance at UD. In 2003, the University of Dayton was ranked No. 8 nationally in NCAA graduation rates of the over 300 NCAA Division I institutions. This is a tremendous accomplishment and exhibits the continuing importance placed upon academic success at Dayton.

As success on the field has improved, UD student-athletes have also performed in the classroom. The Flyers' combined cumulative grade point average has steadily risen to 3.14, the

best in school history. UD has had 25 Academic All-Americans in the last five years. Only Nebraska, Rensselaer Poly and Rice had more. In the most recent release, Dayton's 174 student-athletes on the Atlantic 10 Commissioner's Honor Roll were the third-most in the conference, even though the Flyers participate in fewer A-10 sports than all but one school. UD had the most players on the PFL Academic Honor Roll for the fourth straight year in 2004.



114



# Goals of the University of Dayton Student-Athlete Academic Services:

- · To offer assistance with tutorial and study skills.
- $\cdot$  To provide a facility with an atmosphere conducive to studying.
- To enhance student-athletes' knowledge through probing/ questioning of thoughts, ideas and reactions.
- To stimulate the student-athletes' thought process with different ideas other than their own.
- · To develop and encourage critical thinking.
- · To monitor the study patterns of the student-athlete.
- To develop study strategies to achieve academic success at the University of Dayton.
- · To enhance the academic motivation of the student-athletes.
- · To help develop academic responsibility in each student-athlete.
- To develop appropriate collaborative learning experiences for student-athletes that facilitate their mutual support.

114 2005-06 Dayton Basketball

# **SUPPORT SERVICES**

# **Sports Medicine Staff**

At the University of Dayton, the health and well being of our studentathletes is a primary concern. We strive to prevent injuries through pre-participation physical examinations, well-designed conditioning programs, warm-ups, proper practice planning, and appropriate equipment selection. When an athletic injury occurs, our goal is to provide the best medical care possible from the initial first-aid to the follow-up care and rehabilitation.

There are two Athletic Training Rooms in operation at the University of Dayton. The Arena Training Room is located in the Donoher Basketball Center and utilized by Arena Complex teams for practices and games. The Frericks Center training room is open year round and is utilized for treatment and rehabilitation to all sports in the mornings and serves those sports that operate out of the Frericks Center in the afternoon.

### **STAFF**

The University of Dayton Sports Medicine Staff consists of a team of Family Practice Physicians and Orthopedic Consultants and four full-time and two graduate assistant certified and licensed Athletic Trainers, any of whom may be consulted regarding injuries or illnesses. In particular instances the Head Team Physician may refer athletes to other physicians or specialists. However, the Head Team Physician supervises the status of all athletes referred to other physicians or specialists and has the final authority with regard to all medical disqualifications, treatment, and return to play. Referrals to specialists will be made through the Team Physicians or Athletic Trainers only.

Trained personnel are present at all athletic contests and, where possible, at all practices to insure prompt medical attention. Priority for coverage is given to those sports where the risk of injury is greatest. The Sports Medicine Staff works closely with the coaching staff to keep them informed regarding the medical status of the athletes.



Steve Foster, ATC, LAT Head Trainer




Kaname Yamaguchi, ATC, LAT Assistant Trainer



Nate Seymour, ATC, LAT, CSCS Assoc Head Traine



Dusty Rhodes, D.O. Asst. Team Physician



Art Bok, D.O.



# Sean Convery, M.D.



Dr. Sean Convery is in his fourth year heading up Dayton's medical staff. Convery's primary full-time position is serving as the medical director of The Sports Medicine Center at Miami Valley Hospital in Dayton. In addition, he is a faculty member in the Family Practice Residency Program at Miami Valley Hospital; associate clinical professor in the Department of Family Practice at Wright State University School of Medicine; school physician for the Kettering City School District; and team physician at Kettering Fairmont High School.

Convery is past president of the Miami Valley Academy of Family Practice and serves as Montgomery County Medical Association delegate to the Ohio State Medical Association. He is a member of the American College of Sports Medicine and a charter member of the American Medical Society for Sports Medicine. Convery is active within the Dayton community, having been involved as a volunteer physician for the Nike Tour, Jingle Bell Run for Arthritis, Dayton River Corridor Classic and Special Olympics.

A 1977 summa cum laude graduate of the University of Steubenville in Steubenville, Ohio, Convery holds a Bachelor of Arts in chemistry. He is a 1981 graduate of the Wright State University School of Medicine. He is a board certified family practice physician with additional certification in sports medicine. A Philadelphia native, Convery currently resides in Centerville.



Sara Thomas, ATC, LAT Assistant Trainer



Mike Barrow, M.D. Asst. Team Physician



Team Physician Emeritus



# **Orthopedic Consultant**

Former Flyer football standout Dr. Tim Quinn serves his alma mater as the orthopedic consultant for UD Athletics. A 1973 graduate, Quinn has been associated with the Flyers in this capacity since 1988. He was a two-time First Team Academic All-America, and was chosen a National Football Foundation/College Football Hall of Fame Scholar-Athlete in 1972. A versatile player, he was a starter at linebacker and on the defensive line in his career. He is also a two-time winner of UD's John L. Macbeth Memorial Scholar-Athlete Award.

Quinn received his medical degree from Ohio State in 1976, and then received a fellowship to study at the International College of Surgeons in London, England. He is a Fellow of the American Academy of Orthopedic Surgeons, and a member of the Orthopedic Society for Sports Medicine and Arthroscopy Association of North America.

Quinn's father Joe played and coached football at UD, and is a member of UD's Athletic Hall of Fame. The Quinn family -- Tim, his father Joe, his brother Dan and his uncle Fran -- combined for 14 football letters. Dr. Quinn is in his 26th year of orthopedic surgery in Dayton.

2005-06 Dayton Basketball 115

Jim Klosterman, M.D.

# **STUDENT-ATHLETE SERVICES**





# What is a prospective student-athlete/"prospect"?

A prospect is any student who has started classes for the ninth (9<sup>th</sup>) grade, any student who receives financial assistance or other benefits from UD and/or its athletics representative that are not normally provided to prospective students generally.

You become a "recruited prospective student-athlete" at a particular college if any coach or representative of the college's athletics interests (booster or representative) approaches you (or any member of your family) about enrolling and participating in athletics at that college. Activities by coaches or boosters that cause you to become a recruited prospective student-athlete are:

- · Providing you with an official visit\*
- Placing more than one telephone call to you or any other member of your family
- · Visiting you or any other member of your family anywhere other than the college campus
  - \* You may take a maximum of five "official visits" with no more than one to any single institution

# **NCAA Compliance**

### The NCAA and You

The University of Dayton is committed to the principle of institutional control in operating its athletics program in a manner that is consistent with the letter and spirit of NCAA, conference and university rules and regulations. The University's commitment is to maintain control of its athletics programs through cooperation between responsible administrators, coaches, faculty, all institutional staff members, student-athletes and representatives of the University's athletics interests.

# Who are UD Athletics Representatives/Boosters\*?

- · Any current and former member of any UD Athletics Division fan support group
- · Any contributor to UD Athletics or booster group members
- · Season ticket holders
- · Anyone who has helped arrange employment or employed a current or prospective student-athlete
- · Anyone who has been involved, in any way, in the promotion of Flyer Athletics
  - \*Please note: Once you become an athletics representative, you retain that identity indefinitely.

### What are Extra Benefits?

An extra benefit is any special arrangement by a UD staff member or an athletics representative to provide a prospective or enrolled student-athlete or his/her family with a benefit not specifically authorized by NCAA regulations. Impermissible extra benefits would include, but are not limited to:

- · Cash or loans of any amount
- · Co-signing or arranging a loan
- · Gifts or discounted/free services (e.g., airline tickets, merchandise, etc.)
- · Rent-free or reduced-cost housing
- $\cdot$   $\;$  Employment of a student-athlete at a rate higher than wages paid for similar work
- · Payment to a student-athlete for work not performed

# A Message to Prospects...

To participate in varsity athletics, student-athletes must receive "qualifier" status determined by the NCAA Clearinghouse. Please visit www.NCAAClearinghouse.net for further information.

It is never too early for studentathletes to start planning for college. Call the NCAA's "Wanna Play? Know the Rule" hotline at 1-800-638-3731 to hear recorded information and order your free copy of the NCAA Guide for the College Bound Student-Athlete.




116 2005-06 Dayton Basketball



# **MEDIA INFORMATION**





# **On Television**

# 2005-2006 Women's Basketball Television Schedule:

(as of press time)

<u>Date</u>	<u>Opponent</u>	<u>Time</u>	<u>Network</u>
Feb 5	St. Bonaventure	2 p.m.	A10TV
Mar 5	A-10 Semifinals	TBD	A10TV
Mar 6	A-10 Championship	5 p.m.	ESPN2

Time Warner Television in Dayton, Ohio will produce selected games for the Flyers, to be aired locally in the Miami Valley. The Emmy-Award winning Atlantic 10 Television Network will broadcast UD's regular-season game at home versus St. Bonaventure on Feb. 5, regionally in Atlantic 10 cities. The Atlantic 10 Television Network will also carry the A-10 Semifinals, with Championship airing on ESPN 2. The A-10 Television Network is broadcast on nine affiliates in eight states (plus Washington, DC) and reaches more than 27.1 million homes.







# **In Print**



Bucky Albers has been the Dayton Flyer beat writer for *The Dayton Daily News* for 16 years now, but has been following UD basketball closely since 1950 (when he was 12!). His columns, reports and game stories are not only published in the Dayton Daily News, but but also on the DDN's website: www.daytondailynews.com by the following morning.

**Bucky Albers** 



# **On The Radio**

Selected UD Women's Basketball home games will be broadcast by NewsTalk 1290 WHIO-Radio in Dayton. UD's on-campus radio station, Flyer Radio 99.5 FM along with Information Radio 1610 AM will also carry selected women's basketball home games live. All three radio outlets have live streaming capabilities on the Web. For information and broadcast schedules, visit DaytonFlyers.com



118

# On The Web www.daytonflyers.com

As can be expected, the worldwide web is an excellent place to stay informed about Flyer hoops. The Flyers' newly designed website launched this fall was designed by College Sports Online. It is maintained by UD Athletics Communication and has the most comprehensive data about the Flyers.

Fans can follow the action with live scoring called GAMETRACKER. Live scoring will be available for all home games and most road games, and features interactive tools to display game data, individual and team stats and much more. GAMETRACKER is also available for all of UD's home contests in football, soccer, volleyball and baseball.

Within one hour following basketball home games, the box score, game notes and photos will be available. After road games, box scores and game information will be made available as soon as possible. From DaytonFlyers.com, you can also access Atlantic 10 Conference information, Top 25 polls, player features, game notes and much more.



118 2005-06 Dayton Basketball





# **MEDIA INFORMATION**

# **To The Media**

### **Media Credentials**

Credentials are issued to accredited members of the media by Doug Hauschild in the Athletics Communication Office (937-229-4390) at least 24 hours prior to each game. Media passes will be picked up at the media entrance gate, next to the loading dock in the back of the UD Arena.

### **Photo Credentials**

Photo passes for Flyer games will be issued by the Athletics Communication Office to accredited members of the media only. All requests must be made at least 24 hours prior to each home game. Still photographers are restricted to the right side of the basket at either end of the floor (per NCAA Tournament guidelines) unless prior arrangements are made with Doug Hauschild in the Athletics Communication Office (937-229-4390). Also, no flash photography is permitted unless approved in advance.

### **Press Room Services**

The basketball press room is located beneath the administrative offices at the UD Arena. It can be reached via the ramp that connects the outside to courtside. Team information, game programs, and starting lineups with game officials will be available before the game. Halftime stats will be delivered to press row at intermission and a full NCAA box with play-by-play will be furnished to members of the working press. Coaches' quotes and possibly featured player quotes (depending on the game) will also be made available. This information will be available about 30 minutes following each home game at www.DaytonFlyers.com.

## Post Game Filing

Fax service is available at the Arena. The press room will be equipped with three telephones available on a first-come, first-served basis. Persons requiring telephones at courtside should order phones through Doug Hauschild in the Athletics Communication Office (937-229-4390). Those ordering phone service directly through Ameritech cannot be guaranteed courtside placement. Accessible wireless internet is available at courtside and in the media work room.

# **Press Row**

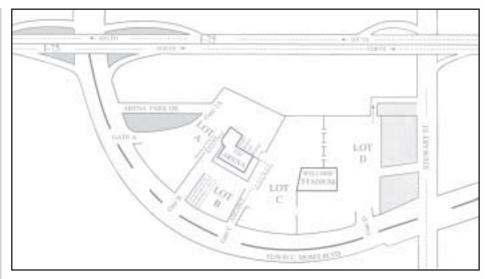
Press row is located courtside, opposite the team benches and scorers' table. Seating is limited and reserved for WORKING MEDIA ONLY. An emergency courtside phone line is briefly available during games. There are phone lines available in the press room. The press row number is (937) 449-2855. An auxiliary press area is in Section 301.

# **Media Parking**

Windshield passes admitting cars into the arena parking lot will be provided upon request and availability. Media parking is reserved at the back of the UD Arena, near the loading dock. Please enter at Gate B and have your pass displayed.

# **NCAA Tournament Credential Policy**

According to NCAA regulations, media wishing to be credentialed for the 2006 NCAA Tournament must meet NCAA guidelines and must attend 90 percent of Flyer home games.



# **Local Media Outlets**

# **NEWSPAPERS**

### **Dayton Daily News**

Brian Kollars, Sports Editor Bucky Albers, UD Beat Writer Tom Archdeacon, Columnist Fourth & Ludlow Streets Dayton, Ohio 45402 (937) 225-2250 sports@coxohio.com

# **Troy Daily News**

Dave Fong, Sports Editor Trov. Ohio 45373 (937) 440-5251 fong@tdnpublishing.com

# **Greene County Dailies**

Henry Conte, Sports Editor 30 South Detroit Box 400 Xenia, Ohio 45385 (937) 878-3993 sports@greenecountydailies.com

### The Times

Shawn Bauman, Sports Editor 3085 Woodman Drive Kettering, Ohio 45420 (937) 294-7000 tcsports@tcnewsnet.com

# **Beavercreek News-Current**

Doug Skinner, Sports Editor 3085 Woodman Drive Kettering, Ohio 45420 (937) 290-7161 dskinner@beavercreeknewscurrent.com

# **Associated Press**

Jim Hannah, Bureau Chief Dayton, Ohio 45402 (937) 225-2269 jhannah@ap.org

### Fiver News

Steve Malone, Sports Editor University of Dayton Dayton, OH 45469-0626 (937) 229-3226 flyernews@udayton.edu

# **RADIO**

### WHIO Radio

Larry Hansgen, Play-By-Play 1212 Wilmington Avenue Dayton, Ohio 45420 (937) 259-2111 Larry.Hansgen@cox.com

# WHIO Radio

Bucky Bockhorn, Analyst 3540 Big Tree Road Bellbrook, Ohio 45305 (937) 848-2823

# WHIO Radio

Tom Michaels, Pregame Show 7213 Taffy Lane Dayton, Ohio 45459 (937) 291-1859 tommymic@aol.com

### 1360 Homer

Lance McCallister, Sports 8044 Montgomery Road Suite 650 Cincinnati, Ohio 45255 (513) 686-8300 lancel1360@fuse.net

# Megasports

Stuart Mason, Sports Director P.O. Box 316 Upper Sandusky, Ohio 43351 (937) 229-3058

### Flyer Radio

Mike Giangreco, Sports Director University of Dayton Dayton, Ohio 45469-0616 (937) 229-3058 flyerradio@udayton.edu

# **TELEVISION**

### WHIO-TV (CBS)

Mike Hartsock, Sports Director Dayton, Ohio 45401 (937) 259-2111 mike.hartsock@cox.com

## WKEF-TV (ABC/FOX)

Ray Crawford, Sports Director Ryan Brant, Sports Dayton, Ohio 45418 (937) 268-6800 rcrawford@sbgnet.com rbrant@sbgnet.com

# WDTN-TV (NBC)

Jack Pohl, Sports Editor Neil Konerman, Sports Dayton, Ohio 45439 (937) 293-5044 jpohl@wdtn.com konerman@wdtn.com

# WHIO-TV Analyst

Mark Adams 2792 West Pekin Road Springboro, Ohio 45066-7616 (937) 259-2111 enthusiadams@earthlink.net

University of Dayton Dayton, Ohio 45469-2202 (937) 229-4550

# INTERNET


# FlyerHoops.net (Rivals)

Matt Schwade 4705 Tuttles View Drive Dublin, Ohio 43016 (614) 446-9686 matt@flyerhoops.net

2005-06 Dayton Basketball 119









# Dayton Basketball: SHOWING OUR PLAYERS THE WORLD







# UD's TOUR OF EUROPE, AUGUST 5-15, 2005

"Life experiences come from many different places. Education is more than just classroom learning, it is about experiencing life first hand."

~ UD Head Coach Jim Jabir



